Literacy

L.I. to spell words using our phonics sounds

S.C. I can spell **EQ** words.

We already know the ee sound. Today we are learning that you can say ee in another way.

ea


Watch the links below

https://www.youtube.com/watch?v=Yc36_l mtiig

<u>https://www.youtube.com/watch?v=Cgwz</u> <u>MNMP9ig</u> Warm Up Game! Say what the ea word is in each picture and try to spell it in your jotter?

Let's have a go!











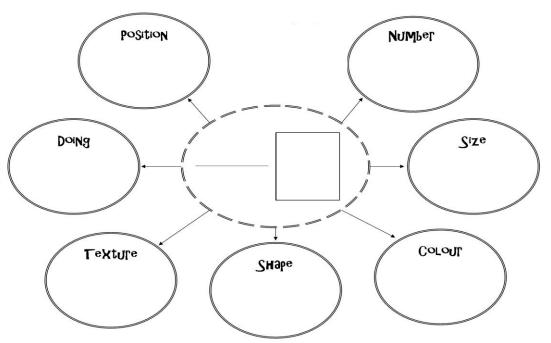
Reading ea words Read each word out loud Draw a picture for each word and colour it in. 1. leaf 2. sea 3. cheaper 4. heater 6. clean 5. dream

Part 2

- L.I. to write a sentence with an ea word
- S.C. I can use the descriptive bubble to make sentences more interesting.

Up Level Read the book about the peach. This sentence is boring. Let's up level it using the

descriptive bubble!



Read the book about the peach. First what are the nouns? (The name of things) Read the book about the peach.

These are the things I can describe.

Read the big book about the giant peach. Now its more interesting!

Up level again!!!

I can up level it again by saying <u>how</u> you can do the <u>verb.</u>

Can you find the verb?

Read the big book about the giant peach.

So I can improve it by describing how to read.

Quietly read the big book about the giant peach.

Your Turn!

Write a sentence for each ea word.

Make sure you use your basic writing targets. <u>Capital letters</u> finger spaces full

full stops

Try to up level your sentences using the descriptive bubble.

- 1. leaf 2. sea
- 3. cheaper 4. heater
- 5. dream 6. clean

Assessment Time

How did you get on? Choose one way.

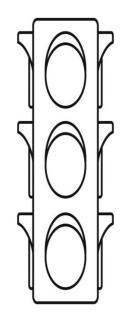
Tell me how you feel it went by leaving a comment on the blog.



Draw one of the self assessment methods below next to your work.


Traffic light

Red – not there yet Orange – getting there Green – got it!



Fist of 5

- 1 I struggled
- 2 I found some difficult
- 3 I think I'm getting it
- 4 I'm doing well
- 5 I have got it!



| ea | | | | | | | | | | | | |
|-------|--------|---|---------|---|--------|---|-------------|---|--------|---|-----|-------|
| v | q | р | L | е | a | s | е | h | L | y | k | |
| r | m | r | s | р | е | a | k | d | е | р | w | |
| g | m | е | α | n | t | е | α | r | α | b | z | |
| w | h | b | r | е | a | t | h | е | k | е | m | |
| ι | С | r | е | a | m | j | v | α | h | α | h | |
| е | v | h | f | С | v | z | L | m | α | t | С | |
| f | h | ι | е | р | b | l | е | α | k | m | L | |
| е | w | е | × | a | s | ą | α | j | × | j | е | |
| a | u | w | α | m | р | n | d | u | f | q | α | |
| r | e | α | s | t | е | е | е | о | ι | u | n | (F-1) |
| t | r | е | α | t | е | a | r | α | g | k | m | X |
| × | b | е | a | k | t | r | t | r | k | f | g | NY: |
| 0 | | | | | | | | | | | - A | H |
| 2 | beak | | bleak | | heater | | leader | - | fear | | W | The |
| · · / | please | | cheaper | | mean | | meat breath | | reathe | | | 100 |

Eream

beak bleak please cheaper speak East leak dream

mean clean cream jear breathe sneak treat

beat

tear

Watch the videos Sing along with the ea words

https://www.youtube.com/watch?v=3PJGq bCeRU4

Note alp <u>https://www.youtube.com/watch?v=zsPPg</u> <u>gEUaak</u>

