# Longthorne Primary School Sports Day Trophy Thief

The pupils of Longthorne Primary School always look forward to Sports Day. They love being out of the classroom and racing each other in their school teams. If their team wins, they are presented with a super Longthorne Primary Sports Day trophy!

The parents are gathering on the hill to watch; the teachers are all looking a little frazzled. The children are raring to go!

But wait! There has been a disaster! Mrs Bertram, the headteacher, has gone to the cupboard where the trophy is kept and it has gone!

As Chief Inspector, it is your job to take down the details of all the suspects who were seen near the trophy cupboard just before the big event, and solve the five clues, to work out who is the Sports Day trophy thief!







Name	Male or Female	Year Group	Team Colour	Type of water bottle	Shoe size
Lydia	F	1	blue	metal	8
Brett	М	2	blue	plastic	8
Suzie	F	1	blue	plastic	4
Tilly	F	3	red	metal	5
Anas	М	1	green	plastic	5
Piotr	М	3	yellow	metal	10
Sadie	F	3	blue	metal	8
Marta	F	3	yellow	plastic	9
Ben	М	3	green	plastic	10
Usman	М	1	blue	metal	4
Lan	F	3	red	plastic	10
Harry	М	2	green	metal	8
Freya	F	3	red	metal	4
Mollie	F	3	blue	metal	9
Shi	М	2	blue	metal	8
Frederick	М	3	green	plastic	10
Ross	М	1	green	plastic	5
Nancy	F	3	red	metal	9
Zachary	М	2	yellow	metal	8
Meeta	F	2	blue	plastic	9



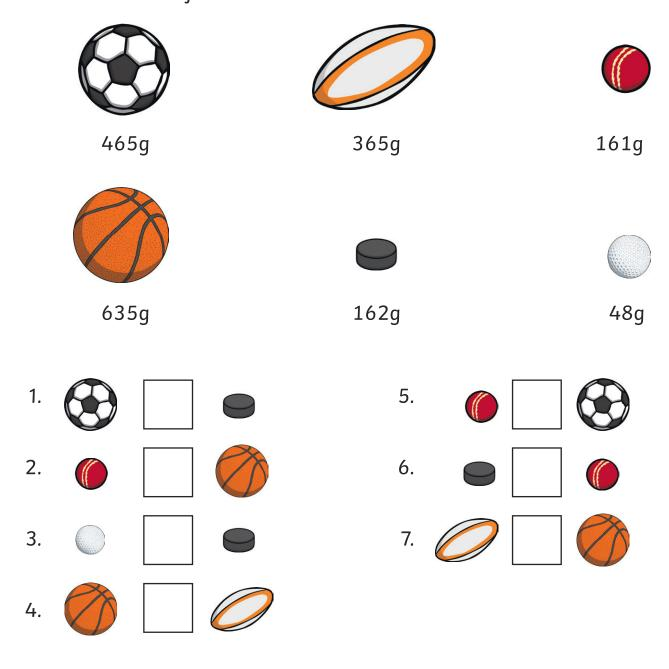


## Clue 1: Which Material?

A water bottle was dropped by the thief near the trophy cupboard.

Here are some different types of sports balls. Their weight is given in grams.

Compare the weight of the different balls, and use < or > I the boxes below, to show which of the balls is heavier. If there are more < signs, then the water bottle was made of metal



## Answer to Clue 1:



# Clue 2: Take It Away

Work out the missing numbers in each calculation. Then, find the numbers in the key below and rearrange them to make a sentence.

31	51	56	32
male	trophy	shoe	was
24	22	38	46
thief	sports	the	female

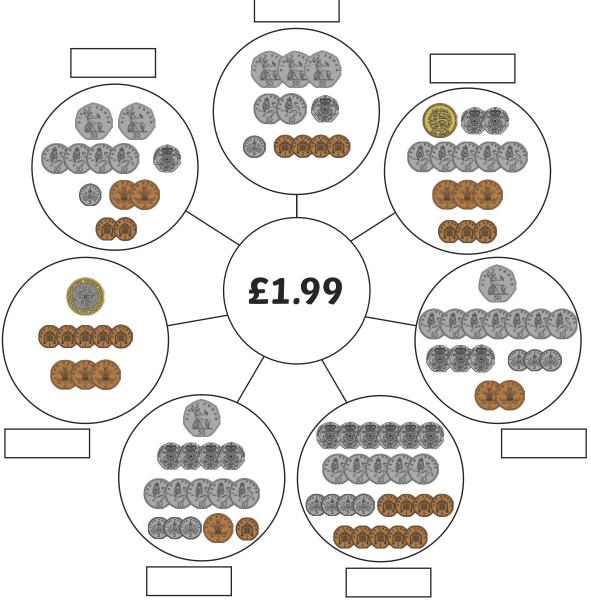
Answer to Clue 2:

## Clue 3: Add the Coins

Find out how many of these groups of coins add up to £1.99.

Then, use the table at the bottom to see which year group the trophy thief

is from.



	Tick	Year
I found two ways to make £1.99		1
I found three ways to make £1.99		2
I found four ways to make £1.99		3

Answer to Clue 3:





# Clue 4: The Right Direction

A footprint was discovered beside the trophy cupboard!

Use the instructions below to solve clue number 4. The instructions will take you to the square which will tell you what size shoes the trophy thief had.

	Size 4			
			Size 5	
		AIN		Size 8
		Size 10		
↑ X				Size 9

- 1. Start at X.
- 2. Move 2 squares forward. Turn right.
- 3. Move 1 square forward. Turn left.
- 4. Move 1 square forward. Turn right.
- 5. Move 1 square forward. Turn left.
- 6. Move 1 square forward. Turn right.

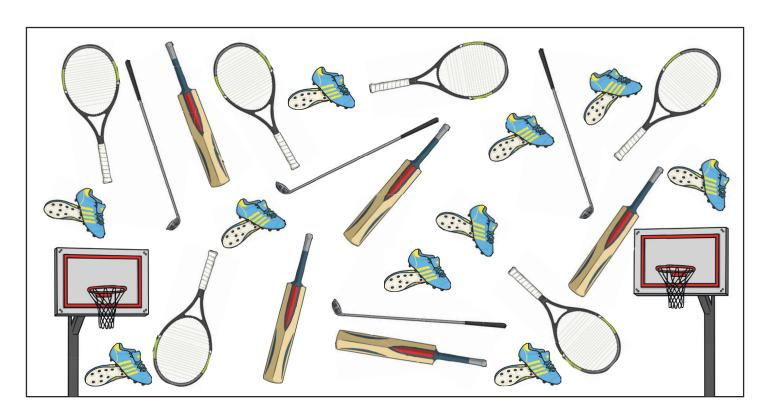
- 7. Move 3 squares forward. Turn right.
- 8. Move 3 squares forward. Turn left.
- 9. Move 1 square forward. Turn right.
- 10. Move 1 square forward.
- 11. You have reached the answer!
- 12. The shoe size of the thief is





## Clue 5: Sort It Out

Count the sports equipment and complete the bar graph. Then, answer the questions on the next page.



10			
8			
6			
4			
2			





#### Clue 5: Sort It Out

Find the answers in the key, then rearrange the words to make a sentence which tells you which team the thief played for.

- 1. Look at the equipment which appears the most. How many are there?
- 2. Look at the equipment which appears the least. How many are there?
- 3. How many tennis rackets and pairs of football boots are there altogether?
- 4. What is the difference between the number of tennis rackets and basketball hoops?
- 5. How many more football shoes are there than basketball nets?
- 6. How many pieces of equipment are there altogether?

16	11	8	2
played	red	thief	the
6	10	15	9
size	team	green	shoe
28	0	4	27
yellow	lost	for	blue

Answer to Clue 5:

## Have you solved the mystery of the trophy thief?

It is \_\_\_\_\_\_!



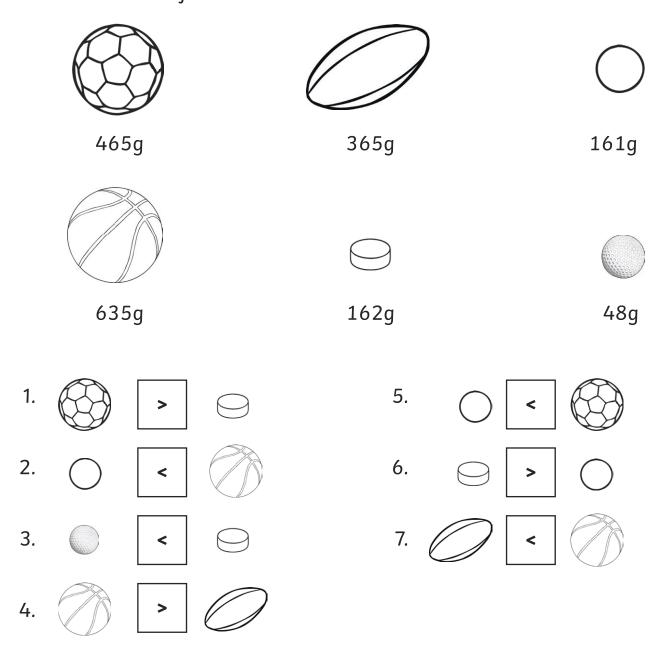


## Clue 1: Which Material? - Answers

A water bottle was dropped by the thief near the trophy cupboard.

Here are some different types of sports balls. Their weight is given in grams.

Compare the weight of the different balls, and use < or > I the boxes below, to show which of the balls is heavier. If there are more < signs, then the water bottle was made of metal



Answer to Clue 1:

There are more < signs. The water bottle was metal.





# Clue 2: Take It Away - Answers

Work out the missing numbers in each calculation. Then, find the numbers in the key below and rearrange them to make a sentence.

31	51	56	32
male	trophy	shoe	was
24	22	38	46
thief	sports	the	female

## Answer to Clue 2:

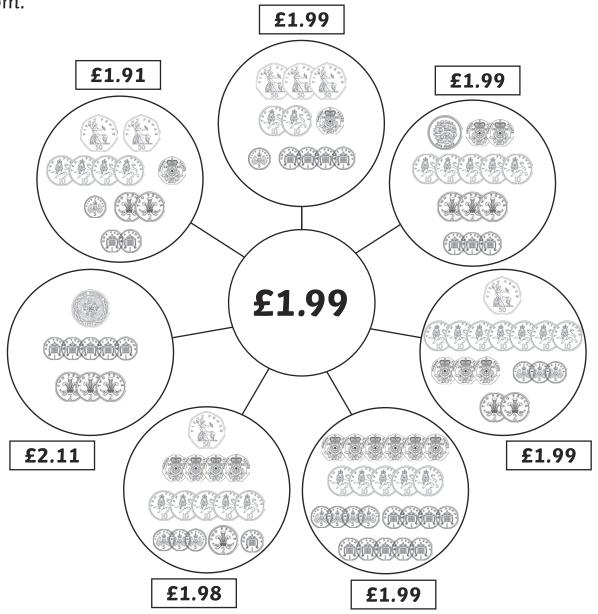
The trophy thief was female.



## Clue 3: Add the Coins - Answers

Find out how many of these groups of coins add up to £1.99.

Then, use the table at the bottom to see which year group the trophy thief is from.



	Tick	Year
I found two ways to make £1.99		1
I found three ways to make £1.99		2
I found four ways to make £1.99	<b>√</b>	3

Answer to Clue 3:

The thief is from year 3.





## Clue 4: The Right Direction - Answers

A footprint was discovered beside the trophy cupboard!

Use the instructions below to solve clue number 4. The instructions will take you to the square which will tell you what size shoes the trophy thief had.

	Size 4	$\longrightarrow$	$\longrightarrow$	$\longrightarrow$	<b>\</b>	
	$\longrightarrow$	<u></u>		Size 5	<b>\</b>	
$\longrightarrow$	<b>↑</b>				<b>\</b>	Size 8
$\uparrow$		Size 10			$\longrightarrow$	$\downarrow$
↑ ×						Size 9

- 1. Start at X.
- 2. Move 2 squares forward. Turn right.
- 3. Move 1 square forward. Turn left.
- Move 1 square forward. Turn right.
- 5. Move 1 square forward. Turn left.
- 6. Move 1 square forward. Turn right.

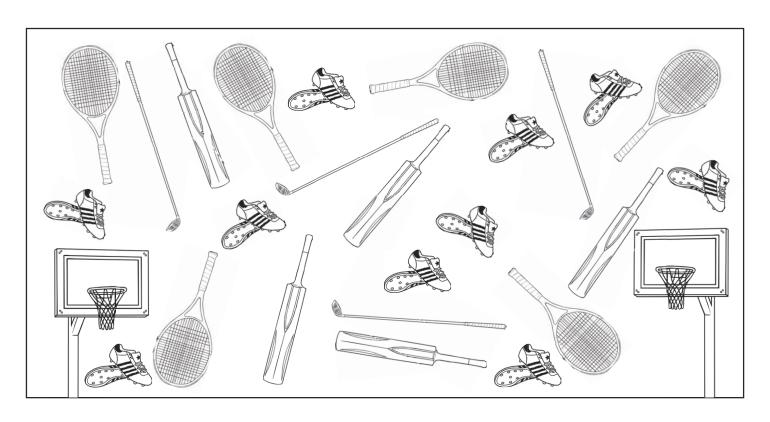
- 7. Move 3 squares forward. Turn right.
- 8. Move 3 squares forward. Turn left.
- 9. Move 1 square forward. Turn right.
- 10. Move 1 square forward.
- 11. You have reached the answer!
- 12. The shoe size of the thief is **Size 9**.





## Clue 5: Sort It Out - Answers

Count the sports equipment and complete the bar graph. Then, answer the questions on the next page.



10			
8			
6			
4			
2			



### Clue 5: Sort It Out - Answers

Find the answers in the key, then rearrange the words to make a sentence which tells you which team the thief played for.

- 1. Look at the equipment which appears the most. How many are there?
- 2. Look at the equipment which appears the least. How many are there?
- 3. How many tennis rackets and pairs of football boots are there altogether?

  16
- 4. What is the difference between the number of tennis rackets and basketball hoops?

4

- 5. How many more football shoes are there than basketball nets?
  8
- 6. How many pieces of equipment are there altogether?

**27** 

16	11	8	2
played	red	thief	the
6	10	15	9
size	team	green	shoe
28	0	4	27
yellow	lost	for	blue

Answer to Clue 5:

The thief played for the blue team.

Have you solved the mystery of the trophy thief?

It is Mollie!



