
Making Bird Feders







What you will need:

bird seeds
peanuts
raisins
lard
cheese
old yoghurt pot
string






1

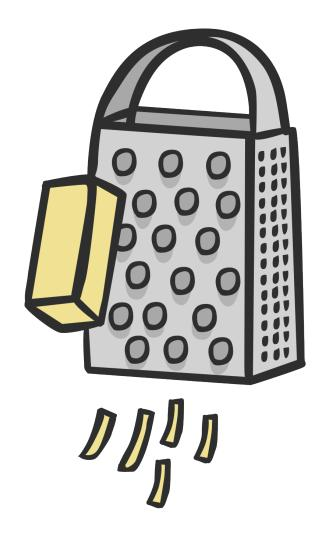
Take an old yoghurt pot and make a hole in the bottom.





Feed a loop of string through the hole and tie a knot inside.






3

Grate up a small block of cheese.





Chop up some of the lard into cubes.






Put the cheese, lard, seeds, peanuts and raisins into a bowl and mix with your hands until it all holds together.





Put the mixture into the yoghurt pot and then cool in the fridge.





Hang the feed from a branch and watch the birds eat!

