

Respectful

Inclusive

Safe

Kind

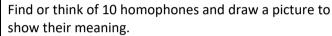
RAEHEAD

P6 Home Learning Grid

Here are some suggested activities for you to try at home. These will be updated on the website every fortnight. https://blogs.glowscotland.org.uk/st/braeheadprimaryschool/

Literacy – Spelling

Homophones: a homophone is a word that sounds the same as another word but has a different meaning. It may also have a different spelling e.g. meet, meat, know, no.



You could also practice spelling your words using the activities in the spelling grid.

Literacy – Writing

We are living through history right now. Write a diary entry that shows a snippet of what life is like during lockdown in

Scotland. This can be about your time during lockdown or you could write from the perspective of someone else e.g. a key worker, a vulnerable member of society.

Literacy – Reading

Keep aiming to read everyday and keep track of your reading in a diary or iournal.



Write a review of a book you have read. If you haven't finished a book yet you could write a review of another text you have engaged with such as a comic, magazine or film.

Numeracy and Maths

Use the "Number of the Day" sheet to keep up your mental agility.



Numeracy and Maths

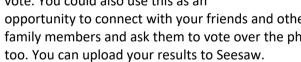
https://www.topmarks.co.uk

Fraction Matcher: levels 1 - 5. Levels 3, 4 and 5 include improper fractions. If you need to revise these, this video will help: https://youtu.be/dsGlwMp2J6c

Fraction Fiddle

Numeracy and Maths

Create a survey for a subject of your choice. Collect data for your survey by asking the people in your household to vote. You could also use this as an opportunity to connect with your friends and other family members and ask them to vote over the phone



HWB

A balanced meal should include a source of protein, carbohydrate, fat and vegetables/fruit. Find some examples of the foods in each food group. You can show these in any way that you choose. For example, you could make a PowerPoint or poster; sort some food items in your house into groups and take a picture (just remember to put everything back); or simply write a list for each food group.

Can you use some of these foods to plan or make a balanced meal?

Creativity

Create a junk model of a famous Scottish landmark.



Outdoor / Active

Create a home workout plan focussing on different aspects of fitness such as strength, speed, balance and flexibility. You can incorporate skills and exercises you have learned from a range of sports.



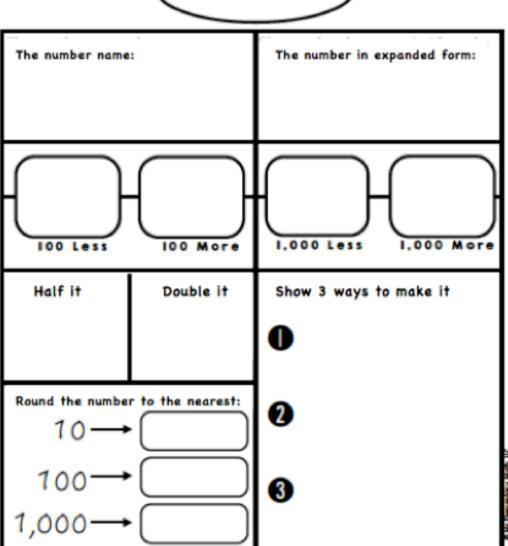




Number of the Day

Roll a dice 4 times to make a 4-digit number





SPELLING MENU

SPELLING MENU

1. ABC Order 2. Word Parts 3. Other Handed 4. Vowel Spotlight Write all of Write your words. Then use Write each word 5 times Write your words using your spelling a coloured pencil to divide switching the hand you write one colour for the vowels words in the words into syllables. It with each time. Say the and another colour for the alphabetical word as you spell it. e.g. jumping consonants. (ABC) order. caterpillar (vowels: a, e, l, o, u) 5. Use Technology Pyramid Words 7. "Ransom" Words 8. Rainbow Words "Write" your words by Write your spelling words Type out your spelling cutting letters out of a with coloured pencils. words on the computer. S D newspaper or magazine and Try to use at least 4 s p e Make each letter a different fonts. spet gluing the letters on a piece different colour. of paper to spell your words. spell spetti spellin spelling (or make them boat shaped, star, smiley face, etc.) 11. Prefixes and Suffixes 12. Word Search 9. Scrambled Words 10. SILLy Sentences Write your words. Then Write 3 or more sentences Underline the prefixes and Create your own word write them again with the that use all your spelling suffixes in the words you are search with your letters mixed up. Can you spellings. Show the words. learning. Make sure you unscramble them again know what they mean. answers to your puzzle in the next day? e.g. important a different colour. e.g. watch - cwhta happiness 13. Flashcards 15. Words without Vowels 14. Picture & a Story 16. Train Words Make and Draw a picture defining Write all of your words Write the entire list practice each word. Write a replacing vowels with a line. end-to-end as one long Filippin cavals sentence about your picture Go back and see if you can word. Write each new flashcards using the word. word in a different colour. fill in the vowels. Put the word on one side e.g. q--st--n = question e.g. trainbackstop and definition (meaning) on the other. 18. Bubble Letters 19. Words Within Words 20. Picture words 17. Write a Story, Poem or Song with Words Write your Write each spelling word Draw a picture and hide **ABBBB3** your spelling words in the Write a story using all your spelling and then write at least 2 金額4回報告 spelling words. Underline words out words made from that word. picture. CO0090 the words you used. in bubble 2879V e.g. catch - cat, hat writing.

21. Question/Answers

questions with half of your spelling words.



Then use the other half to answer the questions. Underline the words you used.

22. Riddles

Write a riddle for each of your words. Don't forget to answer them.

grey. I have a trunk and big ears. Answer: elephant.

e.g. Lam



23. Crossword Puzzle

Make a crossword puzzle with your spelling . Show the answers to your puzzle.



24. Rhyming Words

Write your spelling words out with a rhyming word next to them. Remember that words do not need to have the same spelling pattern to rhyme. e.g. men and again

25. Homophones

Can you find any homophones which go with your spelling words? What do they mean? e.g. wear and where, to, too and two their, there and they're

26. Writing Race

Set a timer for 2 minutes. See how many times you can write each word perfectly during that time.



27. Code Words

Come up with a code for each letter of the alphabet and then write each word in code.

e.g. a = g b = + c =+

28 Word Classes

Sort your spelling words into word classes - nouns verbs, adjectives etc. Be careful - some words can be used in more than one category e.g. swimming.

29. Synonyms



Find at least 2 synonyms for each of your spelling words.

30. Antonyms

Find an antonym (opposite) for each of your spelling words.



31. Joker

Write jokes containing each of your spelling words.



32. Backwards Words

Write your spelling words forwards and then backwards. Remember to write neath!

BACKWARDS

33. X Words

Write 2 words with one letter in common so that they cross over each other.

> e.g. b r

cheese

ď

34. Acrostic Poem

Write an acrostic poem for your spelling words. See if you can stick to a theme when writing. e.g. sun

Sun shines brightly Up in the sky Nice and warm on my face

35. Scrabble

In a game of Scrabble, each letter is worth a certain number of points. Write your words and then add the total of the letters. Which of your spelling words has the highest total value?

