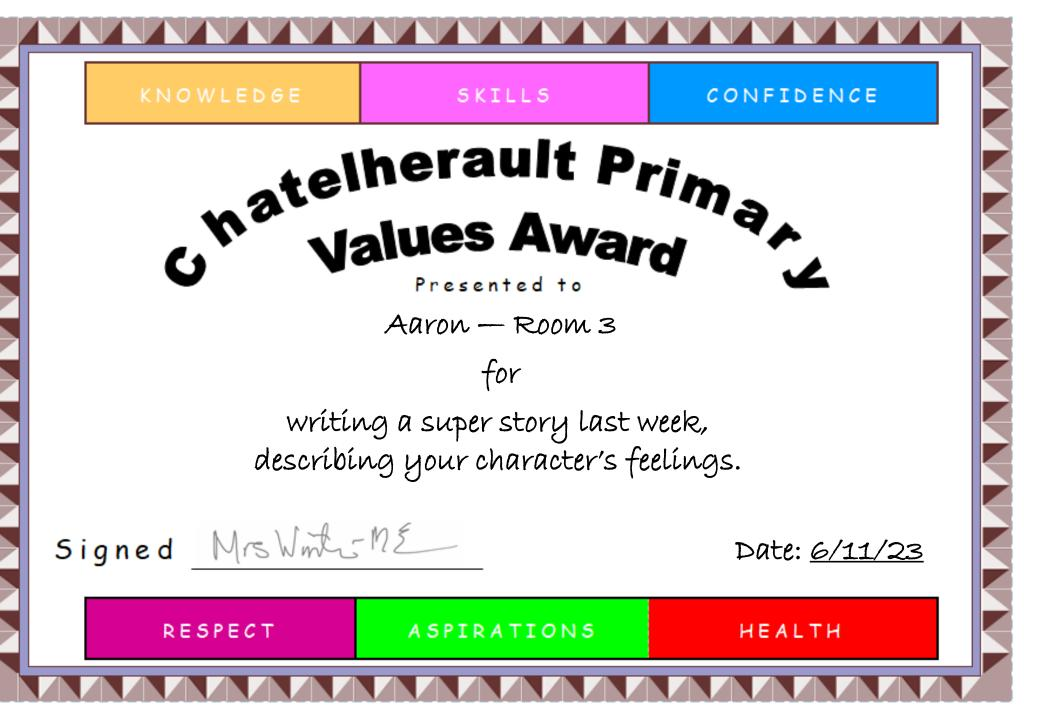
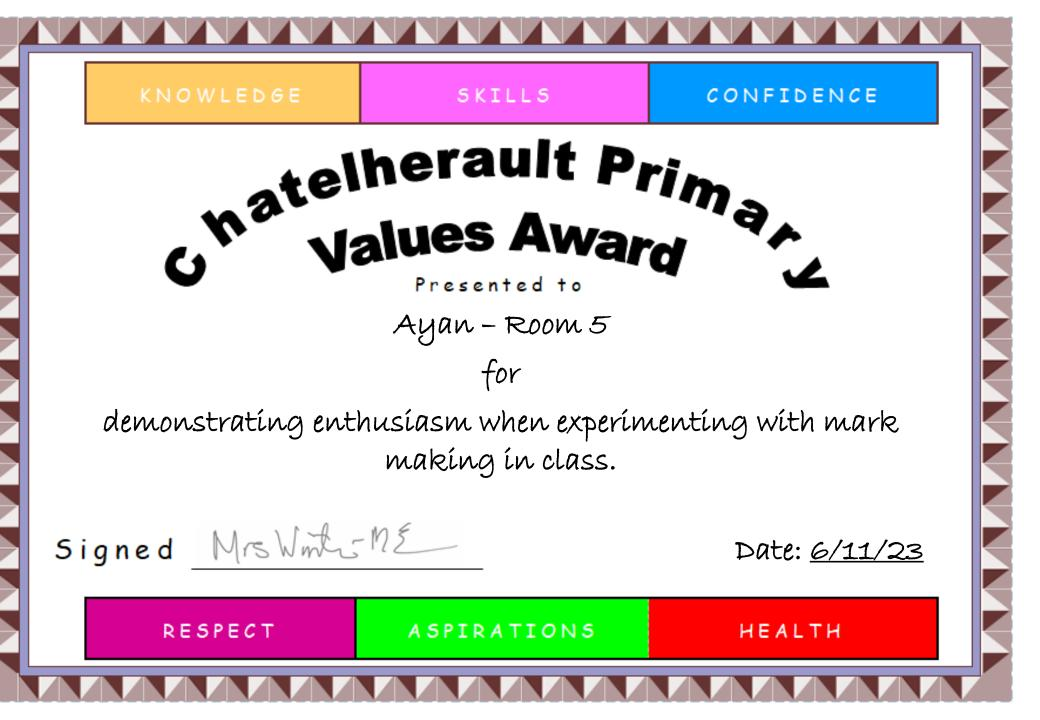


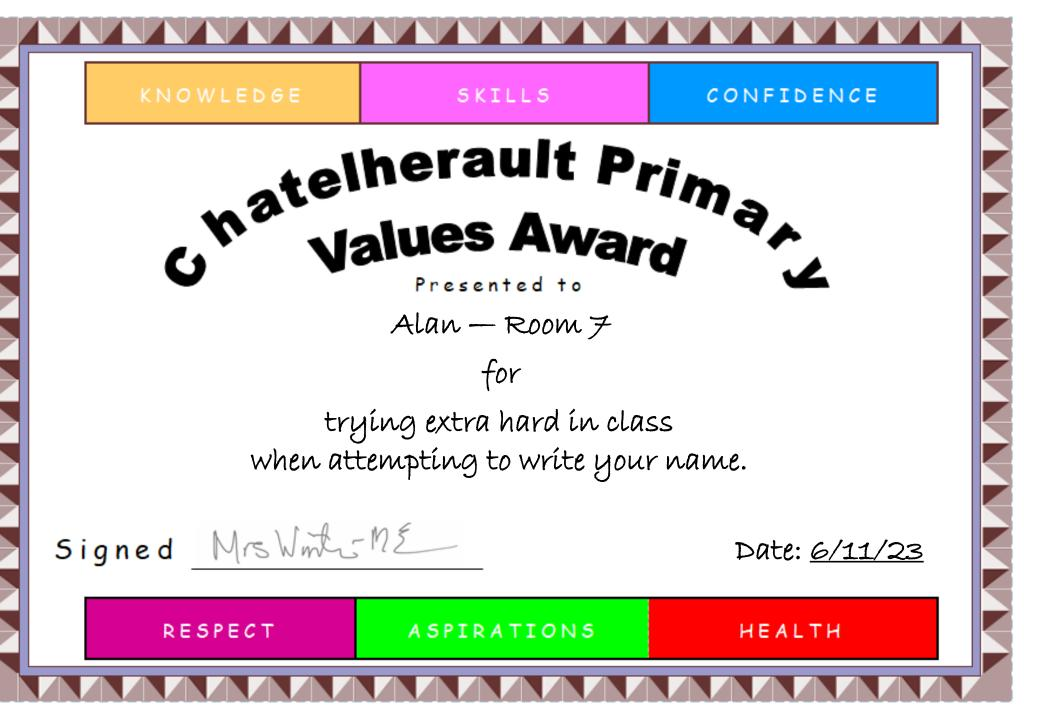


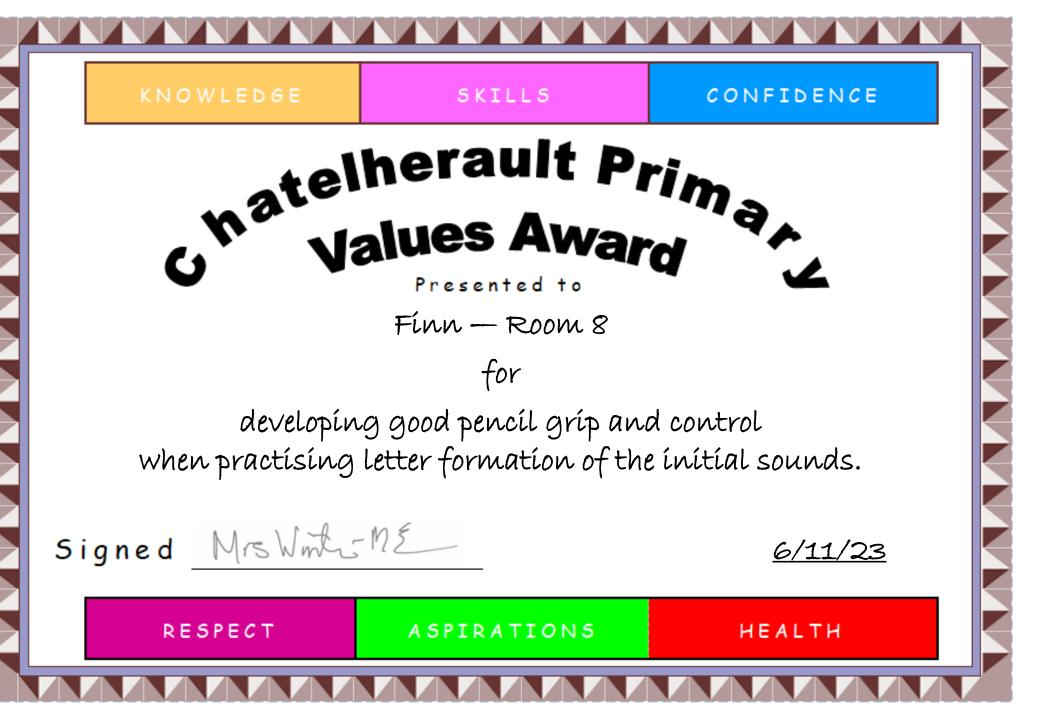
LI: To write about Hallower. Halloween I dressed We went




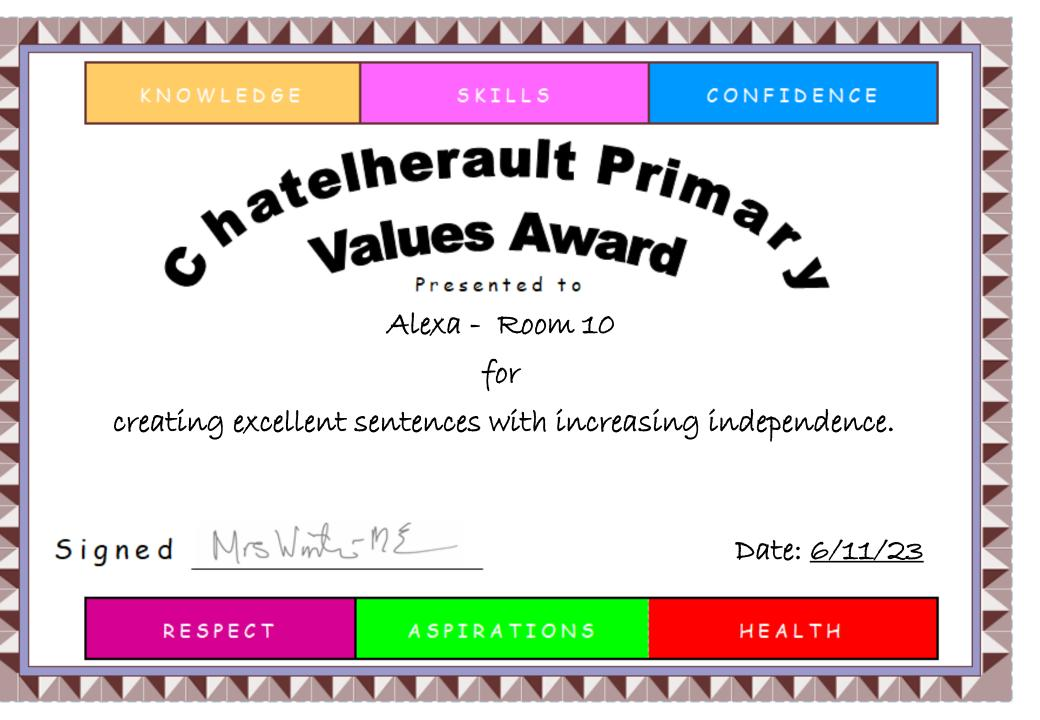


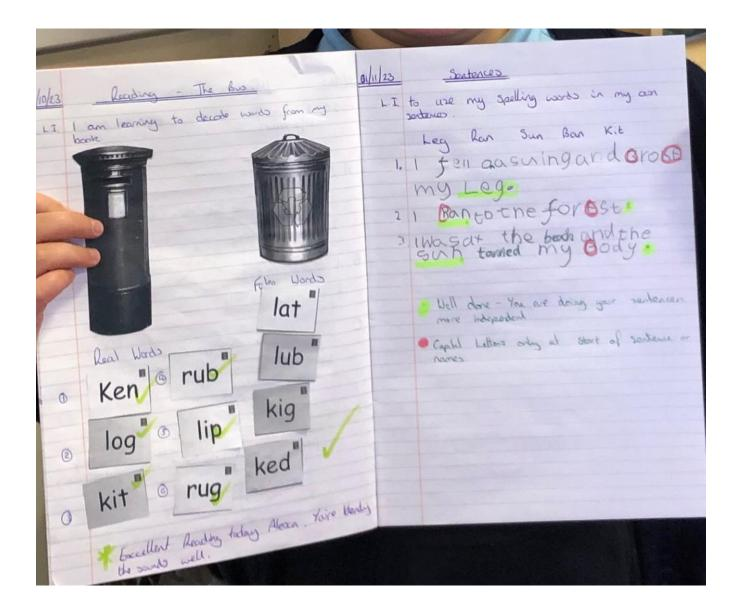


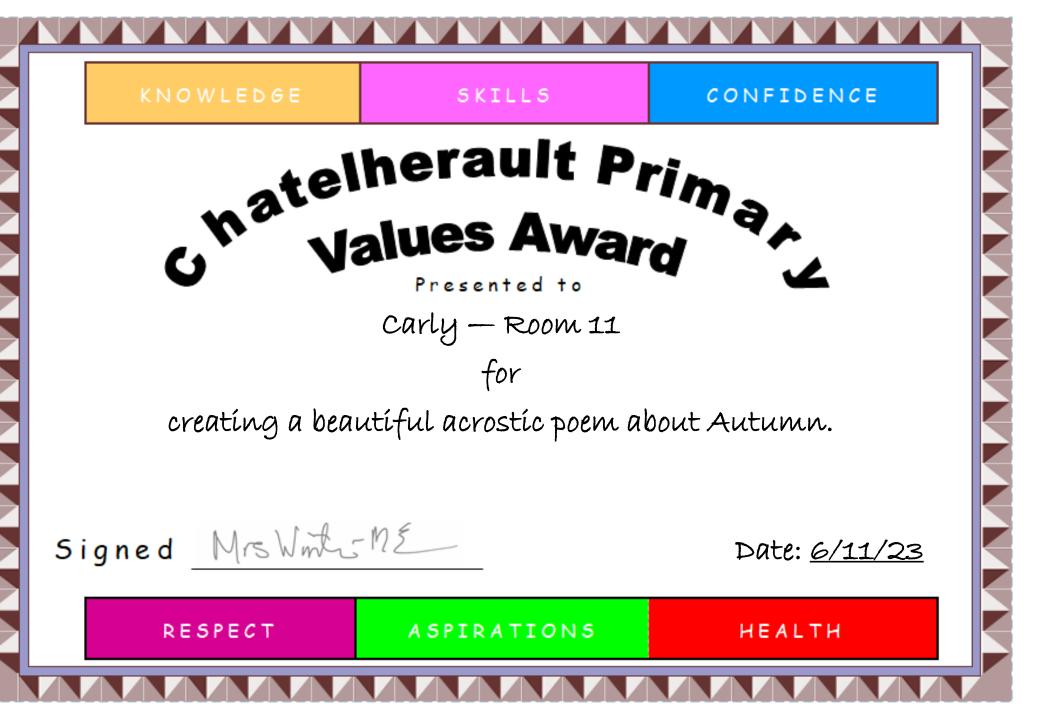






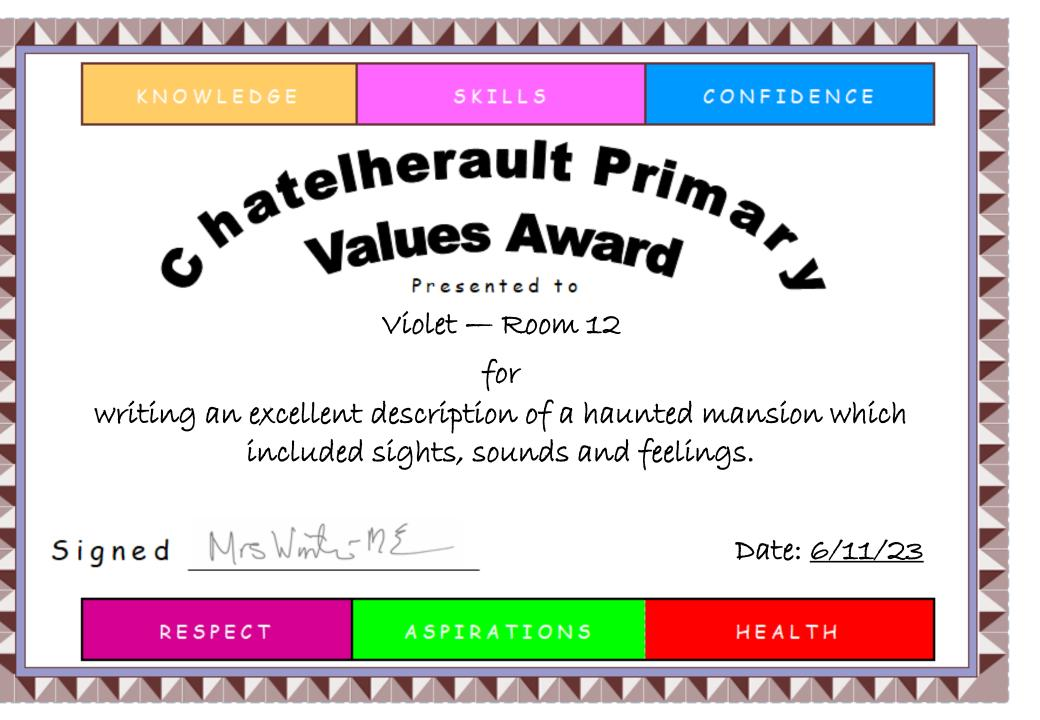




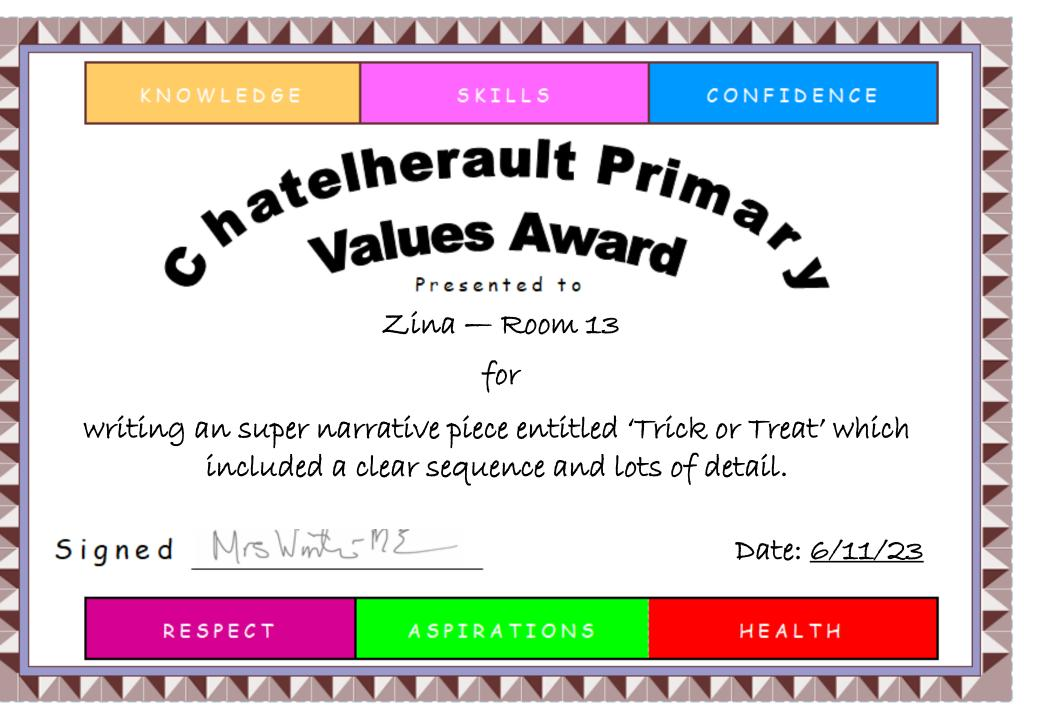


**Carly's Autumn** Autumn Umbrellas to stop the rain Too great Under the leaves to stay dry Mummy loves me Never too cosy

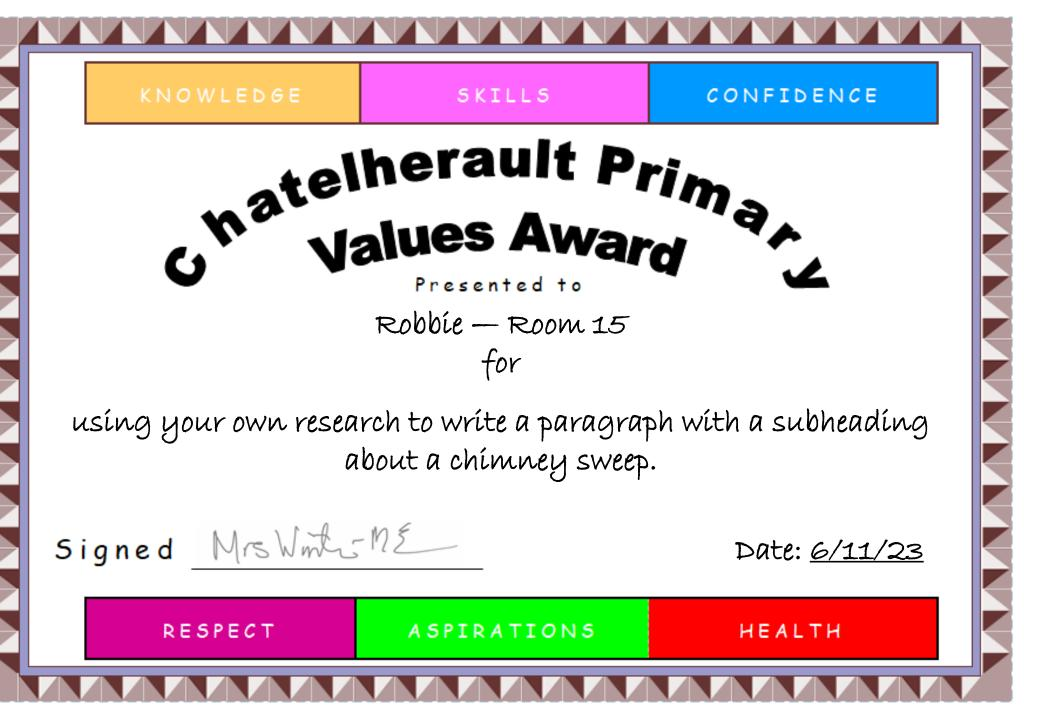
**By Carly DePares** 



Haunted Mansion 125.10.23 LI-Writing a harrative Story, Ih the deep dark woods there was a Mansion it wosent just an ordenery has mansion it was a haunted mansion. I coud see bats and owis and I could hear Soot steps kreeking birds hooting and I coudsmeildinger. I went inside the Haunted mansion there Was cobwebs evry were there was also a cossih.



1111-23 Trick or Freat L.I. Write a story with a spooly setting It was a dark soggy evening and the children were getting ready in their hallowen, osturmes. Once they he were ready for trick or treating the walked to the street, called post lar When they came back they went to bed, me read The next day they did their morning outine then they ate their sweets but the sweets were poisoned. Once they ate their sweets they died. they galled the ambulance, Then I men were buried, at burned the sad watched the news the news was about e it pit day then it key cading. The End Ha Happy Fallowell VELGHBOUR



P5 Information				
ame: Date:		200		
ïtle:			-	
P5 Core targets	S	P	т	
Spell all common and tricky words correctly	133	1	- *	
pell less commonly used and technical words with greater accuracy	20			
Jse capital letters and full stops when writing sentences				
Accurately use a wide range of punctuation		12	101	
Join sentences using a wide variety of conjunctions/ connectives	1		310	
Accurately use paragraphs to separate events/ideas/facts	14	132	2.9	
Vary the sentence lengths and sentence beginnings	13		22	
Use more complex sentence structures			The second	
Present all work legibly in joined script	1.5	3 500		
Features included to make it attractive (headings, diagrams, charts)		1		1314
Information Writing Features	T	each	ner	20
Understand the purpose and the Audience (who and why they are				1000
A title to interest/inform the reader		24	The second	
An introductory paragraph	3		and the second	
Use notes to organise information		1972		-
Subheadings used to organise information	-	21	3.2	1200
Tinformation written in paragraphs	-		and the second	-
Topic specific language used	1	all	10 4 - La -	1
A concluding paragraph bringing the main information together Sources of information acknowledged				1
<ul> <li>Using a subheading.</li> <li>Writing information in a paragraph.</li> <li>Continue to use subhead and mite information in next time to.</li> </ul>	in	gs ar	agr	ap

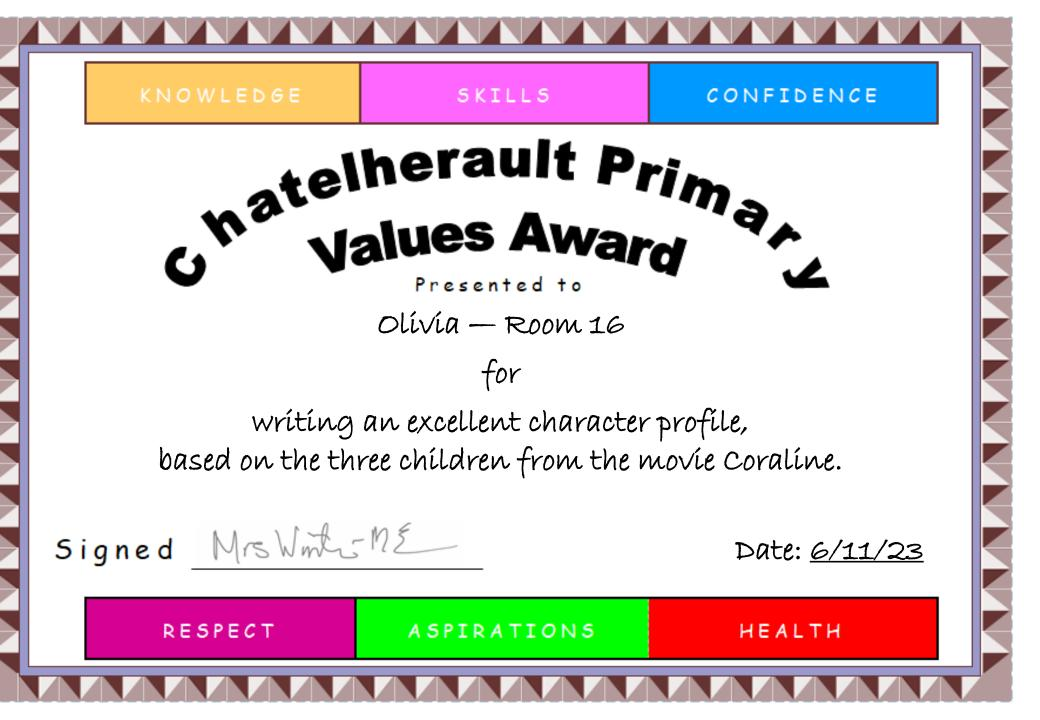
#### 25.10.23 Robbie Argue

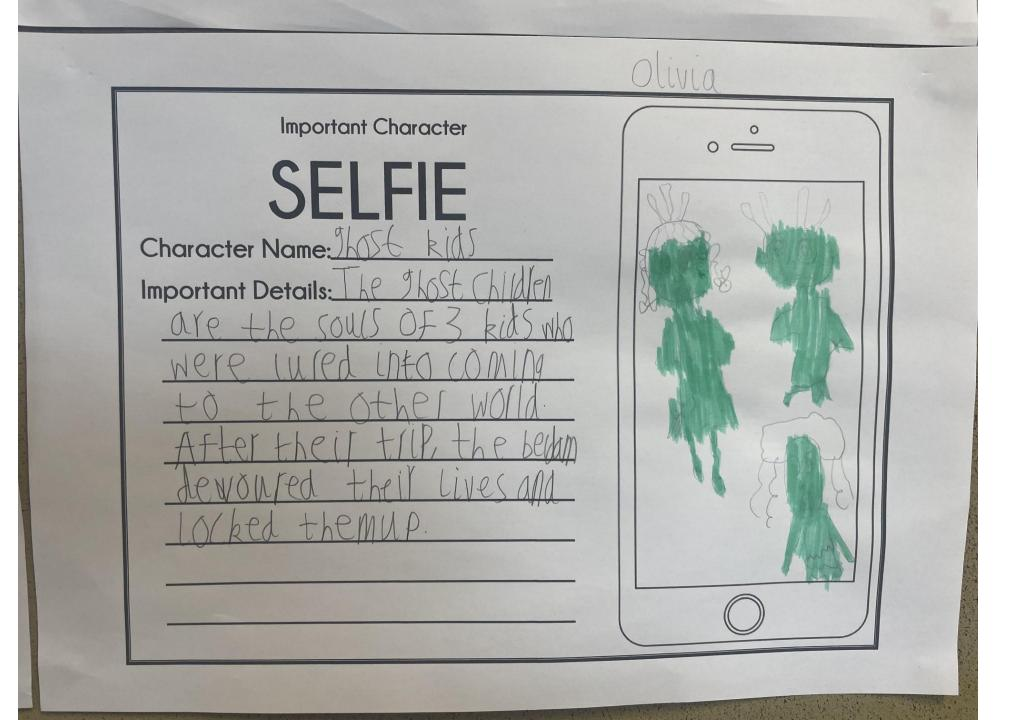
Victorian Jobs for Children

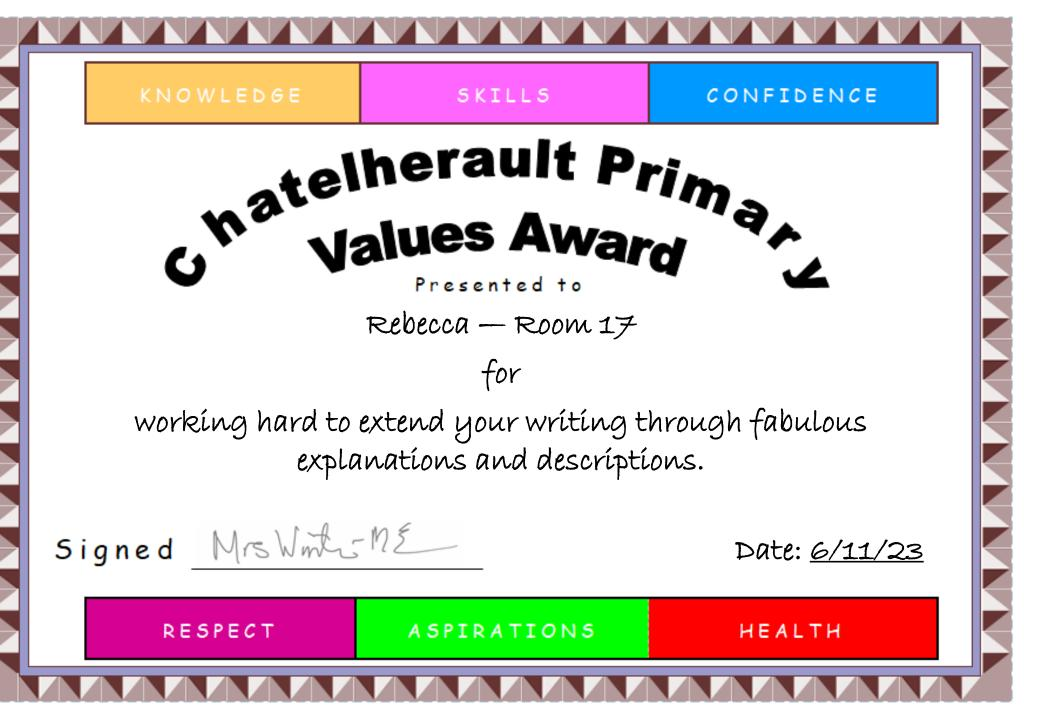
#### Chimney Sweeps

In Victorian times young boys would be chosen to clean chamerys. The children were told to climb up narrow and dirty chimneys to clean them. When they and stuck up the chimney it was quite hard to move and it would hart their banes and they would suffocate because of the soat. When they went as the chimneys they would get cut knees and elbows and if they wanted to stap they because the part of the soat when they went as the chimneys in the chimneys caused eye infection and breathing problems. They expresses are associated age 5 and work to 10 or 11. After 1892 it was against the law to use chimneys are chimneys as the chimneys and the theory are the chimneys and the soat chimneys are chimneys to be an expresses.

You did really well today Robbie @







# 26.1023 rain forest layers

L.I. to write a satisfactory Cohelusion Introductor httoducon:

healthy old astimerable it still atows Beally unique and uniqi lisel bothe the wath thopical many temperate rain societs and cool temptativalisatests has 4 layers. even though each ldyer is dissignt they all help each other thive and grow!

### Fotest sloot:

The sitst layer is the sorest sloot, of Date and dame plice of land were sufit and serds stom uppet layers sallis the animals that live there don't cat the sutit of seeds the sood will decay. environnaubecause of it's dath and wet thirt met perfect it makes the persict eco system bot Lizatds but, also mammings live deats and latge cats the decaying plantlise that has sell stom the trees to ite the ground to be new plant. bartenia to baketeria. as much as this Date and dim patt of the eco system miserable can seem cold and misstebley some important times, it's still, a importent step sot plants to grow! in addion only 2% 05 Sublight makes it to this layer!

## Uhdet story:

The most, color sall layer os them all, the Under story is like a worlderlood so oftabys and magical plant lise The rain solest eco system's is almost as colours Wohderbuse plants with adhormal colors grow here such as the orchidl. There are manny small caves which perversal line persect home fora Samily osbats. this the largest layer and a sail bit osit has abor os bygsmate then any other layer). This Lively and bright layer is also a big part of the eco system.

# Canopy Callepy:

The cake by is the thrid layer is silled to the fim with all and plants with 60-9090 of the in the rain sorest. all the and because as it's dath and wet enviorment it makes the persist eco system bot bug lise, reptiles such as snakes and beside light besid each other, this layer is have lise, reptiles such as snakes and habitat innablet twith could birds to slow which sloths wich the trees previed home to, this lively layer is one layer away stom the top but still as in Theofteht

# Emergaht'

Last but hot least is the in tall emergant. where trees can be a tall as shy skapets, whimals must

