

# At home materials Learner Pack Year 2 Weeks 6-8

### Pack 1: Addition key facts

Session A) Addition and subtraction

Session B) Using key facts within ten

Session C) Using key facts within twenty

Session D) Modelling problems

### Pack 2: Multiplication and division

Session A) Describing equal groups

Session B) Multiplication situations

Session C) Arrays

Session D) Times greater

### Pack 3: Numbers

Session A) Counting and grouping

Session B) Value of place

Session C) Regrouping

Session D) Build and adjust





# Step-by-step

### **Timing**

Each session is 30 minutes 20 minute Talk Task and 10 minute independent activity

### Session guidance

Get **them** talking and grow their language.


Get **them** to use equipment, manipulatives, models and images to show and explain.

Challenge **them** to think mathematically. Use the Prompts for Thinking listed below to help them to build up habits in the way they think about mathematical situations.




### Reason it

Explain how you know. Focus on reasons rather than answers. What could you say, do, draw or write to help someone else understand?



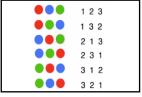
### **Generate examples and non-examples**

What are the important features? What features are not important (e.g. colour)?



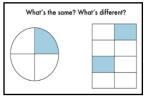
### True or false?

If true, give examples to support your answer. If false, give a counter example.



### Find all possibilities

Have you found all the possible answers? How do you know? Did you work systematically?



### What's the same? What's different?

Compare and contrast and look for connections. How many different answers can you give?



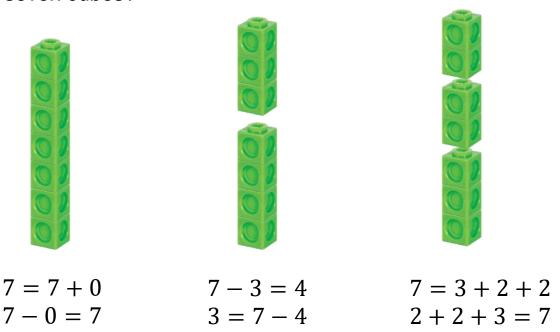
### Always, sometimes or never true?

Give examples to show if the statement is always, sometimes or never true. How do you know?

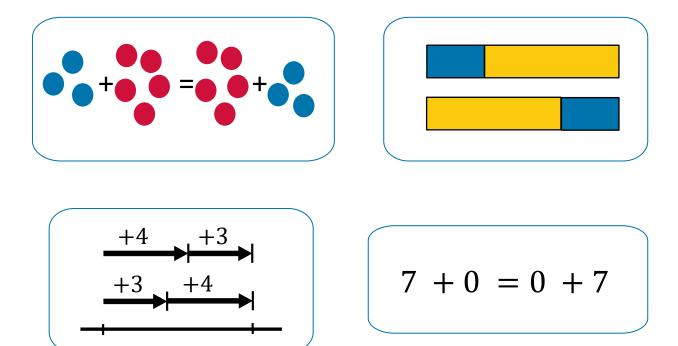
# Pack 1 Session A

# Talk Task: Addition and subtraction

How many addition and subtraction calculations can you show with seven cubes?



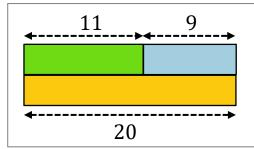
Explain how each model shows that addition is commutative



### Pack 1 Session A

# **Activity:** Addition and subtraction

1) Complete the calculations that each model can represent



$$9 + 11 = 20 - = 11$$

$$3 + 4 + 3 = 10 - 3 - = 3$$

$$3 + \boxed{+4 = 10 \quad 10 - 4 - 3 = \boxed{}}$$


$$10 - 4 - 3 =$$

$$12 + 8 = 20$$

$$12 + 8 = 20$$
  $20 - 8 =$ 

$$8 + \boxed{\phantom{0}} = 20 \qquad \boxed{\phantom{0}} - 12 = 8$$

2) Can you move the numbers around to any position? Circle the calculations that are true.



$$3 + 4 = 7$$

$$4 + 3 = 7$$

$$7 + 3 = 4$$

$$3 + 7 = 4$$

$$4 + 7 = 3$$

$$7 + 4 = 3$$

$$3 - 4 = 7$$

$$4 - 3 = 7$$

$$7 - 3 = 4$$

$$3 - 7 = 4$$

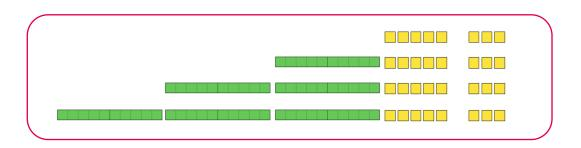
$$4 - 7 = 3$$

$$7 - 4 = 3$$

# Pack 1 Session B

Talk Task: Key facts to 10

+	0	1	2	3	4	5	6	7	8	9
0	0+0	0 + 1	0 + 2	0+3	0 + 4	0 + 5	0+6	0 + 7	0 + 8	0+9
1	1+0	1+1	1 + 2	1+3	1 + 4	1 + 5	1+6	1 + 7	1+8	1+9
2	2 + 0	2 + 1	2 + 2	2 + 3	2 + 4	2 + 5	2 + 6	2 + 7	2 + 8	
3	3 + 0	3 + 1	3 + 2	3+3	3 + 4	3 + 5	3 + 6	3 + 7		
4	4+0	4 + 1	4 + 2	4+3	4 + 4	4 + 5	4+6			
5	5+0	5 + 1	5 + 2	5+3	5 + 4	5 + 5				
6	6+0	6+1	6 + 2	6+3	6 + 4					
7	7+0	7 + 1	7 + 2	7 + 3						
8	8 + 0	8 + 1	8 + 2		-					
9	9+0	9 + 1		-						



8 ones subtract 5 ones is 3 ones

8 tens subtract 5 tens is 3 tens

8 hundreds subtract 5 hundreds is 3 hundreds

# Pack 1 Session B

# **Activity:** Key facts to 10

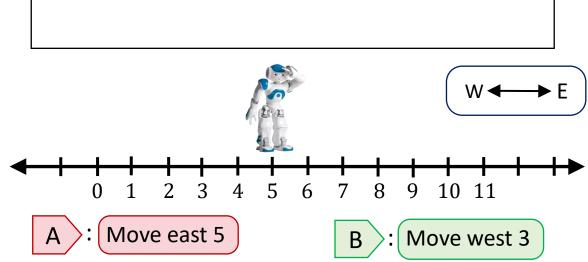
1) Complete the calculation to show how a key fact can be used:

$$4 + 5 = \boxed{ }$$
 $+ 5 = 19$ 
 $29 - 5 = \boxed{ }$ 
 $- 4 = 75$ 

$$\begin{vmatrix} +4 = 9 \\ +40 = 90 \end{vmatrix}$$
  
 $\begin{vmatrix} 90 - 40 = \\ 90 - 40 \end{vmatrix}$   
 $\begin{vmatrix} 40 - 40 = \\ 40 \end{vmatrix}$ 

Write calculations that 6 + 2 = 8 can be used to work out. 2)





- 3) This robot has two different instructions. Use A and B to move the robot from position 5 to each of these numbers. Write a calculation to describe the movement. An example is given:
  - 5 + 5 = 10
  - 6

Pack 1 Session C

Talk Task: Key facts to 20

+	0	1	2	3	4	5	6	7	8	9
0	0+0	0 + 1	0 + 2	0+3	0 + 4	0 + 5	0+6	0 + 7	0 + 8	0+9
1	1+0	1 + 1	1+2	1+3	1 + 4	1+5	1+6	1 + 7	1+8	1+9
2	2+0	2 + 1	2 + 2	2 + 3	2 + 4	2 + 5	2 + 6	2 + 7	2+8	2 + 9
3	3+0	3 + 1	3 + 2	3+3	3 + 4	3 + 5	3+6	3 + 7	3+8	3 + 9
4	4+0	4 + 1	4 + 2	4+3	4 + 4	4 + 5	4+6	4 + 7	4+8	4 + 9
5	5+0	5 + 1	5 + 2	5 + 3	5 + 4	5 + 5	5 + 6	5 + 7	5+8	5 + 9
6	6+0	6 + 1	6 + 2	6+3	6 + 4	6+5	6+6	6 + 7	6+8	6+9
7	7+0	7 + 1	7 + 2	7 + 3	7 + 4	7 + 5	7 + 6	7 + 7	7 + 8	7 + 9
8	8 + 0	8 + 1	8 + 2	8+3	8 + 4	8 + 5	8+6	8 + 7	8 + 8	8 + 9
9	9+0	9 + 1	9 + 2	9+3	9 + 4	9 + 5	9+6	9 + 7	9+8	9 + 9



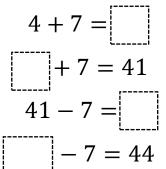
Seven ones subtract three ones is four ones

Seven tens subtract four tens is three tens

### Pack 1 Session C

Activity: Key facts to 20

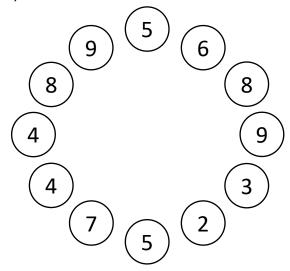
1) Complete the calculation to show how a key fact can be used:



9+	=	14
		4.4

2) Write calculations that 8 + 7 = 15 can be used to work out.

3) Sum three numbers.



Write different calculations you did:

Which is the largest?

Which is the smallest?

Write the odd numbers you can make:

Write the even numbers you can make:

What else can you say about the numbers you can get?

### Pack 1 Session D

# Talk Task: Modelling problems

John has three marbles. His brother gives him four more.

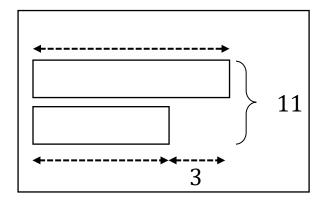
How many does John have?

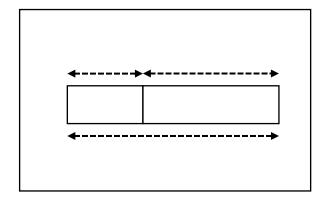
John has three marbles more than his brother. His brother has 11 marbles. How many does John have?

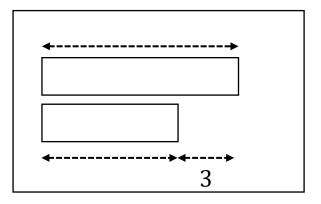
John has three marbles more than his brother. Altogether they have 11 marbles.

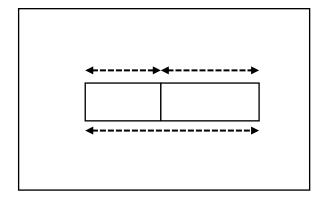
How many does John have?

John has three marbles His brother has 8 marbles. How many do they have altogether?









John has three marbles. Altogether John and his brother have 11 marbles. How many does John's brother have? John has three marbles fewer than his brother. His brother has 11 marbles. How many do they have altogether?

### Pack 1 Session D

# **Activity:** Regrouping

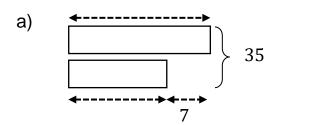
1) Draw and label a bar model to represent each problem. Give an answer to each question.

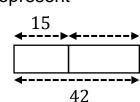
Alicia has £6 more than Bobby. If Bobby had £10, how much do they have altogether?

Alicia has £6 more than Bobby. If Alicia had £10, how much do they have altogether?

Alicia has £6 more than Bobby. If they had £10 altogether, how much money does each person have?

- 2) Label the models to represent each problem and draw a model for the last question
- a) Chloe is seven years younger than her sister. When she is 15, how old is her sister?
- -7 years
  -7 -7
- b) When her sister is 63, how old will she be?
- c) How old will they both be when they have a combined age of 21?
- 3) Write a problem that each bar model could represent






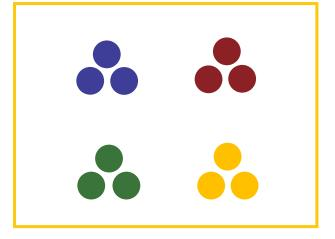
b)

# Pack 2 Session A

# Talk Task: Describing equal groups








$$3 \times 4 = 12$$

$$12 \div 3 = 4$$

$$4 \times 3 = 12$$

$$12 \div 4 = 3$$





$$2 \times 5 = 10$$

$$10 \div 2 = 5$$


$$5 \times 2 = 10$$

$$10 \div 5 = 2$$

### Pack 2 Session A

# Activity: Describing equal groups

1) Write four calculations to describe the counters



X	, ,	=	
×	,	=	
÷		=	
÷	,	=	

2) Draw two different sets of counters to show the calculations

1		

$$3 \times 7 = 21$$

$$7 \times 3 = 21$$

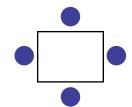
$$21 \div 7 = 3$$

$$21 \div 3 = 7$$

3) Table arrangements

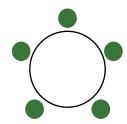
a) Between 30 and 40 people are sat at tables of 4. All the tables are full.

How many tables could there be?



b) Between 40 and 60 people are sat at tables of 5. All the tables are full

How many tables could there be?




c) I need to seat 46 people. What are my options with the tables shown above?

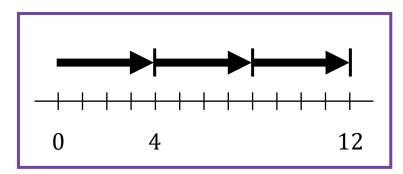
### Pack 2 Session B

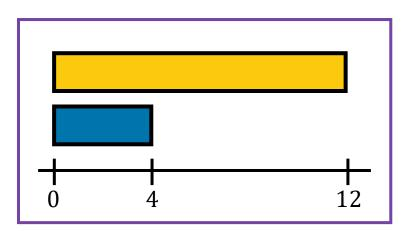
# Talk Task: Multiplication situations

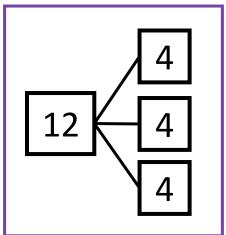
COh, I seel Community Comm

Explain which model can represent each problem (there is more than one answer!)









I have three lengths of rope. Each one is 4 metres long. How much rope do I have?

I have £4 and my brother has three times as much. How much money does my brother have?

I have 12 kg of sugar and divide it into 3 equal bags. How much sugar is in each bag?

I exercise for 12 minutes and spend 4 minutes on each activity. How many activities do I complete?

### Pack 2 Session B

**Activity:** Multiplication situations

Complete the images, models and calculations and answer the question.

Problem:
The total mass is 24 kilograms.
Each weight is 4 kilograms in mass.
How many weights are there?

Calculations:
24 ÷ 4 = \_\_


4 × \_\_ = 24

Problem: 18 litres is poured into 3 buckets so that there are equal amounts in each. How much liquid is in each bucket?	Model:
Calculations:	Answer:

# Pack 2 Session C

# Talk Task: Describing arrays






$$2 \times 5 = 10$$

$$10 \div 2 = 5$$

$$5 \times 2 = 10$$

$$10 \div 5 = 2$$



$$3 \times 4 = 12$$

$$12 \div 3 = 4$$


$$4 \times 3 = 12$$

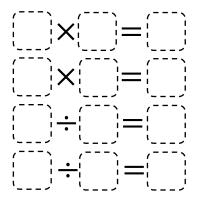
$$12 \div 4 = 3$$


# Pack 2 Session C

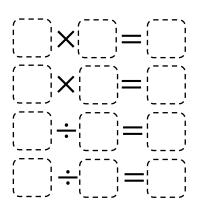
# Activity: Multiplication and arrays


Write calculations that each array can represent.

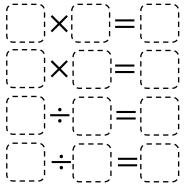












### Pack 2 Session D

# Talk Task: Using multiplication to compare









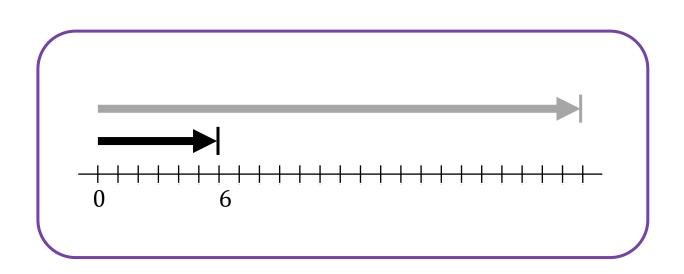
I have 3 times more than you.

You have triple the amount I have.

I can buy something that is 3 times as expensive.

I have a third of the amount you have.

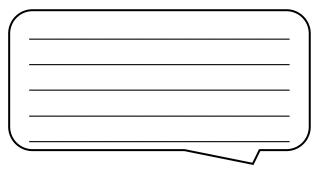
I would need to triple my money to have the same as you. You have 3 times less than me.




### Pack 2 Session D

# Activity: Using multiplication to compare

1) Use multiplication to compare the amount each person has. What different sentences could each person say?







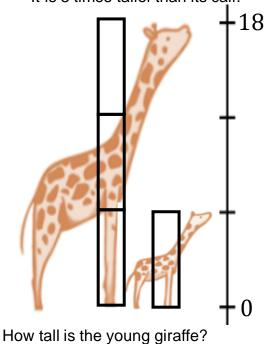








2) An adult giraffe is 18 feet tall. It is 3 times taller than its calf.



Label the model and write a sentence

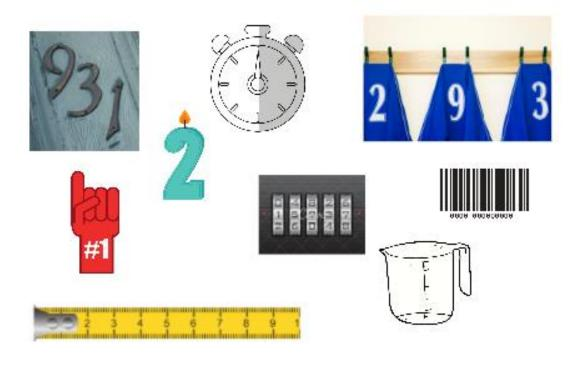
3) A pack of 3 yoghurts cost £2. A pack of 12 yoghurts costs £6.



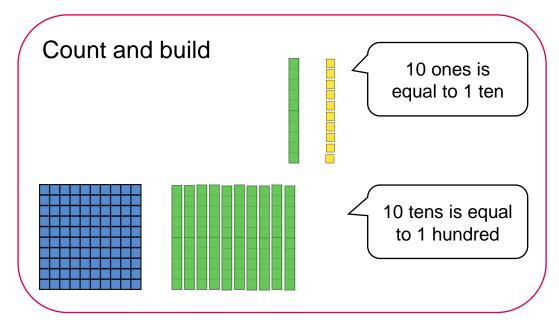
Use multiplication to describe this situation in as many ways as you can.

# Pack 3 Session A

Talk Task: What do we use numbers for?



How many people do you think there are in the school?



### Pack 3 Session A

# Activity: Counting and grouping

1) Complete the table to show each number with Dienes and in words.

number	Dienes	words
		One hundred and fifty four
307		

2) If you count in steps of 10 starting at 56, will you say these numbers? Tick the ones you will say. What other numbers would you say?

65

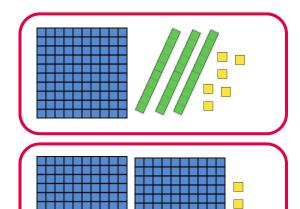
Ninety six

106

One hundred and ten

160

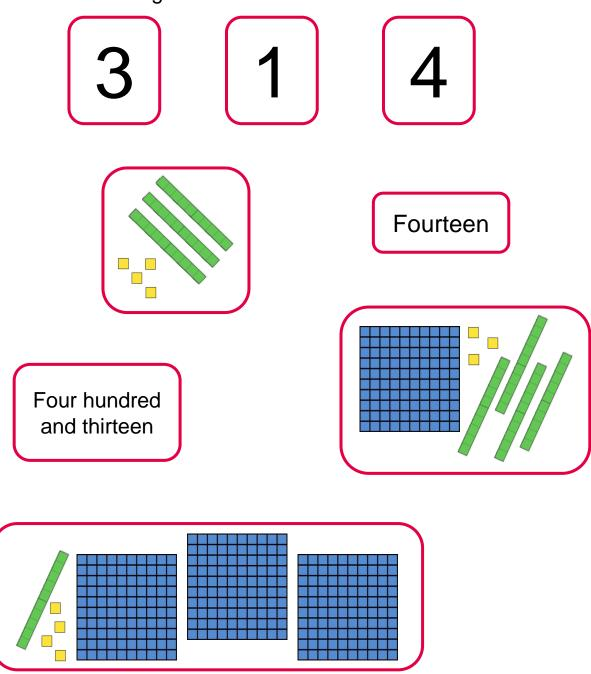
Two hundred and twenty six



# Pack 3 Session B

# Talk Task: The value of the place

How many different 2-digit and 3-digit numbers can you build and write with these digits?



How do you know you have found them all?

### Pack 3 Session B

# Activity: The value of the place

1) Use these digits to create numbers for each of the properties

5 2 4

- a) A number less than 100
- b) A number greater than 300
- c) An even number
- d) A number that you can show with 7 Dienes blocks
- e) An odd number

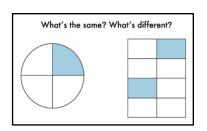
2) Generate at least two examples and non-examples for each

	Examples	Non-examples
A number with 4 tens that is greater than 500		
An even number with 3 hundreds		
A number with 6 ones that is greater than 100 but less than 200		

# Pack 3 Session C

# Talk Task: Counting coins

What is the same? What is different? Use Dienes to explain and show why









# Pack 3 Session C

# Activity: Regrouping

1) Match the representations



90 + 14

5 tens and 95 ones

154



90 + 55

1 hundred,2 tens and34 ones

145



100 + 40 + 14

4 tens and 64 ones

104

2) Fill in the blanks to show each number in different ways. How many more can you think of?

168

$$40 + \begin{bmatrix} \\ \\ \end{bmatrix} + 12$$
 $20 + \begin{bmatrix} \\ \\ \end{bmatrix} + 21$ 

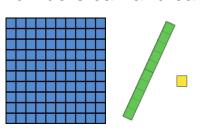
$$\begin{bmatrix} \\ \\ \end{bmatrix} + 60 + 8$$
  
 $100 + 50 + \begin{bmatrix} \\ \\ \end{bmatrix}$   
 $100 + \begin{bmatrix} \\ \\ \end{bmatrix} + 28$ 


### Pack 3 Session D

Talk Task: Build and adjust

# **Exactly ten blocks**

What numbers can and cannot be shown?





# Adjust your model

Add one block.

What could happen? What could not happen?

Take away one block. What could happen? What could not happen?

### Choose a number. Add 10

The digit in the ones place changes.

The digit in the tens place changes.

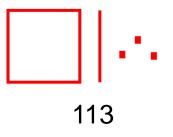
The digit in the hundreds place changes.

always
Sometimes
never

Explore if the statements are always, sometimes or never true.

# Activity: Build and adjust

1) Draw and write numbers with exactly five Dienes blocks





2) Circle always, sometimes or never and give examples to support your answer.



If you add 1 to a number, the digit in the ones place changes.



If you add 1 to a number, the digit in the tens place changes.



If you add 1 to a number, the digit in the hundreds place changes.



# Loved a session? Got some ideas for improvements? Spotted a typo?

Let us know your feedback <a href="here">here</a>

