P3 Home Learning

Monday 18th January 2021 P3 Home Learning Tasks

Literacy - Spelling

- □ Watch Geraldine the Giraffe and go on a sound hunt. Make a mind map of words with your sound. Sounds of the week are: 'ea' and 'ng'
- ☐ Write out your spelling words and choose five to write a sentence for.
- ☐ Complete a daily spelling task.

Numeracy

- ☐ Mental Maths -Number of the Day
- Money Complete the giving change questions in your jotters
- ☐ Log in to Education City

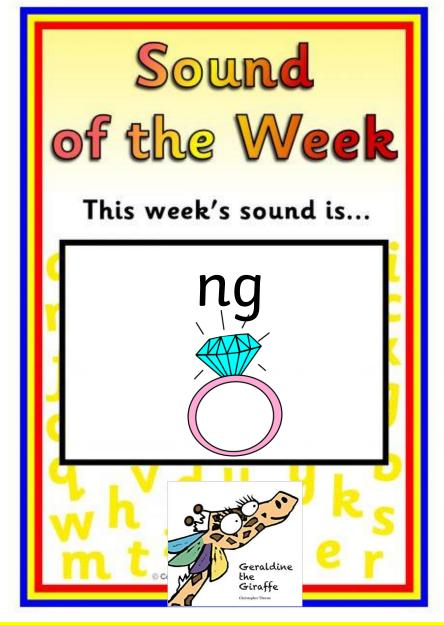
Expressive Arts:

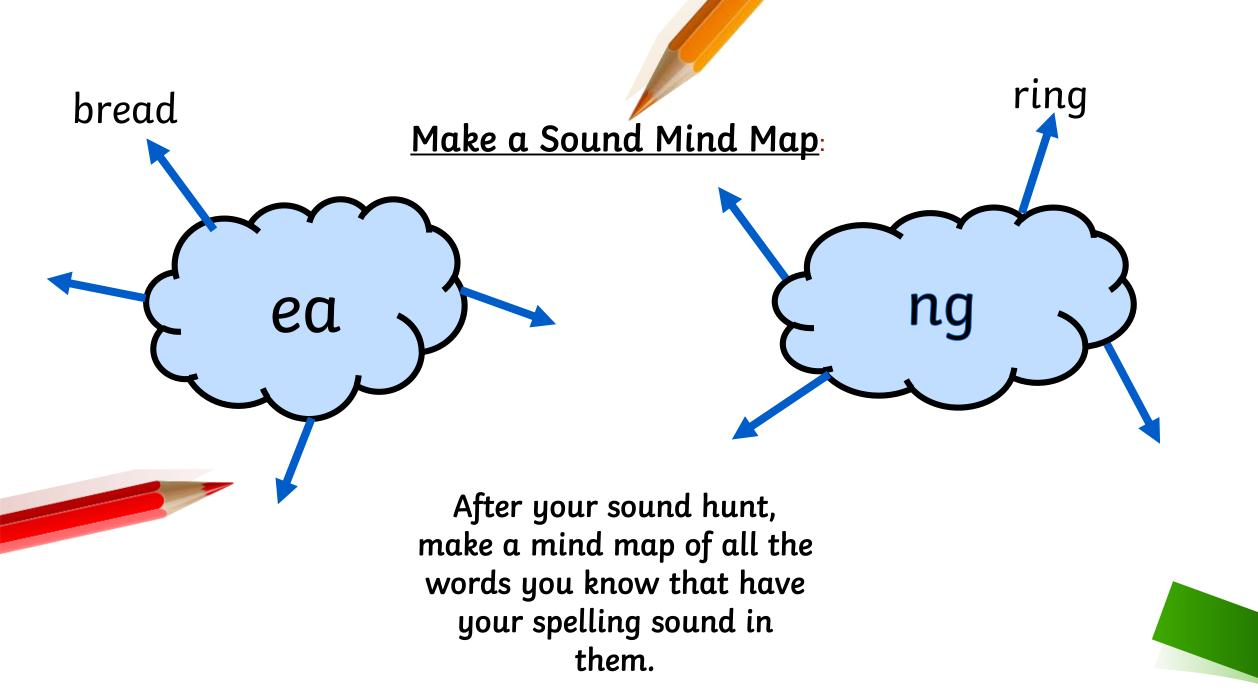
- ☐ Follow the "Donald Where's your Troosers" body percussion video.
- ☐ Remember to practise your Scots poem.



Follow the
video
links to
watch
Geraldine
find words
with your
sound of
the week!

Go on your own sound hunt around the house.





Spelling Words

Can you write sentences for five of your words?

Remember to include punctuation and take care with your handwriting!

L.O – To spell 'ea' words

- 1. glad
- 2. plum
- 3. read
- 4. head
- 5. bread
- 6. weather
- 7. treasure
- 8. breakfast
- 9. cousin
- 10. friend

L.O - To spell 'ng' words

- 1. in
- 2. leg
- 3. glad
- 4. ring
- 5. sang
- 6. strong
- 7. lung
- 8. be
- 9. was
- 10. length



Write an imaginative story using as many of the spelling words as you can. Underline spellings used.	Create a word search using the spelling words. Ask someone at home to complete it.	Write the spelling words in dots. Connect the dots you've drawn by tracing over them with a coloured pencil.
Write out each of the spelling words. Write vowels in red and consonants in blue.	Write the words in alphabetical order. You can use a dictionary to help you.	Write silly sentences with the spelling words. Underline the spelling word in each sentence.
Write a sentences with each of the spelling words. Use an adjective in each sentence.	Draw a picture. Hide the spelling words inside your picture.	Practise the spelling words outside using chalk.
Write the spelling words using cream or foam (ask an adult first).	Use look, cover, write, check to practise the spelling words.	Choose one of the spelling words. Write an acrostic poem using that word and draw a picture illustrating your poem.



Choose a different activity each day to practise your spelling words.

Number of the Day Monday 18th January 2021

1 Write it in words

Is it odd or even?

3 Write it in tally marks

4 What is the place value?

Hundreds tens units

5 What is the number before?

Today's number is:

7 27 97

6 What is the number after?

7 10 more is...


8) 10 less is...

9 100 more is...


10) Make it in money

Monday 18.1.21 Key Words:

L.O - To pay and give change













What Is Change?

When buying something, you need to make sure you have enough money.



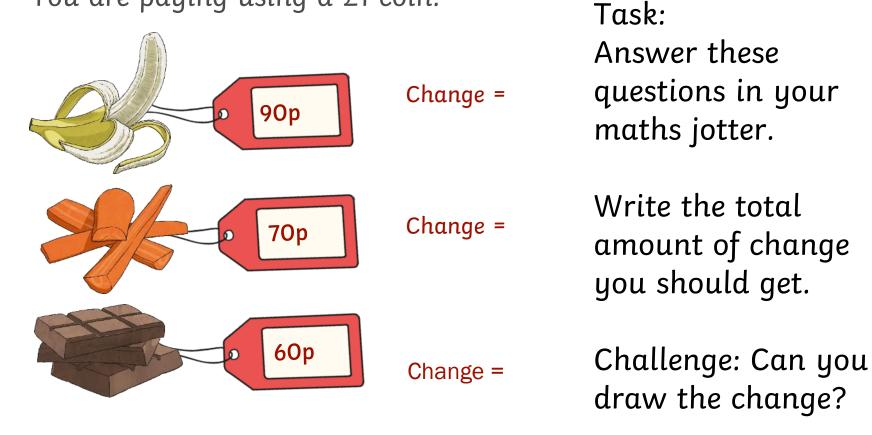
You do not need to have **exactly** £1.50, you could have any amount that is more than this.

If you had a £5 note, you could use this to pay for the item. You also need to get back the extra amount you paid on top.



Can You Work out the Change for the Following Items?

• You are paying using a £1 coin.



Can You Work out the Change for the Following Items?

• You are paying using a £10 note.



Task:

Answer these questions in your maths jotter.

Write the total amount of change you should get.

Challenge: Can you make some of your own questions to answer.

L.O - To explore body percussion

Use your body as an instrument, to perform to Donald Where's Your Troosers.

Stay focused on the beats and count to 8 before you start. Play the video and follow along.

You could send a video of your attempt to Miss McNeillie!



https://www.youtube.com/watch?v=u7LQlkZIclO