# Tuesday 9th March 2021

Good morning P5/6 and welcome to another great day of learning

Make sure that you can all access Teams.

Any issues please phone the school on 01655 885805.







P5/6 (2020-2021)

### Timetable

- Live meet with Miss Clive on Teams (9.45-10.00)
- Literacy Accelerated Reader (10.00-10.30)

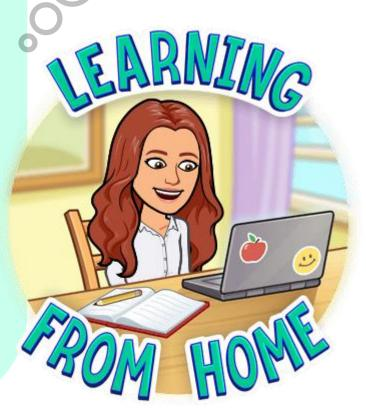
Break

- Number Talk and Maths (10.45 11.45)
- Literacy Novel Study (11.45-12.30)

#### Lunch

- Health and Wellbeing (1.15-1.45)
- Live meet with Miss Clive on Teams (1.45-2.00)
- Ketchup and Pickles (2.00-2.50)

This is just a suggested timetable. You can swap tasks around to suit your family. Remember each task will be labelled with must, should or could do



#### Task 1

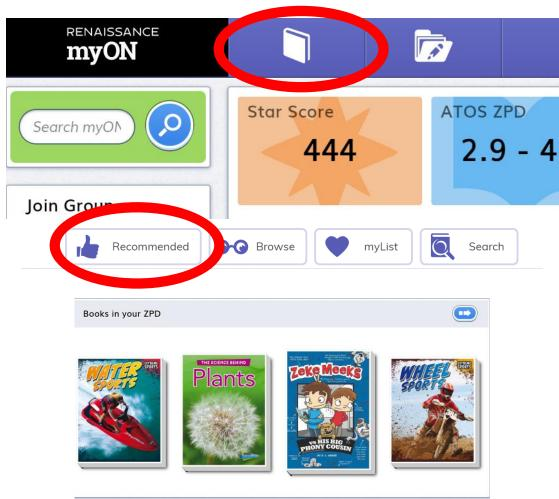
Log in to MyOn books: https://www.myon.co.uk/index.html

(You can find your username and password on teams and there is a guide on how to log in on the website).

#### Task 2

- Your accelerated reader account has been linked so to find a book that is suitable for you all you need to do is click on the book icon and then click recommended books
- Choose an accelerated reader book of your choice or a book at home to read for 20 minutes.
- Complete the quiz at the end of the book when you are finished reading

Accelerated Reader (12.00-12.20)

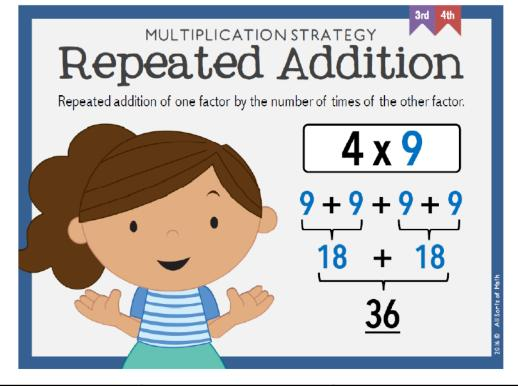


If you usually do reading wise in class then please do 10 minutes of this every day and then 10 minutes of accelerated reader.



### Maths - Number Talk (10.45-11.00)

- Pick a calculation that suits you but feel free to have a go at more than one
- Try explaining your strategy to an adult or someone at home.
   Don't forget to tell them about our Number Talk hand signals too!
- Have your strategy ready to share at the afternoon check in.
- Watch the video below if you need some help





Mild	Medium	Spicy
6 × 11	12 × 15	6 x 220

https://video.link/w/ihPEb

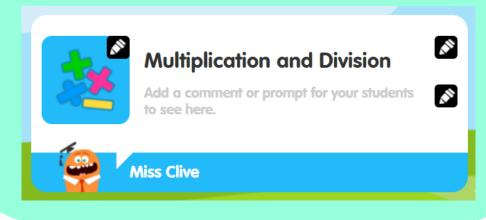


### Starter

Practise your times tables and division on education city.

Step 1 - Log onto Education City (send me a message on Teams if you do not know your login details)

Step 2 - Click on the Multiplication and Division City and complete the games







#### Triangles and Squares

#### Triangles and squares you will be completing the same tasks today

- L.I. To be able to tell the time in minutes to and minutes past the hour on digital clocks
- 1. Watch this video <a href="https://video.link/w/WiqXb">https://video.link/w/WiqXb</a>
- 2. Complete the tasks
- 3. Post a picture on teams

#### Remember!

There is a maths drop in session on Teams between 12.00-12.15 Come along if you need any help.



0420.40

#### Telling the time in minutes past and minutes to

Write these digital times in minutes past or minutes to. You can use quarter to, quarter past and half past where appropriate. An example has been given.

where appropriate. All example has been given.			
1. 10:55	=	5 minutes to 11	
2. 1:45	= .		
3. 4:35	= _		
4. 3.20	= _		
5. 11.30	= _		
6. 12:10	= _		
7. 5:15	= _		
8. 8:40	= _		
9. 9:50	= _		
10. 8:15	=		
11. 9:35	= _		
12. 6:05	= .		
13. 3.55	= .		
14. 9.50	= .		
15. 12:25	= .		



### Maths - Optional

Log in to Education City with your username and password that was sent home before the holidays. If you have lost this then please let me know on Teams and I will ask the office to Groupcall it out to you.

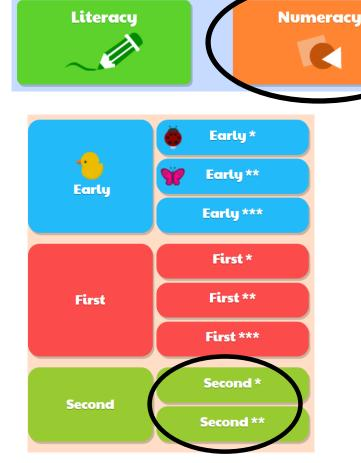
Finished your work today and would like to do some more maths? Log onto Education City and play some games.



Science



Work between second level\* and second level\*\*. If you find the two stars too tricky then stick to the one star. I will run a report at the end of the week to see how you are getting on.






### Literacy - Novel Study (11.45-12.30)

#### Task 1

- Read chapter 12 and 13 of our novel
- I have posted a pdf of the chapters on teams and the website and I have also recorded myself reading the chapters which you can access at this link <a href="https://youtu.be/xSWv9sBWjFw">https://youtu.be/xSWv9sBWjFw</a>
- You can either read the chapter yourself or listen along to me reading it (maybe you could even read it to an adult at home)

#### Task 2


- Answer the questions that are on the next slide
- Remember to write your answers in full sentences





## Literacy - Novel Study (11.45-12.30)

- 1. Find three phrases the author uses to show how excited Bertha is when they find the treasure
- 2. Find another three phrases which show Johan's feelings after they opened the box
- 3. '...that landing was more reminiscent of a clumsy elephant than a graceful swan.' What type of technique is this? Think about the technique that we learned in our Talk for Writing unit when we used like or as in a sentence.
- 4. Write a short summary of what happened in chapter 12 and 13
- 5. Look at some Edwardian family photographs online. Use the detail in the text to recreate the portrait of George and his family. Use brown or black ink on tea stained paper to give it an aged look.







#### Unit - What do I value?

Our second block of health and wellbeing lessons are going to focus on the things that we value. The third lesson is all about the value of money

Please watch the pre-recorded video of this lesson at this link

https://youtu.be/nDgd4IVu2-g

Complete the tasks/questions that are on the slides and remember to post your work on the Health and Wellbeing area on teams.

