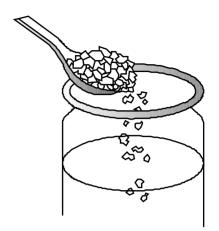
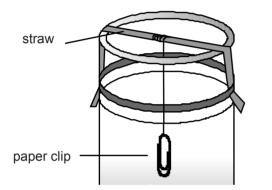
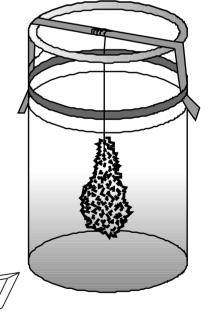
GROWING CRYSTALS

- 1. Fill a jar with warm water from a kettle.
- 2. Add several teaspoons of salt to the water and stir until all the salt has dissolved.
- 3. Add several more teaspoons and stir. Repeat this until no more salt will dissolve.





- 4. Tie a paper clip onto the end of a piece of cotton and wrap the cotton around a straw. Bend down the ends of the straw and secure over the jar with an elastic band as shown in the diagram.
- 5. Put your growing crystal solution to one side and look again in a week. You should see crystals growing around the paper clip.
- After a week, observe your crystal using a magnifying glass.
 Can you see any of the shapes below?



IDEAS TO INVESTIGATE

- Find out about the different shapes crystals can be.
- Look at some sugar under a magnifying glass.
- Draw the shape of the crystals.

