

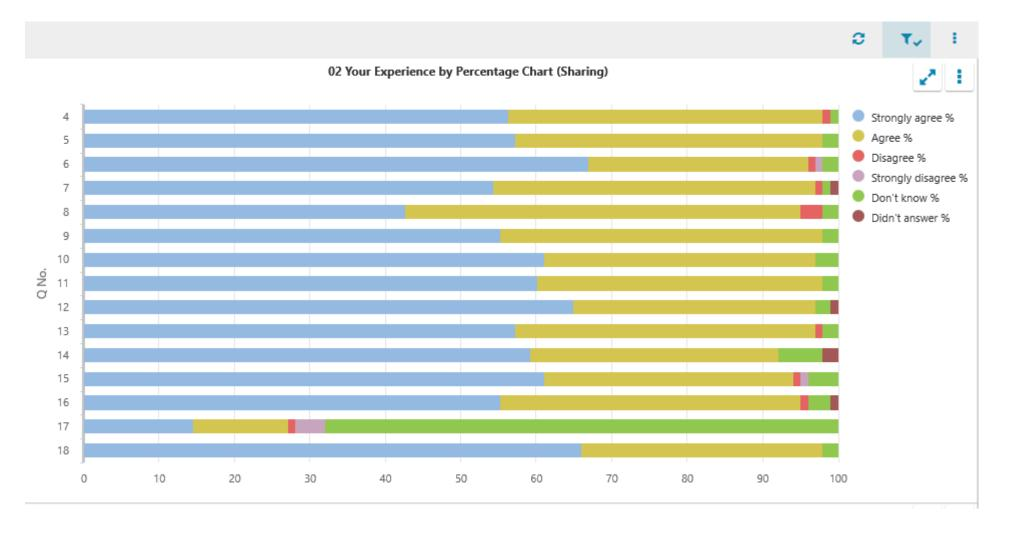
Mary Russell School

Pre-inspection questionnaire summary report Inspection week: 23 September 2019

Young people in secondary stages (02)

0	2 Yoi	ur Experience by Percentage (Sharing)							
	Q No.	Question	Response Count	Strongly agree %	Agree %	Disagree %	Strongly disagree %	Don't know %	Didn't answer %
	4	I feel safe when I am at school.	103	56.31	41.75	0.97	0	0.97	0
	5	My school helps me to feel safe.	103	57.28	40.78	0	0	1.94	0
	6	I have someone in my school I can speak to if I am upset or worried about something.	103	66.99	29.13	0.97	0.97	1.94	0
	7	Staff treat me fairly and with respect.	103	54.37	42.72	0.97	0	0.97	0.97
	8	Other young people treat me fairly and with respect.	103	42.72	52.43	2.91	0	1.94	0
	9	My school helps me to understand and respect other people.	103	55.34	42.72	0	0	1.94	0
	10	My school is helping me to become confident.	103	61.17	35.92	0	0	2.91	0
	11	My school teaches me how to lead a healthy lifestyle.	103	60.19	37.86	0	0	1.94	0
	12	There are lots of chances at my school for me to get regular exercise.	103	65.05	32.04	0	0	1.94	0.97
	13	My school offers me the opportunity to take part in activities in school beyond the classroom and timetabled day.	103	57.28	39.81	0.97	0	1.94	0
	14	I have the opportunity to discuss my achievements outwith school with an adult in school who knows me well.	103	59.22	33.01	0	0	5.83	1.94
	15	My school listens to my views.	103	61.17	33.01	0.97	0.97	3.88	0
	16	My school takes my views into account.	103	55.34	39.81	0.97	0	2.91	0.97
	17	My homework helps me to understand and improve my work in school.	103	14.56	12.62	0.97	3.88	67.96	0
	18	I was given good advice to make choices about taking the subjects that are right for me.	103	66.02	32.04	0	0	1.94	0

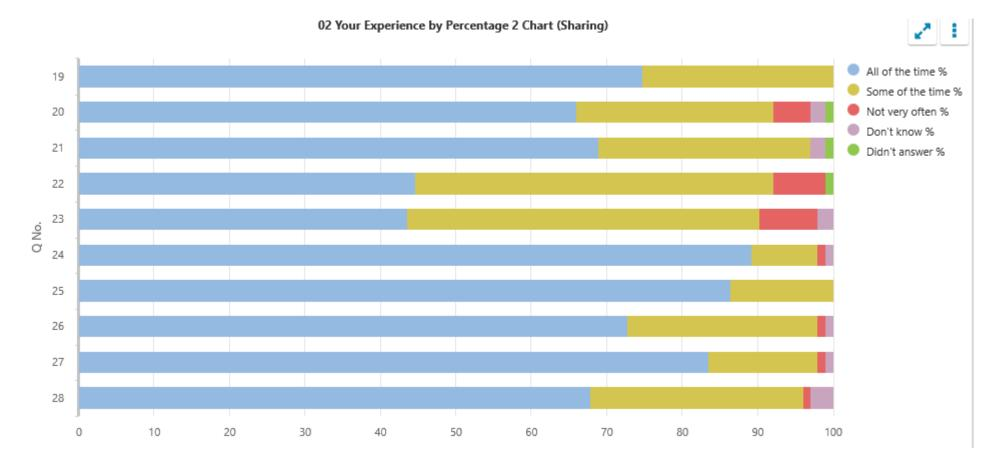






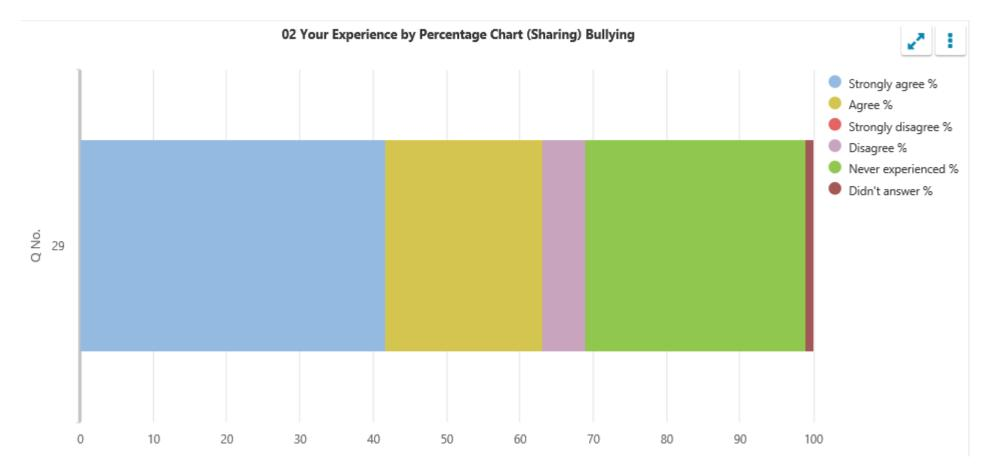
Q	ur Experience by Percentage 2 (Sharing)						
No	Question	Response Count	All of the time %	Some of the time %	Not very often %	Don't know %	Didn't answer %
19		103	74.76	25.24	0	0	0
20	55	103	66.02	26.21	4.85	1.94	0.97
21	I am given the opportunity to influence what and how I learn.	103	68.93	28.16	0	1.94	0.97
22	I enjoy learning at school.	103	44.66	47.57	6.8	0	0.97
23	I feel that my work in school is hard enough.	103	43.69	46.6	7.77	1.94	0
24	I know who to ask to get help if I find my work too	103	89.32	8.74	0.97	0.97	0
25	,	103	86.41	13.59	0	0	0
26	The feedback I receive on my work helps me to improve my learning.	103	72.82	25.24	0.97	0.97	0
27	I am encouraged by staff to do the best I can.	103	83.5	14.56	0.97	0.97	0
28	I am happy with the quality of teaching in my school.	103	67.96	28.16	0.97	2.91	0







(02 Your Experience by Percentage (Sharing) Bullying												
	Q No.	Question	Response Count	Strongly agree %	Agree %	Never experienced %	Strongly disagree %	Didn't answer %					
	29	My school deals well with any bullying.	103	41.75	21.36	5.83	0	0.97					



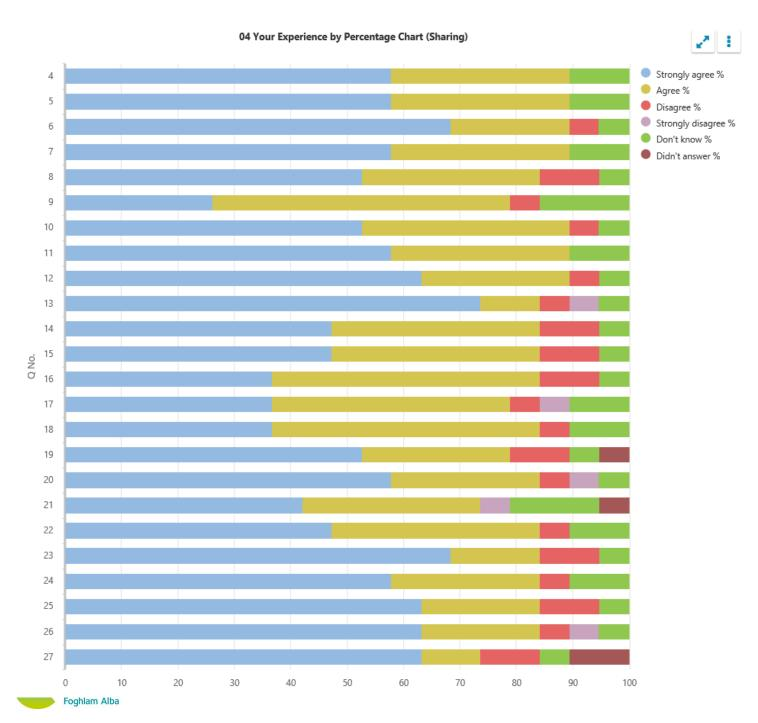


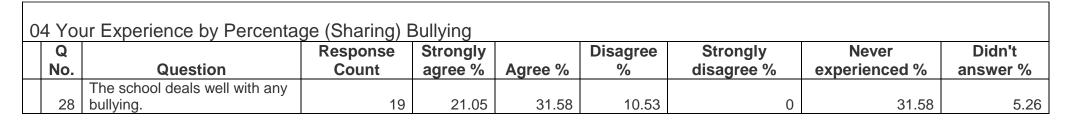
Parents/carers of children in primary stages (04)

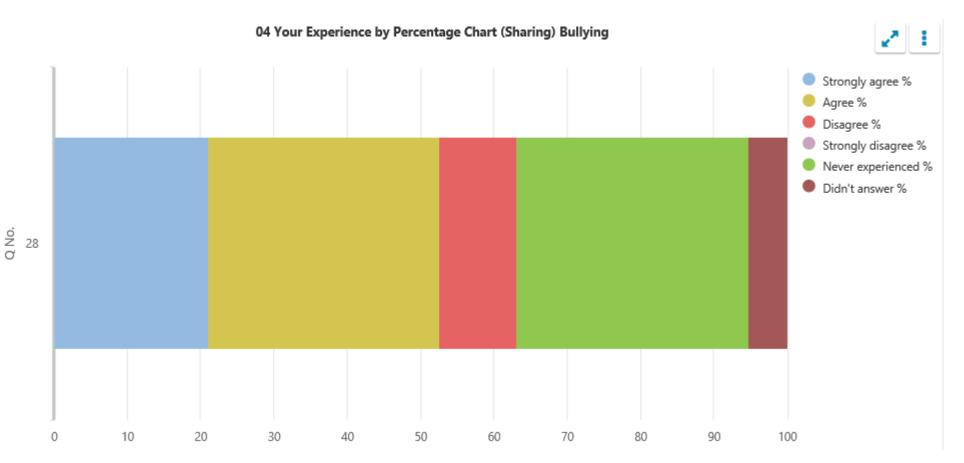
04	4 Yo	ur Experience by Percentage (Sharing)					Strongly	Denlt	Didn't
	Q No.	Question	Response Count	Strongly agree %	Agree %	Disagree %	Strongly disagree %	Don't know %	answer %
	4	My child likes being at this school.	19	57.89	31.58	0	0	10.53	0
	5	Staff treat my child fairly and with respect.	19	57.89	31.58	0	0	10.53	0
	6	I feel that my child is safe at the school.	19	68.42	21.05	5.26	0	5.26	0
	7	The school helps my child to feel confident.	19	57.89	31.58	0	0	10.53	0
	8	I feel staff really know my child as an individual.	19	52.63	31.58	10.53	0	5.26	0
	9	My child finds their learning activities hard enough.	19	26.32	52.63	5.26	0	15.79	0
	10		19	52.63	36.84	5.26	0	5.26	0
	11	My child is encouraged by the school to be healthy and take regular exercise.	19	57.89	31.58	0	0	10.53	0
	12	The school supports my child's emotional wellbeing.	19	63.16	26.32	5.26	0	5.26	0
	13		19	73.68	10.53	5.26	5.26	5.26	0
	14	I receive helpful, regular feedback about how my child is learning and developing e.g. informal feedback, reports and learning profiles.	19	47.37	36.84	10.53	0	5.26	0
	15	The information I receive about how my child is doing reaches me at the right time.	19	47.37	36.84	10.53	0	5.26	0
	16	, , , , , , , , , , , , , , , , , , , ,	19	36.84	47.37	10.53	0	5.26	0
	17	The school gives me advice on how to support my child's learning at home.	19	36.84	42.11	5.26	5.26	10.53	0
	18	The school organises activities where my child and I can learn together.	19	36.84	47.37	5.26	0	10.53	0
	19	The school takes my views into account when making changes.	19	52.63	26.32	10.53	0	5.26	5.26

20	I feel comfortable approaching the school with questions, suggestions and/or a problem.	19	57.89	26.32	5.26	5.26	5.26	0
21	I feel encouraged to be involved in the work of the Parent Council and/or parent association.	19	42.11	31.58	0	5.26	15.79	5.26
22	I am kept informed about the work of the Parent Council and/or parent association.	19	47.37	36.84	5.26	0	10.53	0
23	I am satisfied with the quality of teaching in the school.	19	68.42	15.79	10.53	0	5.26	0
24	The school is well led and managed.	19	57.89	26.32	5.26	0	10.53	0
25	The school encourages children to treat others with respect.	19	63.16	21.05	10.53	0	5.26	0
26	I would recommend the school to other parents.	19	63.16	21.05	5.26	5.26	5.26	0
27	Overall, I am satisfied with the school.	19	63.16	10.53	10.53	0	5.26	10.53

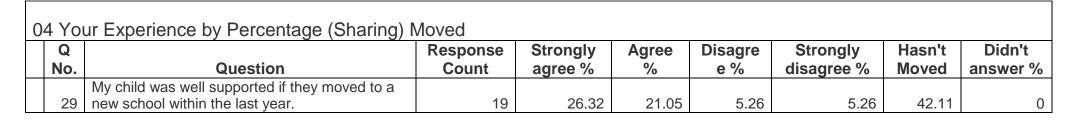


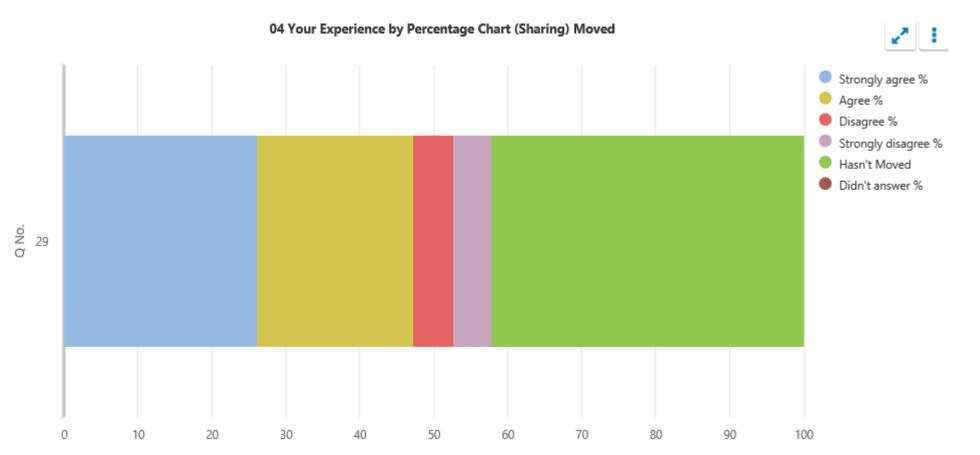














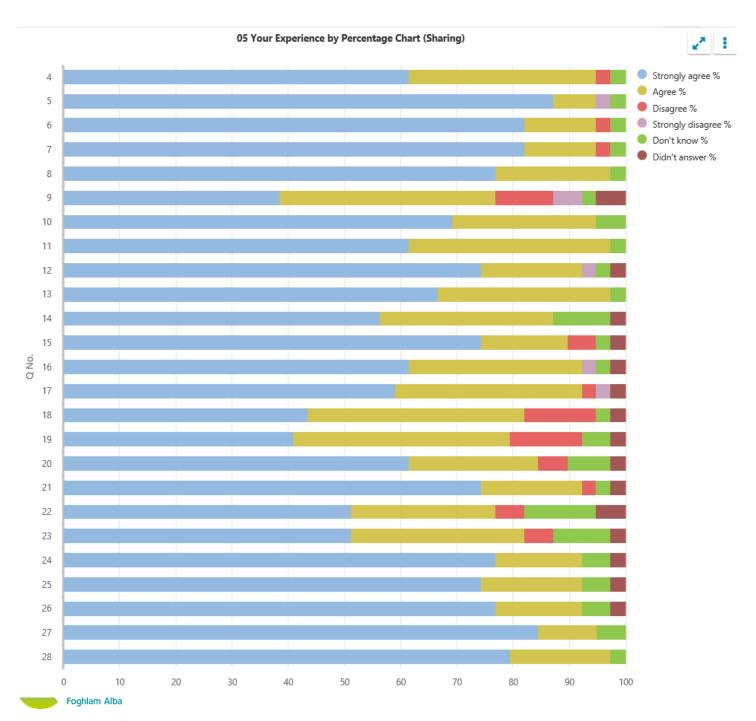
Parents/carers of children in secondary stages (05)

0	5 Yoi	ur Experience by Percentage (Sharing)							
	Q No.	Question	Response Count	Strongly agree %	Agree %	Disagree %	Strongly disagree %	Don't know %	Didn't answer %
	4	My child likes being at this school.	39	61.54	33.33	2.56	0	2.56	0
	5	Staff treat my child fairly and with respect.	39	87.18	7.69	0	2.56	2.56	0
	6	I feel that my child is safe at the school.	39	82.05	12.82	2.56	0	2.56	0
	7	The school helps my child to feel confident.	39	82.05	12.82	2.56	0	2.56	0
	8	I feel staff really know my child as an individual.	39	76.92	20.51	0	0	2.56	0
	9	My child finds their learning activities hard enough.	39	38.46	38.46	10.26	5.13	2.56	5.13
	10	My child receives the help he/she needs to do well.	39	69.23	25.64	0	0	5.13	0
	11	My child is encouraged by the school to be healthy and take regular exercise.	39	61.54	35.9	0	0	2.56	0
	12	The school supports my child's emotional wellbeing.	39	74.36	17.95	0	2.56	2.56	2.56
	13	My child is making good progress at the school.	39	66.67	30.77	0	0	2.56	0
	14		39	56.41	30.77	0	0	10.26	2.56
	15	01	39	74.36	15.38	5.13	0	2.56	2.56
	16	The information I receive about how my child is doing reaches me at the right time.	39	61.54	30.77	0	2.56	2.56	2.56
	17	I understand how my child's progress is assessed.	39	58.97	33.33	2.56	2.56	0	2.56
	18		39	43.59	38.46	12.82	0	2.56	2.56
	19	The school organises activities where my child and I can learn together.	39	41.03	38.46	12.82	0	5.13	2.56

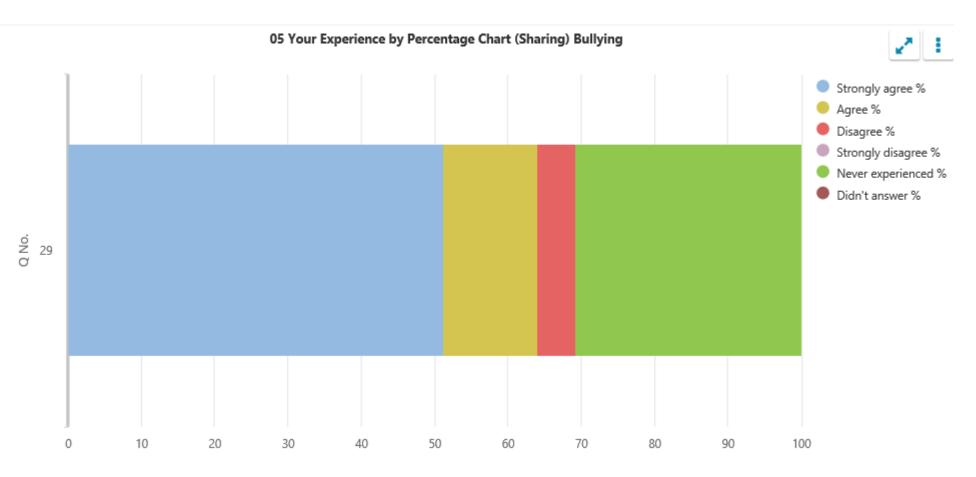


20	The school takes my views into account when making changes.	39	61.54	23.08	5.13	0	7.69	2.56
20	I feel comfortable approaching the school with	00	01.01	20.00	0.10	0	7.00	2.00
21	questions, suggestions and/or a problem.	39	74.36	17.95	2.56	0	2.56	2.56
	I feel encouraged to be involved in the work of the							
22	Parent Council and/or parent association.	39	51.28	25.64	5.13	0	12.82	5.13
23	I am kept informed about the work of the Parent Council and/or parent association.	39	51.28	30.77	5.13	0	10.26	2.56
24	I am satisfied with the quality of teaching in the school.	39	76.92	15.38	0	0	5.13	2.56
25	The school is well led and managed.	39	74.36	17.95	0	0	5.13	2.56
26	The school encourages young people to treat others with respect.	39	76.92	15.38	0	0	5.13	2.56
27	I would recommend the school to other parents.	39	84.62	10.26	0	0	5.13	0
28	Overall, I am satisfied with the school.	39	79.49	17.95	0	0	2.56	0





С	05 Your Experience by Percentage (Sharing) Bullying												
	Q No.	Question	Response Count	Strongly agree %	Agree %	Disagree %	Strongly disagree %	Never experienced %	Didn't answer %				
	29	My child's school deals well with any bullying.	39	51.28	12.82	5.13	0	30.77	0				





Partners with the school (06)

Q No.	Question	Response Count	Strongly agree %	Agree %	Disagree %	Strongly disagree %	Don't know %	N/A %	Didn't answe %
3	My service/organisation works in partnership with the school on a regular basis.	62	59.68	32.26	4.84	0	0	3.23	
4	We are aware of the school's procedures for reporting child protection and safeguarding	62	61.29	30.65	0	0	1.61	6.45	
5	My service/organisation has a clear understanding of the school's strategies for	62	45.16	38.71	1.61	0	3.23	11.29	
6	There are effective arrangements in place for	62	58.06	29.03	1.61	0	0	11.29	
7	There are effective arrangements for jointly delivering provision with the school.	62	56.45	27.42	3.23	0	0	12.9	
8		62	25.81	38.71	9.68	0	11.29	14.52	
9	Roles and responsibilities are clearly defined within the partnership.	62	56.45	37.1	3.23	0	1.61	1.61	
10		62	41.94	45.16	1.61	0	6.45	4.84	
11	My service/organisation is kept up to date with changes in the school which may affect the services we deliver.	62	43.55	40.32	4.84	0	3.23	6.45	1.6
12	The school provides my service/organisation with relevant information about the needs of children and young people.	62	67.74	29.03	1.61	0	0	1.61	
	Arrangements are in place to support my service/organisation to share relevant information about the progress of children and young people								

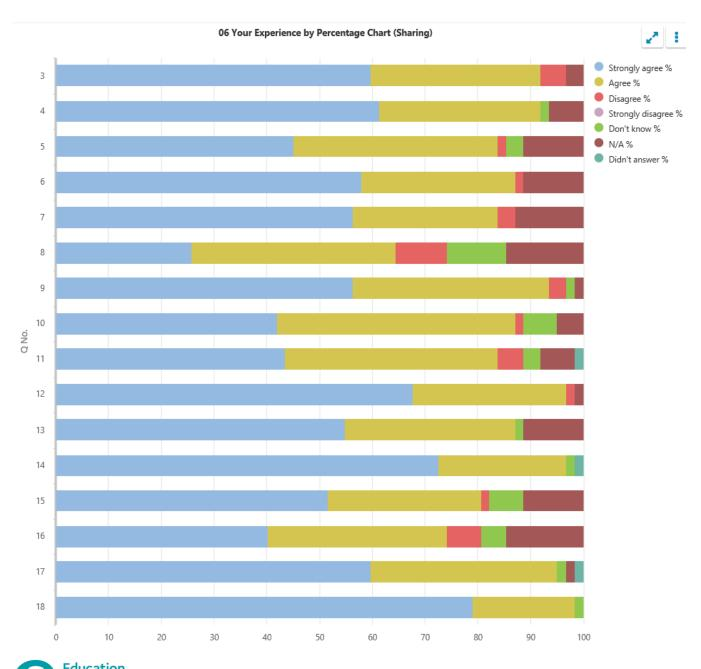
Education Scotland

Foghlam Alba

14	The school values the contribution made by my service/organisation.	62	72.58	24.19	0	0	1.61	0	1.61
	The school actively promotes my service/organisation to potential users, as								
15	appropriate.	62	51.61	29.03	1.61	0	6.45	11.29	0
16	There are opportunities to network, share practice and participate in joint training and development with the school.	62	40.32	33.87	6.45	0	4.84	14.52	0
	My service/organisation has a clear understanding of the social, cultural and				0.10				
17	economic context of the school.	62	59.68	35.48	0	0	1.61	1.61	1.61
	Overall, partnership working with the school								
18	works well.	62	79.03	19.35	0	0	1.61	0	0



SEED no: insert SEED no



Education Scotland

Foghlam Alba

Г

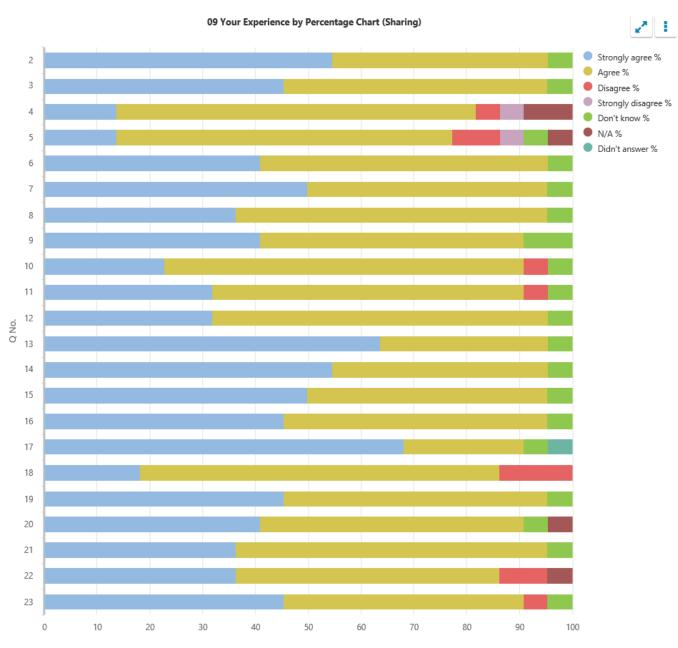
School support staff (09)

0	9 Yoi	ur Experience by Percentage (Sharing	g)							
	Q No.	Question	Response Count	Strongly agree %	Agree %	Disagree %	Strongly disagree %	Don't know %	N/A %	Didn't answer %
	2	I find it rewarding to be a member of staff at this school.	22	54.55	40.91	0	0	4.55	0	0
	3	I feel a valued part of the school's community.	22	45.45	50	0	0	4.55	0	0
	4	I am encouraged to learn and share practice with colleagues from other schools.	22	13.64	68.18	4.55	4.55	0	9.09	0
	5	I am given the opportunity to learn and share practice with colleagues from other schools.	22	13.64	63.64	9.09	4.55	4.55	4.55	0
	6		22	40.91	54.55	0	0	4.55	0	0
	7	I feel appropriately supported by the school to undertake my role.	22	50	45.45	0	0	4.55	0	0
	8		22	36.36	59.09	0	0	4.55	0	0
	9		22	40.91	50	0	0	9.09	0	0
	10	I have regular opportunities to undertake leadership roles.	22	22.73	68.18	4.55	0	4.55	0	0
	11	I have opportunities to be involved in agreeing priorities for the school.	22	31.82	59.09	4.55	0	4.55	0	0
	12	I am actively involved in the school's ongoing self-evaluation.	22	31.82	63.64	0	0	4.55	0	0
	13	I understand how to apply the school's procedures relating to child protection and safeguarding.	22	63.64	31.82	0	0	4.55	0	0
	14	The school's vision and values underpins my work.	22	54.55	40.91	0	0	4.55	0	0



15	Staff treat all children and young people fairly and with respect.	22	50	45.45	0	0	4.55	0	0
16	Colleagues treat each other with respect.	22	45.45	50	0	0	4.55	0	0
17	Children and young people are encouraged and supported to treat others with respect.	22	68.18	22.73	0	0	4.55	0	4.55
17	Children and young people are well	22	00.10	22.13	0	0	4.55	0	4.55
18	behaved.	22	18.18	68.18	13.64	0	0	0	0
	The school deals effectively with any								
19	bullying.	22	45.45	50	0	0	4.55	0	0
20	I am provided with feedback when I report an incident.	22	40.91	50	0	0	4.55	4.55	0
	Collaborative working across the school is								
21	effective in taking forward improvement.	22	36.36	59.09	0	0	4.55	0	0
	Staff at all levels within the school								
22	communicate effectively with each other.	22	36.36	50	9.09	0	0	4.55	0
23	The school is well led and managed.	22	45.45	45.45	4.55	0	4.55	0	0







Г

School teachers (10)

Q No.	Question	Response Count	Strongly agree %	Agree %	Disagree %	Strongly disagree %	Don't know %	N/A %	Didn't answer %
2	I find it rewarding to be a member of staff at this school.	34	70.59	26.47	0	0	2.94	0	0
3	I feel a valued part of the school's community.	34	58.82	35.29	2.94	0	2.94	0	0
4	I am encouraged to learn and share practice with colleagues from other schools.	34	29.41	61.76	2.94	2.94	2.94	0	0
5	I am given the opportunity to learn and share practice with colleagues from other schools.	34	14.71	58.82	17.65	2.94	2.94	2.94	0
6	I have a clear understanding of the social, cultural and economic context of the school.	34	70.59	23.53	2.94	0	2.94	0	0
7	I feel appropriately supported by the school to undertake my role.	34	52.94	38.24	2.94	2.94	0	0	2.94
8	I am supported to engage in professional learning.	34	67.65	29.41	0	0	2.94	0	0
9	My professional learning enables me to reflect on and improve my practice.	34	61.76	32.35	0	0	2.94	0	2.94
10	I have regular opportunities to undertake leadership roles.	34	50	41.18	2.94	2.94	0	2.94	0
11	I have opportunities to be involved in agreeing priorities for the school.	34	32.35	55.88	2.94	0	5.88	0	2.94
12	I am actively involved in the school's ongoing self-evaluation.	34	58.82	38.24	0	0	2.94	0	0
13	GTCS standards are used to support professional dialogue.	34	50	44.12	2.94	0	2.94	0	0
14	I use information, including data, effectively to identify and reduce inequalities in children's and young people's outcomes.	34	64.71	32.35	0	0	2.94	0	0



		I understand how to apply the school's	[
		procedures relating to child protection and								
	15		34	79.41	14.71	0	0	2.94	0	2.94
		The school's vision and values underpins my					_			
	16	work.	34	70.59	20.59	2.94	0	2.94	0	2.94
	. –	Staff treat all children and young people fairly								
	17	and with respect.	34	82.35	11.76	0	0	2.94	0	2.94
	18	Colleagues treat each other with respect.	34	58.82	32.35	2.94	2.94	0	0	2.94
		Children and young people are encouraged and								
	19	supported to treat others with respect.	34	85.29	8.82	0	0	2.94	0	2.94
	20	Children and young people are well behaved.	34	17.65	67.65	0	0	2.94	8.82	2.94
	21	The school deals effectively with any bullying.	34	47.06	44.12	2.94	0	2.94	0	2.94
		I am provided with feedback when I report an								
	22	incident.	34	32.35	58.82	5.88	0	0	2.94	0
		Staff at all levels within the school communicate								
	23	effectively with each other.	34	14.71	67.65	8.82	2.94	5.88	0	0
		The school's arrangements for engaging parents		07.05	00.47		0		0	
	24	in their child's learning are effective.	34	67.65	26.47	0	0	5.88	0	0
	25	The school is well led and managed.	34	41.18	47.06	5.88	2.94	2.94	0	0
		Collaborative working across the school is								
	26	effective in taking forward improvement.	34	29.41	58.82	5.88	0	5.88	0	0
		Children and young people are engaged in their								
	27	learning.	34	55.88	41.18	0	0	2.94	0	0
		I give children and young people regular								
	28	feedback which helps them to progress.	34	79.41	17.65	0	0	2.94	0	0
	00	Children and young people are provided with	24	04.74	00.44	0	0	0.04	0	2.04
	29	experiences which meet their learning needs.	34	64.71	29.41	0	0	2.94	0	2.94
	30	Children and young people are involved in talking about and planning their learning.	34	44.12	50	0	0	5.88	0	0
	30	Children and young people are involved in	34	44.12	50	0	0	0.00	0	0
	31	setting their learning targets.	34	44.12	50	2.94	0	2.94	0	0
	01	Children and young people have the opportunity	54		00	2.04	0	2.54	0	5
	32	to lead their learning.	34	29.41	67.65	0	0	2.94	0	0
		I receive appropriate support for planning,			000		<u> </u>			
	33		34	41.18	52.94	0	2.94	2.94	0	0
<u> </u>				_			. –			-



34	The school has effective strategies to support children and young people with their learning, including those requiring additional support.	34	67.65	29.41	0	0	2.94	0	0
3!	Staff have a shared understanding of their 'responsibility of all' in literacy and numeracy and	34	50	44.12	5.88	0	0	0	0
36		34	44.12	47.06	2.94	2.94	0	2.94	0
37	I have regular opportunities to help shape the curriculum through discussions with colleagues,7 parents and partners.	34	32.35	58.82	2.94	0	2.94	2.94	0
38	I am aware of and involved in the school's strategies for raising attainment for all.	34	47.06	47.06	2.94	0	2.94	0	0



