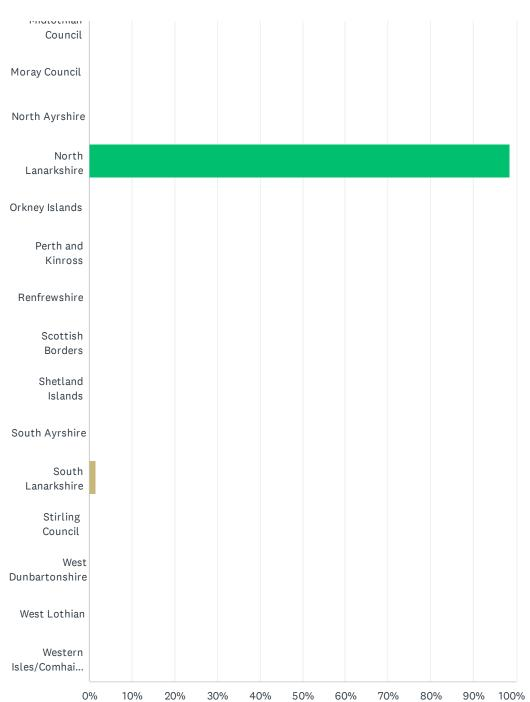
Q1 These questions are about who YOU are. You cannot be identified from these answers, all we want to know is what part of Scotland you live in, what age you are and your gender. Which area do you live in?

| | | Answere | ed: 70 | Skippe | ed: 0 | | |
|--------------------------|---|---------|--------|--------|-------|--|--|
| | L | | | | | | |
| Aberdeen City | | | | | | | |
| Aberdeenshire | | | | | | | |
| Angus | | | | | | | |
| Argyll and Bute | | | | | | | |
| City of Edinburgh | | | | | | | |
| Clackmannanshir e | | | | | | | |
| Dumfries and Galloway | | | | | | | |
| Dundee City | | | | | | | |
| East Ayrshire | | | | | | | |
| East Dunbartonshire | | | | | | | |
| East Lothian | | | | | | | |
| East Renfrewshire | | | | | | | |
| Falkirk Council | | | | | | | |
| Fife Council | | | | | | | |
| Glasgow City Council | | | | | | | |
| Highland Council | | | | | | | |
| Inverclyde Council | | | | | | | |
| Midlothian | | | | | | | |

Rochsolloch PS: Evaluation Questionnaire: Children and Young People

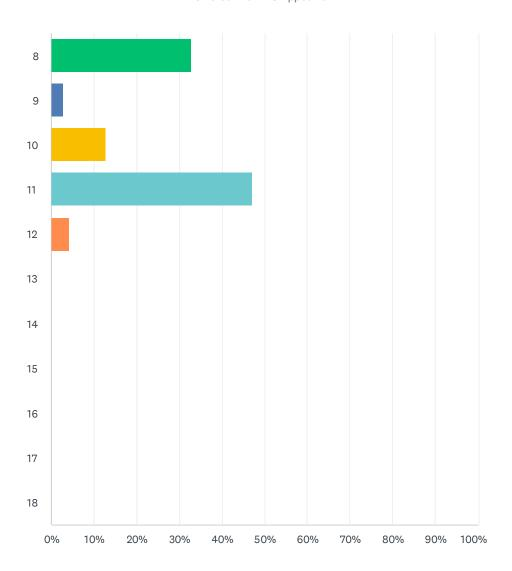


Rochsolloch PS: Evaluation Questionnaire: Children and Young People

| perdeen City perdeenshire ngus rgyll and Bute ty of Edinburgh | 1.43% 0.00% 0.00% 0.00% 0.00% 0.00% | 1 0 0 0 0 |
|---|--|-----------------------|
| rgyll and Bute | 0.00% 0.00% 0.00% 0.00% | 0 0 0 |
| rgyll and Bute | 0.00% 0.00% 0.00% | 0 0 |
| <u></u> | 0.00% 0.00% | 0 |
| ty of Edinburgh | 0.00% | 0 |
| | 0.00% | |
| ackmannanshire | | Ω |
| umfries and Galloway | | 0 |
| undee City | 0.00% | 0 |
| ast Ayrshire | 0.00% | 0 |
| ast Dunbartonshire | 0.00% | 0 |
| ast Lothian | 0.00% | 0 |
| ast Renfrewshire | 0.00% | 0 |
| alkirk Council | 0.00% | 0 |
| fe Council | 0.00% | 0 |
| lasgow City Council | 0.00% | 0 |
| ghland Council | 0.00% | 0 |
| verclyde Council | 0.00% | 0 |
| idlothian Council | 0.00% | 0 |
| oray Council | 0.00% | 0 |
| orth Ayrshire | 0.00% | 0 |
| orth Lanarkshire | 98.57% | 69 |
| rkney Islands | 0.00% | 0 |
| erth and Kinross | 0.00% | 0 |
| enfrewshire | 0.00% | 0 |
| cottish Borders | 0.00% | 0 |
| netland Islands | 0.00% | 0 |
| outh Ayrshire | 0.00% | 0 |
| outh Lanarkshire | 1.43% | 1 |
| cirling Council | 0.00% | 0 |
| est Dunbartonshire | 0.00% | 0 |
| est Lothian | 0.00% | 0 |
| estern Isles/Comhairle Nan Eilean Siar | 0.00% | 0 |
| otal Respondents: 70 | | |

Q2 What age are you?

Answered: 70 Skipped: 0

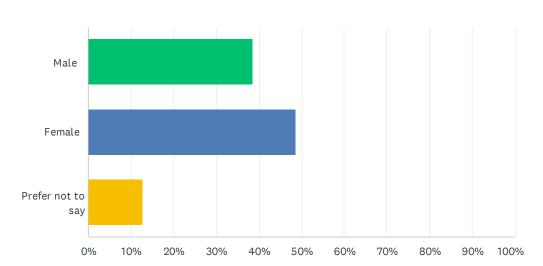


Rochsolloch PS: Evaluation Questionnaire: Children and Young People

| ANSWER CHOICES | RESPONSES | |
|----------------|-----------|----|
| 8 | 32.86% | 23 |
| 9 | 2.86% | 2 |
| 10 | 12.86% | 9 |
| 11 | 47.14% | 33 |
| 12 | 4.29% | 3 |
| 13 | 0.00% | 0 |
| 14 | 0.00% | 0 |
| 15 | 0.00% | 0 |
| 16 | 0.00% | 0 |
| 17 | 0.00% | 0 |
| 18 | 0.00% | 0 |
| TOTAL | | 70 |

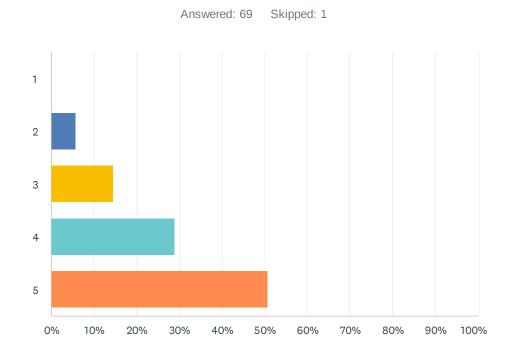
Q3 Gender

Answered: 70 Skipped: 0



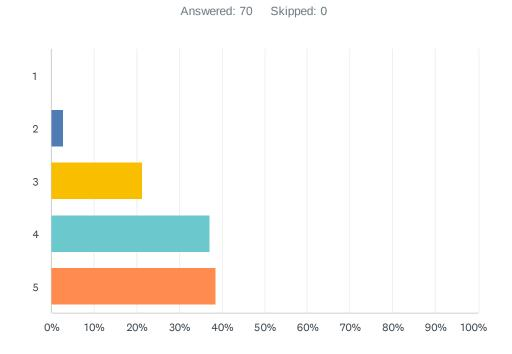
| ANSWER CHOICES | RESPONSES | |
|-------------------|-----------|----|
| Male | 38.57% | 27 |
| Female | 48.57% | 34 |
| Prefer not to say | 12.86% | 9 |
| TOTAL | | 70 |

Q4 I feel safe in my school or club/setting(Please rank your response on a scale from 1-5, 1 is Strongly Disagree and 5 is Strongly Agree)



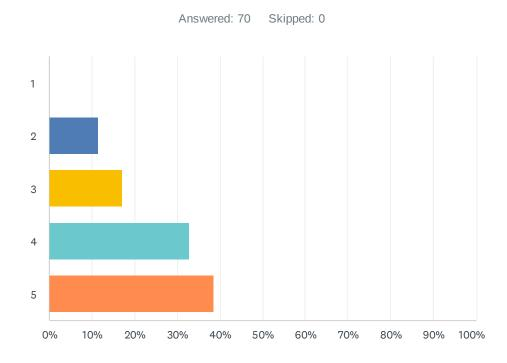
| ANSWER CHOICES | RESPONSES | |
|----------------|-----------|----|
| 1 | 0.00% | 0 |
| 2 | 5.80% | 4 |
| 3 | 14.49% | 10 |
| 4 | 28.99% | 20 |
| 5 | 50.72% | 35 |
| TOTAL | | 69 |

Q5 I feel happy in my school or club/setting(Please rank your response on a scale from 1-5, 1 is Strongly Disagree and 5 is Strongly Agree)



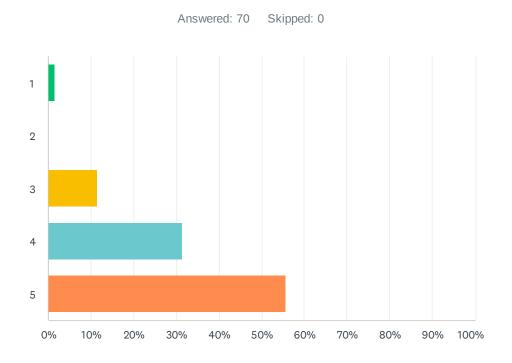
| ANSWER CHOICES | RESPONSES | |
|----------------|-----------|----|
| 1 | 0.00% | 0 |
| 2 | 2.86% | 2 |
| 3 | 21.43% | 15 |
| 4 | 37.14% | 26 |
| 5 | 38.57% | 27 |
| TOTAL | | 70 |

Q6 My school/club/setting has good ways to prevent bullying from happening in the first place(Please rank your response on a scale from 1-5, 1 is Strongly Disagree and 5 is Strongly Agree)



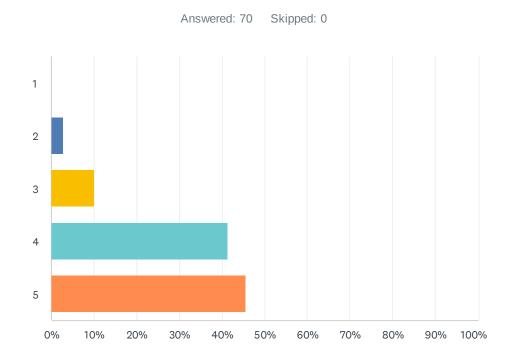
| ANSWER CHOICES | RESPONSES | |
|----------------|-----------|----|
| 1 | 0.00% | 0 |
| 2 | 11.43% | 8 |
| 3 | 17.14% | 12 |
| 4 | 32.86% | 23 |
| 5 | 38.57% | 27 |
| TOTAL | | 70 |

Q7 My school/club/setting helps children learn to be kind to others(Please rank your response on a scale from 1-5, 1 is Strongly Disagree and 5 is Strongly Agree)



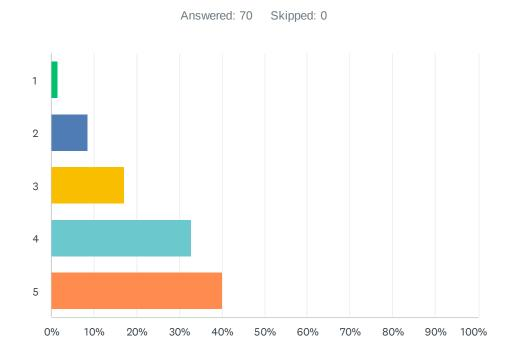
| ANSWER CHOICES | RESPONSES | |
|----------------|-----------|----|
| 1 | 1.43% | 1 |
| 2 | 0.00% | 0 |
| 3 | 11.43% | 8 |
| 4 | 31.43% | 22 |
| 5 | 55.71% | 39 |
| TOTAL | | 70 |

Q8 My school/club/setting helps children learn to be friendly to others(Please rank your response on a scale from 1-5, 1 is Strongly Disagree and 5 is Strongly Agree)



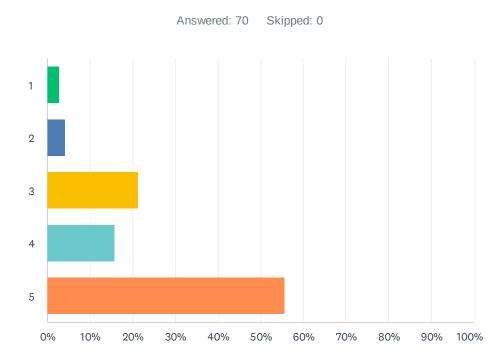
| ANSWER CHOICES | RESPONSES | |
|----------------|-----------|----|
| 1 | 0.00% | 0 |
| 2 | 2.86% | 2 |
| 3 | 10.00% | 7 |
| 4 | 41.43% | 29 |
| 5 | 45.71% | 32 |
| TOTAL | | 70 |

Q9 My school/club/setting helps children learn to be fair to others(Please rank your response on a scale from 1-5, 1 is Strongly Disagree and 5 is Strongly Agree)



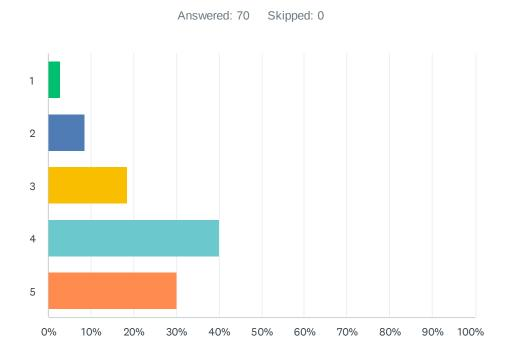
| ANSWER CHOICES | RESPONSES | |
|----------------|-----------|----|
| 1 | 1.43% | 1 |
| 2 | 8.57% | 6 |
| 3 | 17.14% | 12 |
| 4 | 32.86% | 23 |
| 5 | 40.00% | 28 |
| TOTAL | | 70 |

Q10 I know what to do if someone else is being bullied(Please rank your response on a scale from 1-5, 1 is Strongly Disagree and 5 is Strongly Agree)



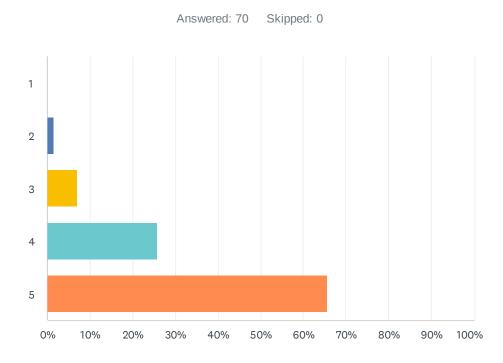
| ANSWER CHOICES | RESPONSES | |
|----------------|-----------|----|
| 1 | 2.86% | 2 |
| 2 | 4.29% | 3 |
| 3 | 21.43% | 15 |
| 4 | 15.71% | 11 |
| 5 | 55.71% | 39 |
| TOTAL | | 70 |

Q11 In my school/club/setting I feel my opinion is listened to(Please rank your response on a scale from 1-5, 1 is Strongly Disagree and 5 is Strongly Agree)



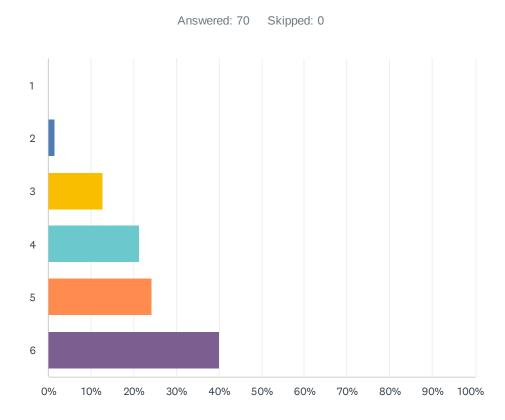
| ANSWER CHOICES | RESPONSES | |
|----------------|-----------|----|
| 1 | 2.86% | 2 |
| 2 | 8.57% | 6 |
| 3 | 18.57% | 13 |
| 4 | 40.00% | 28 |
| 5 | 30.00% | 21 |
| TOTAL | | 70 |

Q12 If I was being bullied I know there is an adult who would do something to help(Please rank your response on a scale from 1-5, 1 is Strongly Disagree and 5 is Strongly Agree)



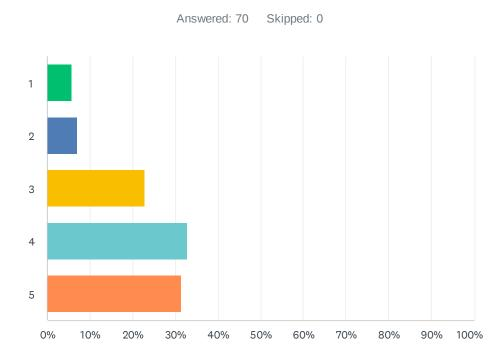
| ANSWER CHOICES | RESPONSES | |
|----------------|-----------|----|
| 1 | 0.00% | 0 |
| 2 | 1.43% | 1 |
| 3 | 7.14% | 5 |
| 4 | 25.71% | 18 |
| 5 | 65.71% | 46 |
| TOTAL | | 70 |

Q13 If I was being bullied I know there is an adult who would listen and not just take control away(Please rank your response on a scale from 1-5, 1 is Strongly Disagree and 5 is Strongly Agree)



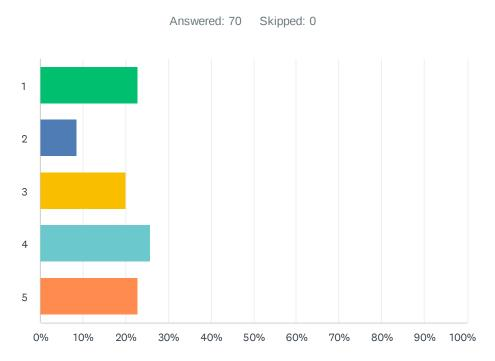
| ANSWER CHOICES | RESPONSES | |
|----------------|-----------|----|
| 1 | 0.00% | 0 |
| 2 | 1.43% | 1 |
| 3 | 12.86% | 9 |
| 4 | 21.43% | 15 |
| 5 | 24.29% | 17 |
| 6 | 40.00% | 28 |
| TOTAL | | 70 |

Q14 At my school/club/setting we have learned what human dignity means(Please rank your response on a scale from 1-5, 1 is Strongly Disagree and 5 is Strongly Agree)



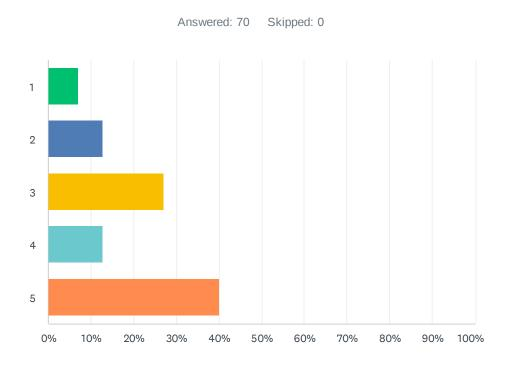
| ANSWER CHOICES | RESPONSES | |
|----------------|-----------|----|
| 1 | 5.71% | 4 |
| 2 | 7.14% | 5 |
| 3 | 22.86% | 16 |
| 4 | 32.86% | 23 |
| 5 | 31.43% | 22 |
| TOTAL | | 70 |

Q15 I have noticed, seen or heard bullying behaviour or language that is racist, sexist, homophobic, disablist or derogatory about someone's faith or religion(Please rank your response on a scale from 1-5, 1 is Strongly Disagree and 5 is Strongly Agree)



| ANSWER CHOICES | RESPONSES | |
|----------------|-----------|----|
| 1 | 22.86% | 16 |
| 2 | 8.57% | 6 |
| 3 | 20.00% | 14 |
| 4 | 25.71% | 18 |
| 5 | 22.86% | 16 |
| TOTAL | | 70 |

Q16 Incidents related to inequalities and/or prejudice-based bullying are effectively acted upon to prevent future occurrences(Please rank your response on a scale from 1-5, 1 is Strongly Disagree and 5 is Strongly Agree)



| ANSWER CHOICES | RESPONSES | |
|----------------|-----------|----|
| 1 | 7.14% | 5 |
| 2 | 12.86% | 9 |
| 3 | 27.14% | 19 |
| 4 | 12.86% | 9 |
| 5 | 40.00% | 28 |
| TOTAL | | 70 |