

PARENT SUPPORT DASHBOARD



Microsoft Teams instructional Videos How to use 'assignments' on Teams

How to join a meeting on Teams



NL Virtual
Classroom PARENT
guide

NL Virtual Classroom **PUPIL** guide Education Scotland Parent Newsletters





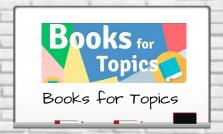
PARENT WEBSITE DASHBOARD





















PARENT WEBSITE DASHBOARD





















NL Virtual Classroom Child Guide



Accessing the NL Virtual Classrooms

You will access the Virtual Classrooms through the Glow Launchpad (https://www.rmunify.com/) using your Glow Login.

It is best not to use Internet Explorer browser, ask an adult for help to change your browser if you use it.



After logging in click on the North Lanarkshire Council Launch Pad.



Click on the NL Virtual Classrooms App.





NL Virtual Classroom Glow Layout

The NL Virtual Classroom has coloured tiles linked to Interactive Classrooms. You will be given a colour classroom by your school. Click on this classroom to access your Weekly

Interactive Classroom



Each Weekly Interactive Classroom will have learning and activities for Literacy, Numeracy,



STEM and Health and Wellbeing. These can be found by clicking on the icons shown on the left within the Interactive Classroom. You may need to select open browser for all links to work. Have fun

exploring your classrooms by clicking on the different icons.

Interactive Classroom.

Sharing Completed Work



You can upload completed work to your Class Team for feedback. Your school may give you instructions for doing this.

Help

any issues.

If you need any support with Glow or applications you can ask an adult or go to Guides. You can use the Feedback link to report



Further Assistance Please contact your school with any questions or for assistance.

Classroom Feedback

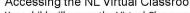
It would be really good to get your feedback about the classroom. Look out for this.



NL Virtual Classroom Parent/Carer Guide



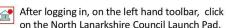
Accessing the NL Virtual Classrooms



Your child will access the Virtual Classrooms through the Glow Launchpad (https://www.rmunify.com/) using their Glow Login.



It is recommended not to use Internet Explorer browser, you may need to change if this your default browser.









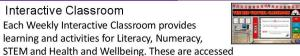
NL Virtual Classrooms Glow Layout

The NL Virtual Classroom contains coloured tiles linked to Interactive Classrooms. Your child will be directed to an appropriate colour classroom by their school. Click on the classroom to access the Weekly Interactive Classroom.



Interactive Classroom

Each Weekly Interactive Classroom provides learning and activities for Literacy, Numeracy,



by clicking on the icons shown within the Interactive Classroom. You may need to select open browser for all links to work.

Sharing Completed Work

Your child can upload completed work to their Class Team for feedback. Their school may give specific instructions for uploading completed work.



Help

Various guides for apps can be found by clicking on the Guides link. Also please use the Feedback link to report any issues with the Virtual Classroom, for example links not loading.



Further Assistance

Please contact your school with any questions or for assistance.

Classroom Feedback

It would be really good to get your feedback about the classroom. Look out for this request.