FOR OFFICIAL USE			

Total for	
Sections B and C	

X007/201

NATIONAL QUALIFICATIONS 2005

WEDNESDAY, 18 MAY 9.00 AM - 11.00 AM

BIOLOGY INTERMEDIATE 2

Fill in these boxes and read what is printed below.	
Full name of centre	Town
Forename(s)	Surname
Date of birth Day Month Year Scottish candidate number	Number of seat
SECTION A (25 marks) Instructions for completion of Section A are given on pa	age two.

SECTIONS B AND C (75 marks)

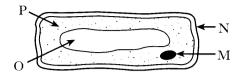
- (a) All questions should be attempted.
 - (b) It should be noted that in **Section C** questions 1 and 2 each contain a choice.
- 2 The questions may be answered in any order but all answers are to be written in the spaces provided in this answer book, and must be written clearly and legibly in ink.
- Additional space for answers will be found at the end of the book. If further space is 3 required, supplementary sheets may be obtained from the invigilator and should be inserted inside the front cover of this book.
- The numbers of questions must be clearly inserted with any answers written in the additional space.
- Rough work, if any should be necessary, should be written in this book and then scored 5 through when the fair copy has been written. If further space is required, a supplementary sheet for rough work may be obtained from the invigilator.
- Before leaving the examination room you must give this book to the invigilator. If you do 6 not, you may lose all the marks for this paper.



SECTION A

All questions in this Section should be attempted.

1. The diagram below represents a plant cell.



Which of the labelled parts of the cell are also found in an animal cell?

- A M and N
- B N and O
- C M and P
- D M, N, O and P
- **2.** Which line in the table below describes correctly the functions of the cell wall and chloroplasts in plant cells?

	Function of cell wall	Function of chloroplast
A	prevents cell bursting	respiration
В	controls entry of substances	respiration
С	prevents cell bursting	photosynthesis
D	controls entry of substances	photosynthesis

- **3.** When animal cells are placed in a hypotonic solution they
 - A remain unchanged
 - B burst
 - C plasmolyse
 - D become turgid.

4. A piece of potato was cut from a potato tuber and weighed. It was placed in pure water for an hour then removed, dried and weighed again. Finally, it was placed in a concentrated sugar solution for an hour, removed, dried and weighed again.

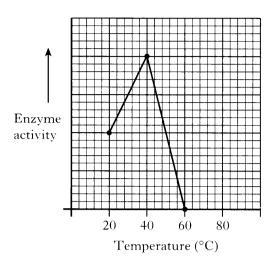
Which line in the table records the results most likely obtained by this treatment?

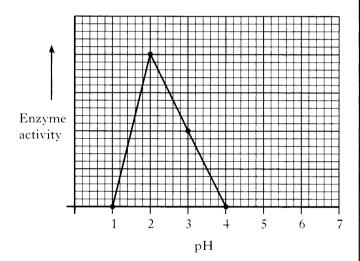
	First weighing	Second weighing	Third weighing
A	5 g	6 g	4 g
В	5 g	4 g	6 g
С	6 g	5 g	4 g
D	5 g	4 g	3 g

- **5.** The anaerobic respiration of one molecule of glucose results in the net gain of
 - A 2 molecules of ATP
 - B 2 molecules of ADP
 - C 38 molecules of ATP
 - D 38 molecules of ADP.

Turn over

6. The graphs below show the effects of temperature and pH on the activity of an enzyme.

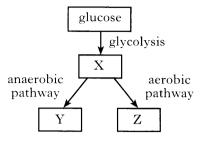




Which line in the table identifies correctly the conditions at which the enzyme is most active?

	Temperature	рΗ
A	40	2
В	40	4
С	50	2
D	60	4

7. The diagram below shows the respiratory pathway in an animal cell.



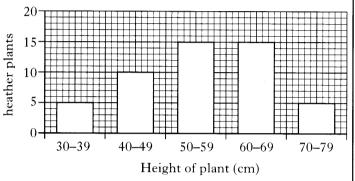
Which line in the table below identifies correctly X, Y and Z?

	X	Y	Z
A	lactic acid	pyruvic acid	carbon dioxide and water
В	carbon dioxide and water	pyruvic acid	lactic acid
С	pyruvic acid	carbon dioxide and water	lactic acid
D	pyruvic acid	lactic acid	carbon dioxide and water

- 8. Photolysis is the
 - A combining of water with carbon dioxide
 - B use of water by chlorophyll to split light
 - C release of energy from water using light energy
 - D splitting of water using light energy.
- **9.** ATP synthesised during photolysis provides the carbon fixation stage of photosynthesis with
 - A glucose
 - B carbon dioxide
 - C energy
 - D hydrogen.

[X007/201]

- **10.** Which of the following describes a community?
 - A The total number of one species present
 - B All the living organisms and the non-living parts
 - C All the living organisms
 - D All the plants
- 11. The bar chart shows the results of a survey into the heights of bell heather plants on an area of moorland.



The percentage of plants with a height greater than 59 cm is

A 15%

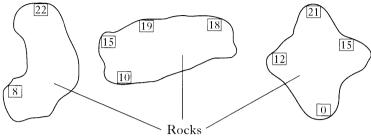
Number of bell

- B 20%
- C 30%
- D 40%.

12. A survey was carried out on numbers of mussels attached to rocks on a sea shore.

Squares measuring $10 \, \text{cm} \times 10 \, \text{cm}$ were used in the survey.

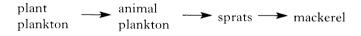
The positions of the squares and the number of mussels in each square are shown below.



How could the results have been made more valid?

- A Sample only one rock
- B Use bigger squares
- C Note all species present
- D Count each at the same time of day
- **13.** Plants convert 1% of the light energy they receive into new plant material.

In the food chain below, plant plankton receive 100 000 units of light energy.



How much of this energy is converted into new plant material?

- A 10 000 units
- B 1000 units
- C 100 units
- D 10 units
- **14.** The DNA of a chromosome carries information which determines the structure and function of
 - A fats
 - B bases
 - C carbohydrates
 - D proteins.

[Turn over

15. A true breeding red bull is mated with a true breeding white cow. The offspring are all intermediate in colour (roan).

This type of inheritance is

- A polygenic
- B recessive
- C co-dominant
- D dominant.
- **16.** In 1997, the USA planted 8·2 million hectares of land with genetically engineered crops. By 1998, this had increased to 20·5 million hectares.

What was the percentage increase in the area sown between 1997 and 1998?

- A 12.3%
- B 66%
- C 150%
- D 166.7%
- **17.** In tomato plants, the allele for red fruit is dominant to the allele for yellow fruit.

If a heterozygous tomato plant is crossed with a plant which produces yellow fruit, the expected phenotype ratio of the offspring would be

- A 3 red: 1 yellow
- B 1 red: 3 yellow
- C 1 red: 2 yellow
- D 1 red: 1 yellow.
- **18.** Achoo syndrome is a dominant characteristic in humans which causes the sufferer to sneeze in response to bright light.

A woman who is homozygous for the syndrome and a man who is unaffected have children.

What proportion of their children would be expected to have *Achoo syndrome*?

- A 0%
- B 25%
- C 50%
- D 100%

19. Genetic engineering can be used to alter bacterial cells in order to produce human insulin.

The stages in the process are:

- 1 insulin gene extracted from a human cell
- 2 bacteria divide and produce large quantities of human insulin
- 3 plasmid is removed from bacterial cell and "cut" open
- 4 insulin gene is inserted into bacterial plasmid.

The correct sequence of these stages is

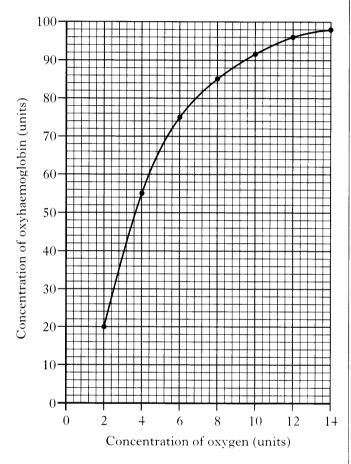
- A 1, 3, 4, 2
- B 1, 3, 2, 4
- C 3, 4, 2, 1
- D 3, 1, 2, 4.
- **20.** Food tests were carried out on different food samples. The results are shown below.

	Food Tests			
Food sample	Starch	Glucose	Protein	Fat
A	positive	negative	positive	positive
В	negative	positive	positive	positive
С	positive	negative	negative	positive
D	positive	positive	negative	negative

Which food sample left a translucent spot on filter paper and also turned brick red when heated with Benedicts solution?

- 21. Which food group contains the most energy per gram?
 - A Carbohydrate
 - B Protein
 - C Fat
 - D Vitamins

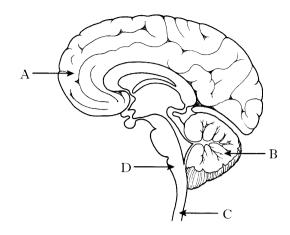
- **22.** Stomach muscles relax and contract in order to
 - A release enzymes
 - B aid absorption of digested products
 - C release mucus and acid
 - D mix food with digestive juices.
- 23. The graph below shows the relationship between oxygen concentration and the concentration of oxyhaemoglobin.



What is the percentage increase in the concentration of oxyhaemoglobin when the concentration of oxygen increases from 6 units to 12 units?

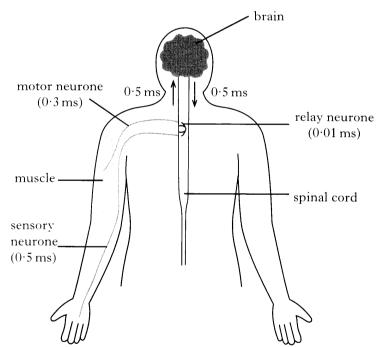
- A 6
- B 21
- C 28
- D 96

24. The diagram below shows a human brain.



Which letter indicates the site of memory and conscious responses?

25. The diagram below shows the times taken in milliseconds (ms) for nerve impulses to travel along parts of the nervous system.



The time taken for a reflex response involving the nerves above is

- A 0.81 ms
- B 1.01 ms
- C 1.80 ms
- D 1.81 ms.

Candidates are reminded that the answer sheet for Section A MUST be placed INSIDE the front cover of this answer book.

[Turn over for Section B on Page eight

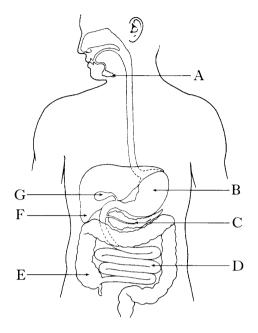
[X007/201] Page seven

SECTION B

Marks

All questions in this section should be attempted.

1. The diagram below shows the human alimentary canal.



(a) Name the following labelled parts.

Letter	Name
A	
G	
Е	

(b) Use a letter from the diagram to identify where each of the following secretions are **produced**.

Secretion	Letter
bile	
hydrochloric acid	
lipase	

(c) Excess glucose in the diet is converted into an insoluble compound which is stored in the liver. Name this compound.

1

3

3

1

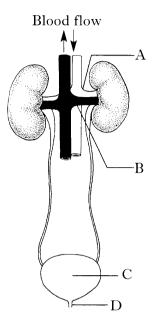
1

1

1

[Turn over

2. (a) The diagram below shows part of the human urinary system.



(i) Complete the table below to name the labelled parts and give their functions.

Letter	Name	Function
A	Renal artery	
С		
D		Carries urine out of the body.

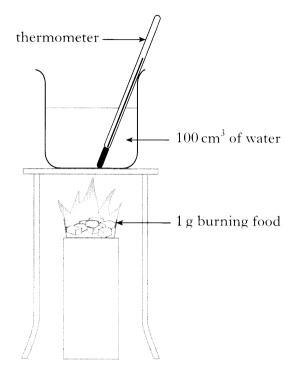
(ii) Give one difference between the composition of blood in vessels A and	В.
---	----

(b) Glucose is present in the blood entering the kidney. Explain why glucose does not normally appear in the urine.

(c) (i) Name the hormone which is produced in response to a reduction in water concentration of the blood.

(ii) State the effect this hormone has on the kidney tubules.

3. The diagram below shows the apparatus used to investigate the energy content of different foods. One gram of each food was burned under a beaker containing 100 cm³ of water.



The temperature rise for each food was recorded.

The energy content of the foods was calculated using the following equation.

energy content = temperature rise \times 420 (joules/g)

The table below shows the results for the investigation.


Food	Energy Content (joules/g)
butter	10 500
chicken	4200
bread	3400
margarine	10 500

(a)	Calculate the simple whole number ratio of the energy content of chicken
	to that of butter.
	Space for calculation

	·	1	
chicken	butter	•	

3. (continued)

(b) Construct a bar graph of the results given in the table. (Additional graph paper, if required, will be found on page 26.)



3

(c) One gram of fish was also burned. The temperature rise was 7.5 °C. Calculate the energy content for fish using the equation above.

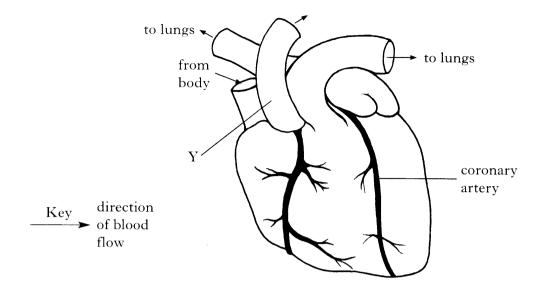
Space for calculation

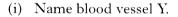
Energy content = _____ joules/g

1

(d) Slimmers may be advised to use margarine instead of butter. Use the data in the table to suggest why this would not aid weight loss.

4. (a) The diagram below shows a surface view of the human heart.





(ii) Name the blood vessel which carries blood to the lungs.

(iii) If the coronary artery is blocked, the heart cannot function efficiently.Name two essential substances carried by the blood which would be prevented from reaching the heart muscle.

1 _____

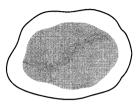
2

2

1

4. (continued)

(b) The diagram below shows a type of blood cell which produces antibodies against disease-causing organisms.



(i) Name this type of blood cell.

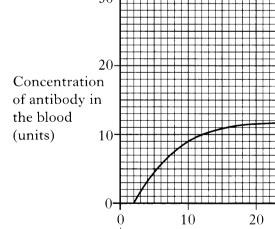
1

(ii) Explain why each antibody is effective against only one type of disease-causing organism.

1

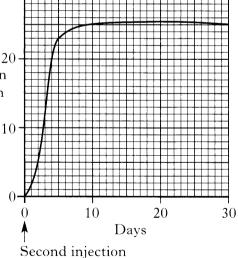
(iii) These blood cells produce antibodies when injections are given to protect against disease such as tetanus. Two injections may be given several weeks apart.

The following graphs show the antibody production in response to the two injections.



First injection

Concentration of antibody in the blood (units) 1



Give **two** differences in the antibody production in response to the two injections.

30

Days

1

2 _____

1

1

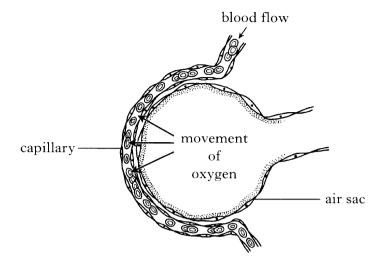
1

1

1

1

5. (a) The diagram below shows an air sac and a capillary in the lungs.



- (i) Name the process by which oxygen moves from the air sac into the capillary.
- (ii) Why is oxygen required by an organism?
- (iii) Complete the following sentence using the words "high" or "low".

Oxygen is moving from a ______ concentration in the air sac to a

(iv) Name a substance which moves from the capillary into the air sac.

____ concentration in the capillary.

(b) Give **two** features of the air sacs which make them efficient gas exchange surfaces.

Feature 1

Feature 2

M	arks
111	uins

(b) What type of molecule are all enzymes made of?

(c) What happens to the active site when an enzyme is denatured?

(d) State the effect of an enzyme on the energy input needed for a chemical reaction.

[Turn over

1

1

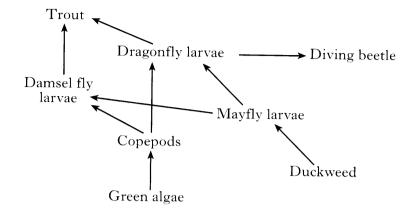
1

1

1

1

7. (a) The diagram below shows part of a food web in a freshwater ecosystem.



(i) Use four organisms from the food web to construct a food chain below.

\rightarrow	\rightarrow	\rightarrow	

(ii) Identify all the primary consumers in this food web.

|--|

(iii) Draw and label a pyramid of numbers from the food web.

<i>(b)</i>	What is meant by the term omnivore?	

(c) What term is used to describe the variety of species within an ecosystem?

1

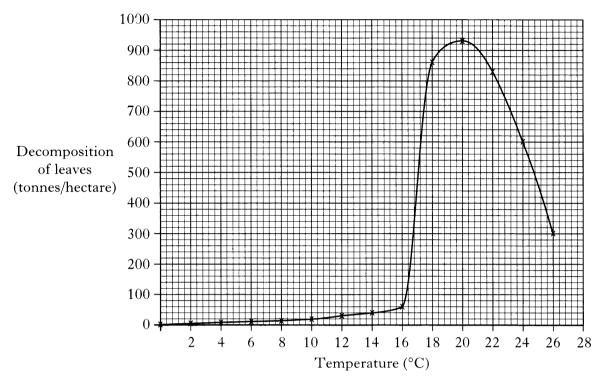
2

1

1

1

8. (a) The line graph below shows the decomposition of leaves in soil at different temperatures.



(i) How many times greater is the decomposition of leaves at 24 °C than at 14 °C?

(ii) Describe the relationship between temperature and the decomposition of leaves.

(b) Explain why temperature has an effect on the decomposition of leaves.

(c) (i) Name **one** type of decomposer.

(ii) Describe the role of decomposers in the soil.

9. (a) The table below shows the results of a study into the phenotypes of two pairs of human adult identical twins. Identical twins were used in this study as they have the same genotype.

One pair of identical twins had been raised together since birth.

The second pair had been separated since birth and raised by different families.

Phenotype		ace of twins together	Appearance of twins raised apart		
	Р	Q	R	S	
Eye colour	blue	blue	brown	brown	
Height (cm)	175	174	180	176	
Blood group	A	A	О	O	
Hand span (cm)	23	23.5	25	23	

From the results, complete the following table by using tick(s) to show whether each phenotype was affected by genes, the environment or both.

Phenotype	Affected by genes	Affected by environment
Eye colour		
Height		
Blood group		
Hand span		


(<i>b</i>)	In another study into plant phenotypes, leaf lengths were found to vary across
	a wide range.

What term is used to describe this type of variation?

1

9. (continued)

(c) The diagram below shows all the chromosomes found in a human skin cell.



Identify the sex of the person and give a reason for your answer.

Sex

Reason

(d) <u>Underline</u> **one** option in each set of brackets to make the following sentences correct.

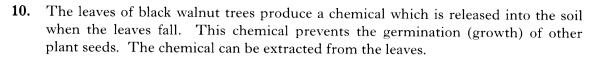
During meiosis, matching chromosomes pair and separate producing $\left\{\begin{array}{l} \text{gametes} \\ \text{body cells} \end{array}\right\}$

with ${one \ set \atop two \ sets}$ of chromosomes. A zygote is produced from these cells

 $by \left\{ \begin{matrix} random \ assortment \\ fertilisation \end{matrix} \right\}.$

[Turn over

1

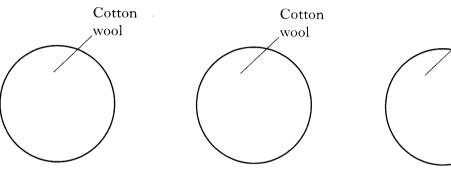


(a) A student carried out an investigation into the effect of this chemical on mung bean seeds. Leaf extracts containing different concentrations of the chemical were prepared.

The student was supplied with

30 mung bean seeds 3 identical petri dishes cotton wool a bottle of 0·1% leaf extract chemical a bottle of 1% leaf extract chemical a bottle of 10% leaf extract chemical

(i) Complete the diagrams below to show how the investigation should have been set up. Label the contents of each petri dish.



Petri dish 1

Petri dish 2

Petri dish 3

Cotton

wool

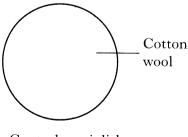
2

2

(ii) What observations and measurements should be taken to obtain results for this investigation?

(iii) A control petri dish should also have been set up to show that it was the leaf extract preventing the growth of the mung bean seeds.

Complete the diagram below to show the contents of the control petri dish.



Control petri dish

b) Explain why producing this chemical is an advantage to the black walnut trees.

The state of the s	

1

11. Charles Darwin visited the Galapagos Islands. He found different species of finch on the different islands.

The following gives information on the size and shape of beaks and the island habitats of two of the Galapagos finches.

Size and shape of beak	Habitat	
Long and narrow	Rotting logs that provide food for insects	
Short and wide	Trees and shrubs that provide seeds and nuts	





Finch A

Finch B

Finch _		
Reason		
		1
Identify reduced	two ways in which competition between finch A and finch B is I.	
-	•	

[Turn over for SECTION C on Page twenty-two

SECTION C

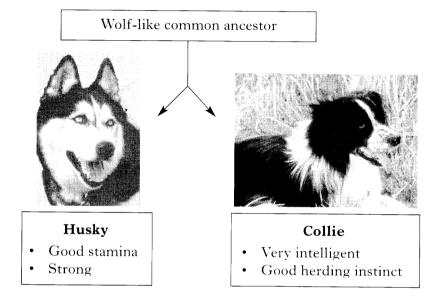
Both questions in this section should be attempted.

Note that each question contains a choice.

Questions 1 and 2 should be attempted on the blank pages which follow. Supplementary sheets, if required, may be obtained from the invigilator.

1. Answer either A or B.

A. The diagram below shows some characteristics of two present day breeds of dog which descended from a wolf-like common ancestor.



Name and describe the process which humans have used to produce different breeds of dog.

5

OR

B. The diagram below shows the two different forms of the peppered moth *Biston betularia* on the bark of a tree located in an unpolluted area.



Name and describe the process by which the black form of the moth became the most common form in polluted areas of Scotland.

5

Question 2 is on Page twenty-four.

DO NOT WRITE IN THIS MARGIN

				MAR	MARGIN	
			Marks			
2.	Ans	swer either A or B.				
	Labelled diagrams may be included where appropriate.					
	A.	Describe how cells are used in the production of yoghurt and alternative fuel. Include in your answer for both, the type of cell used, the substrates and the products.	5			
	OR					
	В.	The rate of photosynthesis is limited by certain environmental factors.				
		Name two limiting factors and describe how the growth of greenhouse plants in winter can be increased.	5			

 $[END\ OF\ QUESTION\ PAPER]$