

National Qualifications 2018

X713/77/02

# Chemistry Section 1 — Questions

MONDAY, 21 MAY 9:00 AM – 11:30 AM

Instructions for the completion of Section 1 are given on *page 02* of your question and answer booklet X713/77/01.

Record your answers on the answer grid on page 03 of your question and answer booklet.

You may refer to the Chemistry Data Booklet for Higher and Advanced Higher.

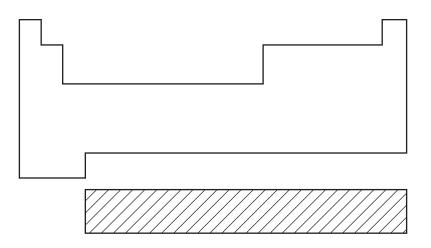
Before leaving the examination room you must give your question and answer booklet to the Invigilator; if you do not, you may lose all the marks for this paper.





# SECTION 1 — 30 marks Attempt ALL questions

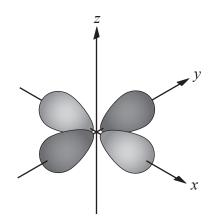
- 1. Which of the following is **not** a form of electromagnetic radiation?
  - A Beta
  - B Gamma
  - C Infrared
  - D Ultraviolet
- 2. The diagram represents the periodic table.



The shaded area is the

- A s-block
- B p-block
- C d-block
- D f-block.

3. A representation of a d-orbital is shown.



The maximum number of electrons that can occupy this orbital is

- A 2
- B 4
- C 8
- D 10.
- 4. For the reaction

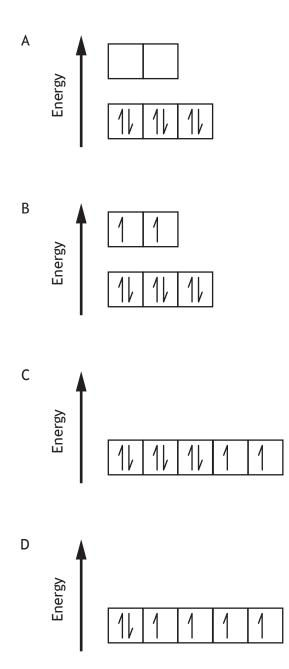
 $BF_3 + F^- \rightarrow BF_4^-$ 

the three-dimensional arrangement of the bonds around the B atom changes from

- A trigonal pyramidal to square planar
- B trigonal pyramidal to tetrahedral
- C trigonal planar to square planar
- D trigonal planar to tetrahedral.

[Turn over

5. Which of the following correctly shows the arrangement of the 3d electrons in the Ni<sup>2+</sup> ion in  $[Ni(H_2O)_6]^{2+?}$ 



- 6. Manganese has an oxidation number of +5 in
  - A  $MnO_4^-$
  - B MnO<sub>4</sub><sup>2-</sup>
  - C MnO<sub>4</sub><sup>3-</sup>
  - D MnO<sub>2</sub>
- 7. When sulfur dioxide and oxygen react the following equilibrium is established.

$$2SO_2(g) + O_2(g) \rightleftharpoons 2SO_3(g)$$
  $\Delta H = -197 \text{ kJ mol}^{-1}$ 

Which line in the table is correct if the temperature of the equilibrium mixture is increased?

	Equilibrium constant, K	Concentration of SO <sub>3</sub> as temperature increases
A	decreases	decreases
В	decreases	increases
С	increases	decreases
D	increases	increases

8.  $H_2CO_3(aq) + CN^-(aq) \rightleftharpoons HCN(aq) + HCO_3^-(aq)$ Which line in the table correctly describes  $H_2CO_3(aq)$  and HCN(aq) in the above reaction?

	H <sub>2</sub> CO <sub>3</sub> (aq)	HCN(aq)
Α	base	conjugate base
В	base	conjugate acid
С	acid	conjugate base
D	acid	conjugate acid

[Turn over

- **9.** What is the concentration of hydroxide ions, in mol  $l^{-1}$ , in a solution with a pH of 8.5?
  - A  $8.5 \times 10^{-6}$
  - B  $3.2 \times 10^{-6}$
  - C  $8.5 \times 10^{-9}$
  - D  $3.2 \times 10^{-9}$

**10.** Butanoic acid is a weak acid which dissociates as shown.

 $C_3H_7COOH(aq) + H_2O(\ell) \rightleftharpoons C_3H_7COO^{-}(aq) + H_3O^{+}(aq)$ 

The equilibrium position can be shifted to the right by the addition of

- A a catalyst
- B sulfuric acid
- C sodium hydroxide
- D sodium butanoate.
- 11. Which of the following salts forms an alkaline solution in water?
  - A Sodium sulfate
  - B Lithium chloride
  - C Ammonium nitrate
  - D Potassium propanoate
- 12. Which of the following combinations would produce a buffer solution?
  - A Sodium chloride and ammonia
  - B Ammonium chloride and ammonia
  - C Sodium chloride and sodium hydroxide
  - D Ammonium chloride and sodium hydroxide

**13.** For which of the following reactions would the value of  $\Delta G^{\circ} - \Delta H^{\circ}$  be closest to zero?

A 
$$CaCO_3(s) \rightarrow CaO(s) + CO_2(g)$$

B 
$$C(s) + H_2O(g) \rightarrow CO(g) + H_2(g)$$

$$C \qquad Zn(s) + 2H^{+}(aq) \rightarrow Zn^{2+}(aq) + H_{2}(g)$$

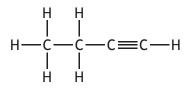
- $\mathsf{D} \quad \mathsf{Cu}^{2+}(\mathsf{aq}) + \mathsf{Mg}(s) \to \mathsf{Mg}^{2+}(\mathsf{aq}) + \mathsf{Cu}(s)$
- 14. The following reaction is first order with respect to P and second order with respect to Q.

$$P ~+~ Q ~\rightarrow~ R ~+~ S$$

Which of the following statements is not correct?

- A The reaction is third order overall.
- B The reaction occurs by a simple one step mechanism.
- C The rate of the reaction decreases as the reaction proceeds.
- D The rate of the reaction will double if the initial concentration of P is doubled.

### 15.



Which of the following types of hybridisation occur in the above compound?

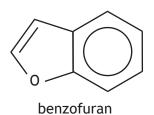
A sp<sup>3</sup> only

$$C = sp^3 and sp^2$$

D sp<sup>3</sup>, sp<sup>2</sup> and sp

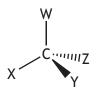
[Turn over

16. Benzofuran is an important starting material in the manufacture of some medicines.

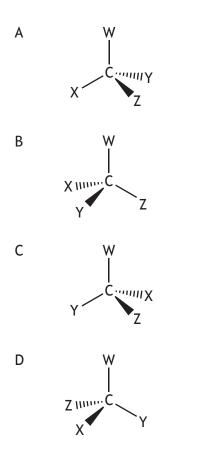


The gram formula mass of benzofuran is

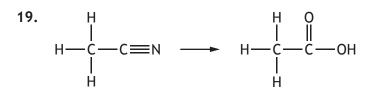
- A 124 g
- B 120 g
- C 118g
- D 114g.
- 17. The diagram represents one enantiomer of an optically active compound where W, X, Y and Z are four different groups.



Which of the following represents the other enantiomer of this compound?



- **18.** The most appropriate reactants for the synthesis of  $CH_3CH_2CH_2CH_2O^-$  Na<sup>+</sup> are
  - A sodium and butan-1-ol
  - B sodium and butanoic acid
  - C sodium hydroxide and butan-1-ol
  - D sodium hydroxide and butanoic acid.

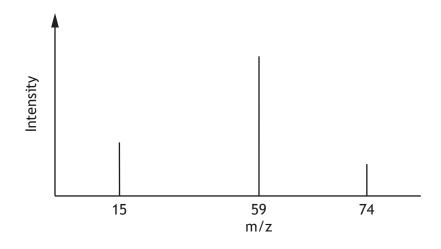


The above reaction is an example of

- A hydration
- B oxidation
- C hydrolysis
- D hydrogenation.
- 20. 18 g of an oxide of copper contains 16 g of copper.The empirical formula of this oxide is
  - A Cu<sub>4</sub>O
  - B Cu<sub>2</sub>O
  - C CuO<sub>2</sub>
  - D  $CuO_4$ .

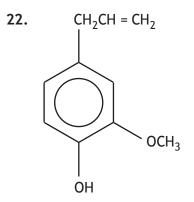
[Turn over

**21.** A simplified mass spectrum of an organic compound is shown below.



Which of the following compounds could **not** have produced this spectrum?

- A CH<sub>3</sub>OCOCH<sub>3</sub>
- B CH<sub>3</sub>CH<sub>2</sub>COOH
- C CH<sub>3</sub>CH<sub>2</sub>CH<sub>2</sub>CH<sub>2</sub>NH<sub>2</sub>
- D CH<sub>3</sub>CH(OH)CH<sub>2</sub>CH<sub>3</sub>



### eugenol

The infrared spectrum of eugenol would **not** be predicted to have an absorption in the wavenumber range

- A  $3100 3000 \text{ cm}^{-1}$
- B  $2962 2853 \text{ cm}^{-1}$
- C  $1730 1717 \text{ cm}^{-1}$
- D  $1150 1070 \text{ cm}^{-1}$ .

- 23. Salbutamol is used to treat asthma. It behaves like the body's natural active compound by triggering a response in the muscles of the airways. Salbutamol is
  - A an agonist
  - B an antagonist
  - C an inhibitor
  - D a receptor.
- **24.**  $200 \text{ cm}^3$  of water is added to  $50 \text{ cm}^3$  of  $2 \text{ mol } l^{-1}$  sodium hydroxide solution.

The concentration of the diluted sodium hydroxide solution in mol  $l^{-1}$ , is

- A 0.5
- B 0·4
- C 0·2
- D 0.1.
- **25.** For solvent extraction from an aqueous solution, the solvent used should be immiscible with water and relatively unreactive.

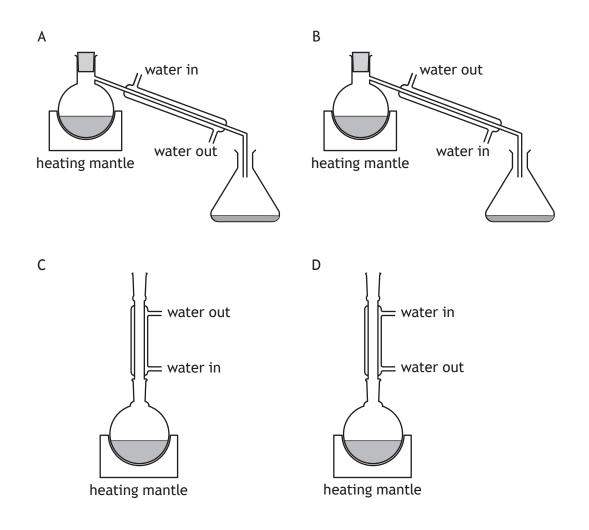
Which of the following would be the most suitable solvent?

- A CH<sub>3</sub>CH<sub>2</sub>CH<sub>2</sub>CH<sub>2</sub>CHO
- B CH<sub>3</sub>CH<sub>2</sub>OCH<sub>2</sub>CH<sub>2</sub>CH<sub>3</sub>
- C CH<sub>3</sub>CH<sub>2</sub>CH<sub>2</sub>CH<sub>2</sub>COOH
- D  $CH_3CH(OH)CH_2CH_2CH_3$
- 26. Which of the following is not a step in a recrystallisation technique?
  - A Allow the filtrate to cool slowly.
  - B Filter the hot solution to remove insoluble impurities.
  - C Dissolve the crystals in a minimum of hot solvent.
  - D Test the filtrate to ensure no more precipitate forms.

[Turn over

- 27. The melting point of an impure substance was determined to be 111 °C 114 °C.After purification, the melting point should be
  - A higher and over a wider range
  - B higher and over a narrower range
  - C lower and over a wider range
  - D lower and over a narrower range.
- 28. During the technique of heating to constant mass, the purpose of the desiccator is to
  - A prevent reaction with oxygen in the air
  - B remove water from the compound
  - C prevent reabsorption of water
  - D prevent decomposition.
- 29. Using thin-layer chromatography, the components of a sample can be identified by  $R_f$  values. Which of the following affects the  $R_f$  value for an individual component?
  - A The distance moved by the solvent.
  - B The concentration of the sample.
  - C The length of TLC plate.
  - D The solvent used.

**30.** Which of the following diagrams shows the apparatus correctly set up for heating under reflux?



# [END OF SECTION 1. NOW ATTEMPT THE QUESTIONS IN SECTION 2 OF YOUR QUESTION AND ANSWER BOOKLET]

DO NOT WRITE ON THIS PAGE

DO NOT WRITE ON THIS PAGE

DO NOT WRITE ON THIS PAGE

	National Qualificat 2018	ions		1		Mark	
X713/77/01	2010		Se	ectic		Cher - Answe and Sec	
MONDAY, 21 MAY							
9:00 AM – 11:30 AM					*	× X 7 1 3 7	701*
Fill in these boxes and rea			Tc	own			
Forename(s)	Surr	name				Number o	of seat
Date of birth							
Day Month	Year	Scottis	h cand	idate	number		

Total marks — 100

### SECTION 1 — 30 marks

Attempt ALL questions.

Instructions for the completion of Section 1 are given on page 02.

### SECTION 2 — 70 marks

Attempt ALL questions.

Write your answers clearly in the spaces provided in this booklet. Additional space for answers and rough work is provided at the end of this booklet. If you use this space you must clearly identify the question number you are attempting. Any rough work must be written in this booklet. You should score through your rough work when you have written your final copy.

Use blue or black ink.

Before leaving the examination room you must give this booklet to the Invigilator; if you do not, you may lose all the marks for this paper.





The questions for Section 1 are contained in the question paper X713/77/02.

Read these and record your answers on the answer grid on page 03 opposite.

Use **blue** or **black** ink. Do NOT use gel pens or pencil.

- 1. The answer to each question is **either** A, B, C or D. Decide what your answer is, then fill in the appropriate bubble (see sample question below).
- 2. There is **only one correct** answer to each question.
- 3. Any rough working should be done on the additional space for answers and rough work at the end of this booklet.

### Sample question

To show that the ink in a ball-pen consists of a mixture of dyes, the method of separation would be:

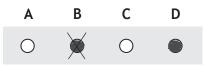
- A fractional distillation
- B chromatography
- C fractional crystallisation
- D filtration.

The correct answer is B — chromatography. The answer B bubble has been clearly filled in (see below).



### Changing an answer

If you decide to change your answer, cancel your first answer by putting a cross through it (see below) and fill in the answer you want. The answer below has been changed to **D**.



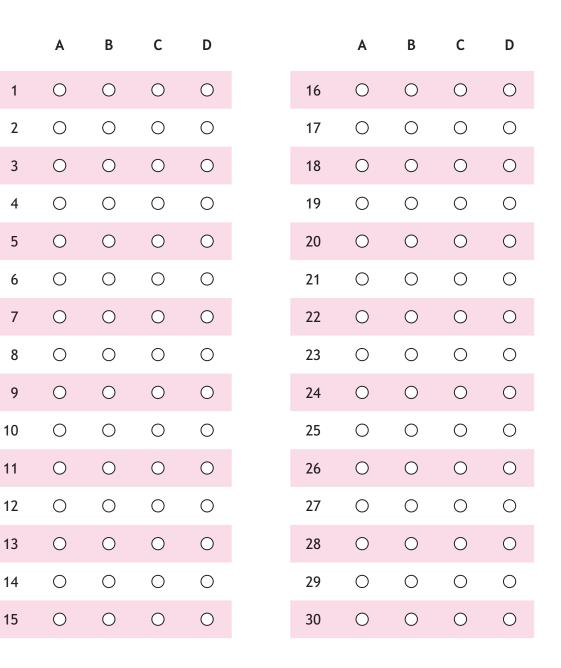
If you then decide to change back to an answer you have already scored out, put a tick ( $\checkmark$ ) to the **right** of the answer you want, as shown below:







\* 0 B J 3 0 A D 1 \*





Г

L

DO NOT WRITE ON THIS PAGE



page 04

- 1. Roman pottery contains traces of metals.
  - (a) The metals present in Roman pottery can be identified using atomic emission spectroscopy.

Analysis of a sample from a Roman pot produced a series of spectral lines. The data in the table shows the results for three of the spectral lines produced.

Metal	Wavelength of spectral line (nm)	Relative intensity
aluminium	620	651
	589	485
titanium	498	375

- (i) Name the metal that produces the orange-yellow spectral line at 589 nm.
- (ii) A fourth line observed in the spectrum obtained from the Roman pot sample was caused by a transition with an energy value of  $282 \text{ kJ mol}^{-1}$ .

Calculate the wavelength, in nm, of this spectral line.

(iii) The Roman pot sample was found to have a titanium content of  $435 \text{ mg kg}^{-1}$ .

A different pot sample produced a spectral line at 498 nm with a relative intensity of 75.

Calculate the titanium content, in mg kg<sup>-1</sup>, for this sample.

1

1



#### MARKS WRITE IN THIS MARGIN

- 1. (continued)
  - (b) The Romans may have inadvertently made aluminium metal while producing pottery.

Aluminium has the following electronic configuration.

# 1s<sup>2</sup> 2s<sup>2</sup> 2p<sup>6</sup> 3s<sup>2</sup> 3p<sup>1</sup>

(i) This electronic configuration is consistent with the aufbau principle.

State the aufbau principle.

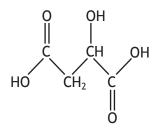
(ii) For the 3p electron in aluminium, complete the table to show one possible set of values for the four quantum numbers.

1

Quantum number	n	l	m	S
Value				



**2.** Apple jam contains malic acid.



malic acid

(a) Malic acid dissociates in two stages. The equation for the first stage dissociation of malic acid is

 $HOOCCH_2CH(OH)COOH(aq) + H_2O(\ell) \rightleftharpoons HOOCCH_2CH(OH)COO^{-}(aq) + H_3O^{+}(aq)$ 

(i) Write an expression for the first stage dissociation constant,  $K_{a}$ , for malic acid.

(ii) Complete the equation to show the second stage dissociation of malic acid.

 $HOOCCH_2CH(OH)COO^{-}(aq) + H_2O(\ell) \rightleftharpoons$ 



MARKS DO NOT WRITE IN THIS MARGIN

1

### 2. (continued)

- (b) While making apple jam, the jam will only thicken if the pH is between 2.7 and 3.3.
  - (i) The pH of the apple jam is determined by the first stage dissociation of malic acid ( $K_a = 3 \cdot 2 \times 10^{-4}$ ).

The concentration of malic acid in the jam is  $0.0051 \text{ mol } l^{-1}$ .

Show by calculation that the jam will thicken at this concentration of malic acid.

3

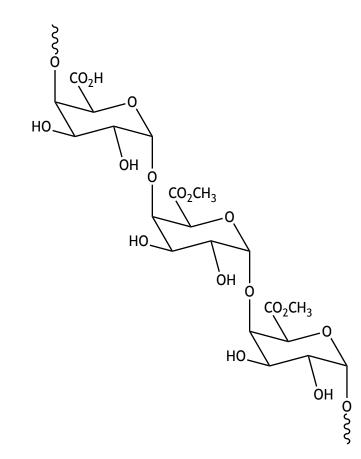
MARKS DO NOT WRITE IN THIS MARGIN



### 2. (b) (continued)

(ii) Pectin is a natural polymer found in apples which helps jam to thicken.

Part of the structure of pectin is shown.



Pectin binds to itself to help the jam thicken.

Suggest how the hydroxyl groups allow pectin molecules to bind.

1

MARKS DO NOT WRITE IN THIS MARGIN



3. Sodium carbonate can exist as different hydrated salts with the general formula  $Na_2CO_3.nH_2O$ .

To determine *n* in the general formula, a  $250 \text{ cm}^3$  solution containing 8.10 g of hydrated sodium carbonate was prepared.  $25 \cdot 0 \text{ cm}^3$  samples of this solution were titrated with 0.358 mol l<sup>-1</sup> hydrochloric acid.

$$Na_2CO_3(aq) + 2HCl(aq) \rightarrow 2NaCl(aq) + H_2O(\ell) + CO_2(g)$$

The following results were obtained.

Titre	Volume of HCl added (cm³)
1	20.2
2	19.5
3	19.4

(a) Describe the procedure for the accurate preparation of the 250 cm<sup>3</sup> solution from the weighed sample of hydrated sodium carbonate.

2

MARKS DO NOT

THIS

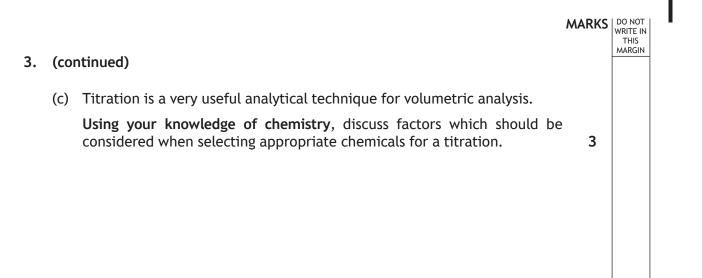


page 10

3.	(cont	inue	ed)	MARKS	DO NOT WRITE IN THIS MARGIN
	(b)	(i)	Calculate the number of moles of sodium carbonate in the 250 cm <sup>3</sup> solution.	2	
		(ii)	Calculate the value of <i>n</i> in the formula $Na_2CO_3.nH_2O$	2	
		()		-	

Г







MARKS DO NOT WRITE IN THIS MARGIN But-2-yne and but-1-yne can undergo addition reactions with hydrogen using 4. a palladium-based catalyst.  $H_3C$ —C $\equiv$ C— $CH_3$  H—C $\equiv$ C— $CH_2CH_3$ but-2-yne but-1-yne (a) State how transition metals can act as catalysts. 1 (b) In the reaction of but-2-yne with hydrogen, *cis*-but-2-ene is formed. Draw the skeletal structure of *cis*-but-2-ene. 1 (c) In the reaction of but-1-yne with hydrogen, but-1-ene is formed. Explain why but-1-ene has no geometric isomers. 1



MARKS DO NOT WRITE IN THIS MARGIN

# 4. (continued)

(d) The equation for the hydrogenation of but-2-yne is shown.

$$C_4H_6(\ell) + H_2(g) \rightarrow C_4H_8(g)$$

Substance	Standard free energy of formation, $\Delta G^{\circ}_{\rm f}$ (kJ mol <sup>-1</sup> )	Standard enthalpy of formation, $\Delta H^{ m o}_{ m f}$ (kJ mol $^{-1}$ )				
C <sub>4</sub> H <sub>6</sub> (ℓ)	185	119				
H <sub>2</sub> (g)	0	0				
C <sub>4</sub> H <sub>8</sub> (g)	65.9	-6.99				

- (i) For the hydrogenation of but-2-yne, use the data in the table to calculate:
  - (A) the standard enthalpy change,  $\Delta H^{\circ}$ , in kJ mol<sup>-1</sup>;

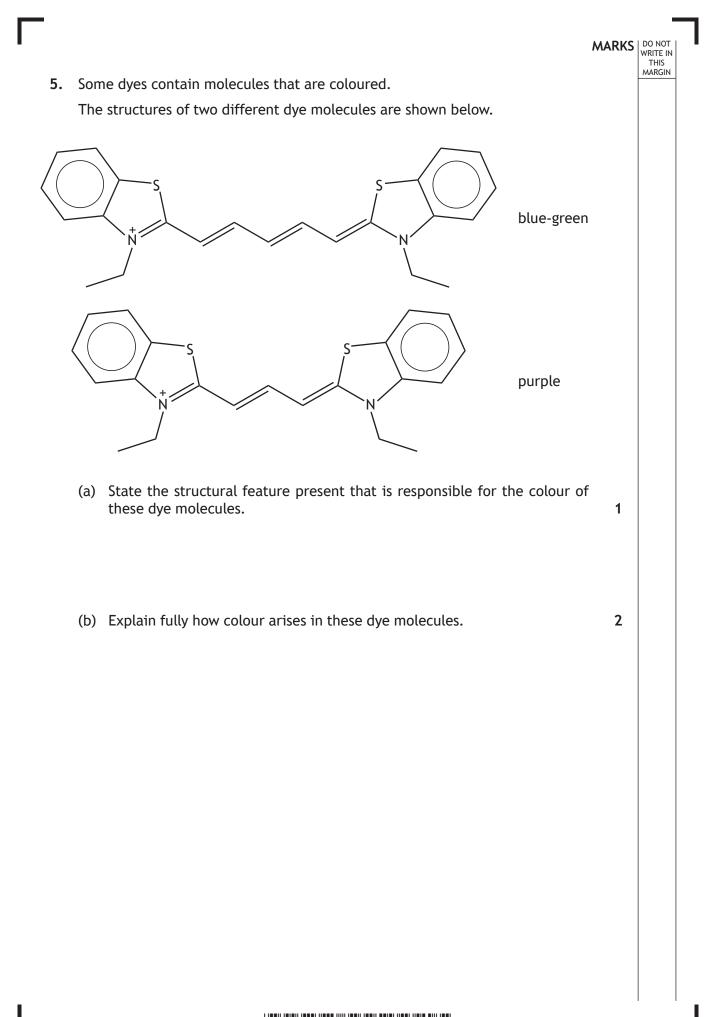
(B) the standard entropy change,  $\Delta S^{\circ}$ .

3

4.	(d)	(cont	tinued)										MARKS	DO NOT WRITE IN THIS MARGIN
		(ii)	Calculate feasible.	the	temperature,	in	Κ,	below	which	this	reaction	is	2	



L



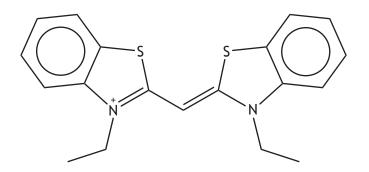


MARKS DO NOT WRITE IN THIS MARGIN

2

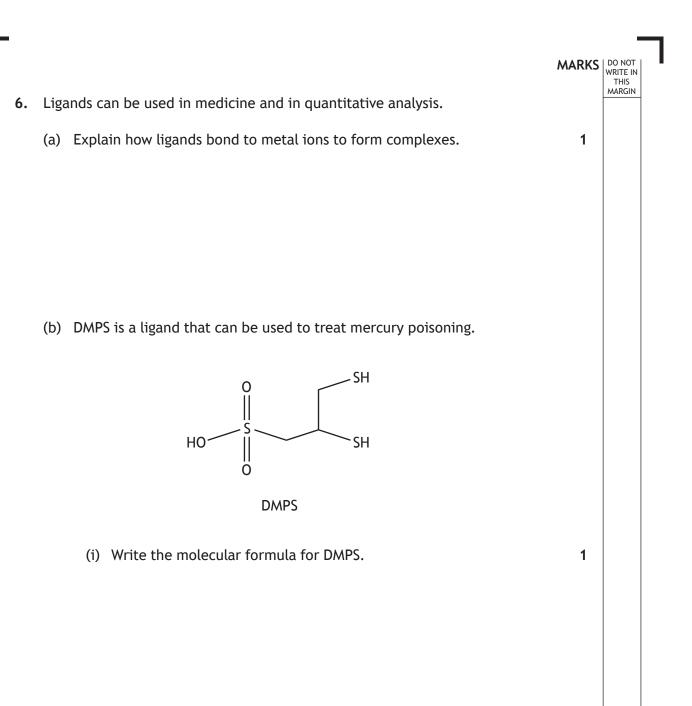
# 5. (continued)

(c) A third dye molecule has the following structure.

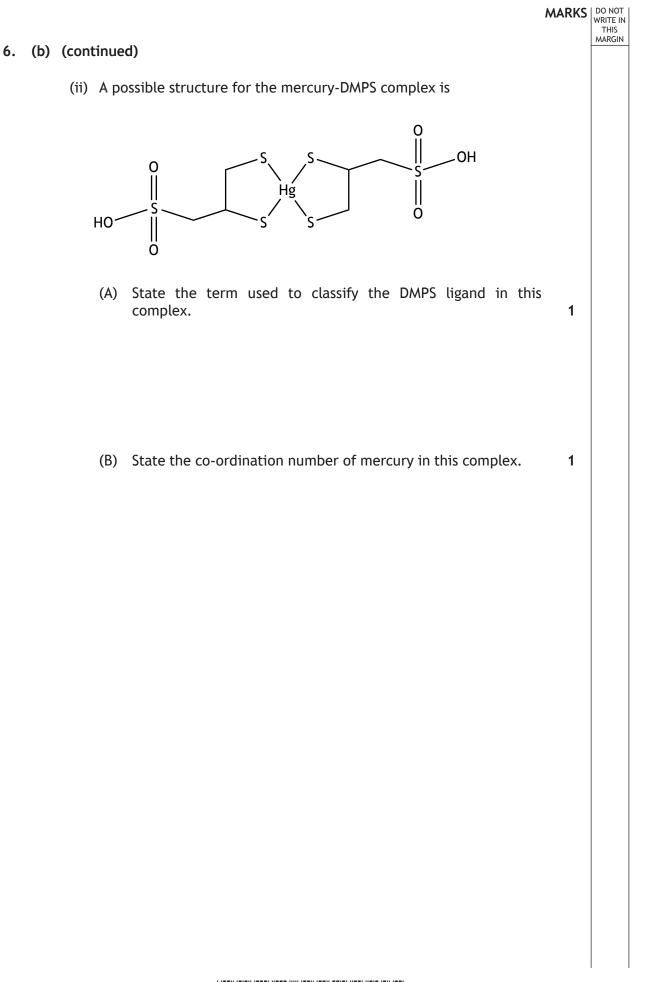


Explain fully why this dye molecule will absorb a shorter wavelength of light than the other two dye molecules.









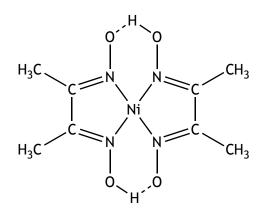


#### MARKS WRITE IN THIS MARGIN

### 6. (continued)

(c) Nisil is an alloy of nickel and silicon.

The mass of nickel in the Nisil alloy can be determined by quantitative analysis using a procedure in which the ligand dimethylglyoxime forms a solid complex with nickel ions. This complex is collected, dried and weighed.



nickel-dimethylglyoxime complex GFM 288·7 g

- (i) Name the type of quantitative analysis being carried out.
- (ii) It was found that 1.02 g of Nisil alloy formed 4.82 g of the complex. Calculate the percentage by mass of nickel in the alloy.

2



[Turn over for next question

DO NOT WRITE ON THIS PAGE



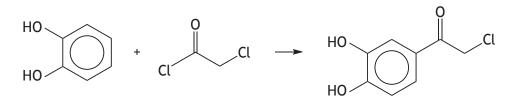
7. Adrenaline is a natural hormone produced in the body.

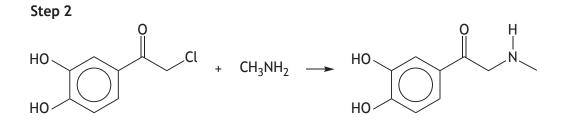


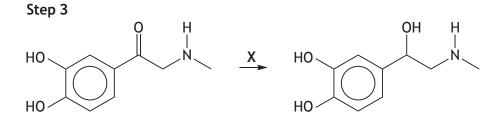
MARKS DO NOT WRITE IN THIS MARGIN

(a) Adrenaline can be artificially synthesised in the process shown below.

Step 1









•				MARKS	DO NOT WRITE IN THIS
	7.	(a)	(continued)		MARGIN
			(i) Suggest the type of chemical reaction taking place in <b>step 1</b> .	1	
			(ii) The aromatic product formed in <b>step 2</b> contains an a functional group. State the type of amine formed.	amine 1	
			(iii) Name reagent <b>X</b> used in <b>step 3</b> .	1	
			(iv) Identify the step(s) in which the product has a carbon chiral ce	entre. 1	
					I

Γ



(b) Adrenaline is used as a treatment for severe allergic reactions. A typical dose contains  $0.3 \text{ cm}^3$  of 500 ppm adrenaline solution. Calculate the mass of adrenaline, in mg, delivered in one dose. MARKS DO NOT WRITE IN THIS MARGIN

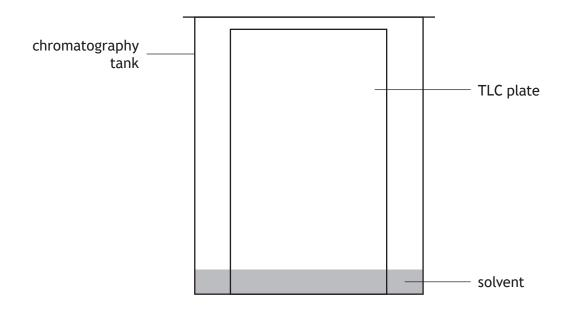
1

1

(c) Adrenaline can be extracted from the leaves of the agnimantha plant. The adrenaline extracted can be identified using thin layer chromatography, TLC.

Complete and label the diagram to show how the TLC should be set up to compare the extracted adrenaline with a sample of pure adrenaline.

(An additional diagram, if required, can be found on *page 36*).





[Turn over for next question

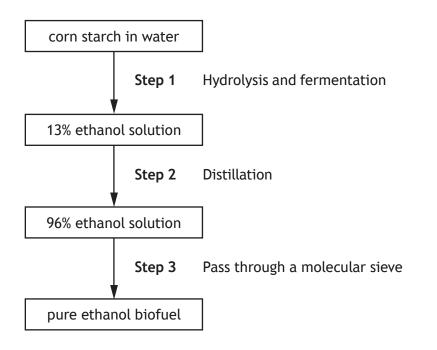
DO NOT WRITE ON THIS PAGE



8. Ethanol biofuel can be made from corn starch. The flow diagram shows the steps involved in the production of ethanol biofuel.

MARKS DO NOT

THIS



(a) **Step 1** produces a solution with a concentration of 13% ethanol by volume. This can be checked by measuring the density of the solution and comparing it to a calculated value. The density of the solution can be calculated using the following expression.

$$d = \frac{m_1 + m_2}{100}$$

$$d = \text{density of solution, in g cm}^{-3}$$

$$m_1 = \text{mass of ethanol, in g, in 100 cm}^3 \text{ of solution}$$

$$m_2 = \text{mass of water, in g, in 100 cm}^3 \text{ of solution}$$

Mass of  $1 \text{ cm}^3$  of ethanol = 0.79 g Mass of  $1 \text{ cm}^3$  of water = 1.00 g

Calculate the density of the ethanol solution, in g cm<sup>-3</sup>, formed in **step 1**. **2** 

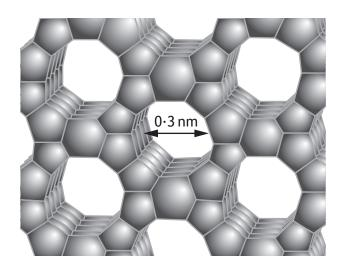


(b) In step 2, 96% ethanol solution is produced by distillation.

Suggest why pure ethanol biofuel cannot be obtained from an ethanol/water mixture by distillation alone.

(c) **Step 3** uses a molecular sieve to remove water from the 96% ethanol solution.

Part of the structure of a molecular sieve is shown.



Suggest how this molecular sieve could remove the water.



1

MARKS DO NOT WRITE IN THIS MARGIN

(continued)		
(d) Ethanol can also be prepared by a nucleophilic substitution reaction.		
<b>Using your knowledge of chemistry</b> , discuss the role of nucleop substitution reactions in the preparation of other chemicals.	hilic 3	

ſ

8.



[Turn over for next question

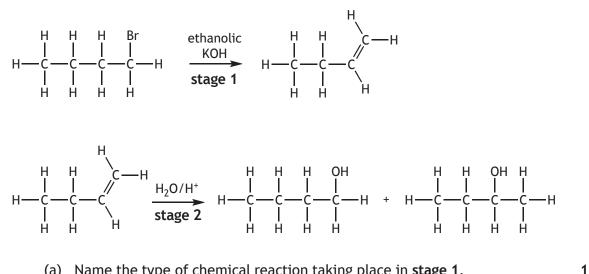
DO NOT WRITE ON THIS PAGE



MARKS DO NOT WRITE IN THIS MARGIN

3

9. A mixture of butan-1-ol and butan-2-ol can be synthesised from 1-bromobutane in a two-stage process.

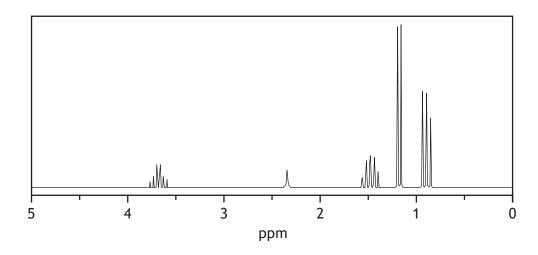


(a) Name the type of chemical reaction taking place in stage 1.

(b) Using structural formulae and curly arrow notation, outline a possible mechanism for the production of butan-2-ol in stage 2.

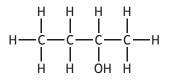


(c) The high-resolution proton NMR spectrum for butan-2-ol is shown.



Circle the hydrogen atom(s) on the structure below responsible for the multiplet at 3.7 ppm.

(An additional structure, if required, can be found on *page 36*).





MARKS DO NOT WRITE IN THIS MARGIN

(d) Butan-1-ol can also be synthesised from 1-bromobutane by a different type of chemical reaction.

An experiment was carried out to determine the kinetics for the reaction. Under certain conditions, the following results were obtained.

$[C_4H_9Br] \text{ (mol } l^{-1}\text{)}$	[ <i>OH</i> <sup>-</sup> ] (mol l <sup>-1</sup> )	<i>Initial rate</i> (mol l <sup>-1</sup> s <sup>-1</sup> )
0.25	0.10	$3\cdot3 imes10^{-6}$
0.50	0.10	6∙6 × 10 <sup>-6</sup>

(i) The reaction is first order with respect to both reactants.Write the overall rate equation for the reaction.

(ii) Calculate the value for the rate constant, *k*, including the appropriate units.

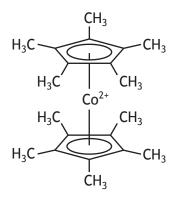
2

1

MARKS DO NOT WRITE IN THIS MARGIN



**10.** Decamethylcobaltocene is a powerful reducing agent.



### decamethylcobaltocene

- (a) The ligand in decamethylcobaltocene has an aromatic ring.State the feature that provides stability to aromatic rings.
- (b) Write the electronic configuration, in terms of s, p and d orbitals, for  $Co^{2+}$  in this complex ion.

\* X 7 1 3 7 7 0 1 3 3 \*

MARKS DO NOT WRITE IN THIS MARGIN

1

- (c) Decamethylcobaltocene can be dissolved in petroleum ether to produce a coloured solution. The concentration of this solution can be determined using colorimetry.
  - (i) (A) The first stage is to prepare a calibration graph.

Describe fully the procedure required to obtain results that would allow a calibration graph to be drawn.

(B) The second stage is to determine the concentration of a sample of the decamethylcobaltocene solution.

Describe how this would be carried out.

1

1

MARKS DO NOT

2

THIS

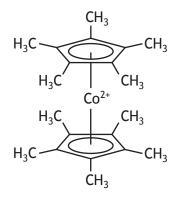
(ii) Name the compound produced when decamethylcobaltocene solution reduces propanal.



(d) Decamethylcobaltocene oxidises easily creating impurities in the sample. The purity of decamethylcobaltocene can be checked using low-resolution <sup>1</sup>H NMR.

MARKS DO NOT WRITE IN THIS MARGIN

1

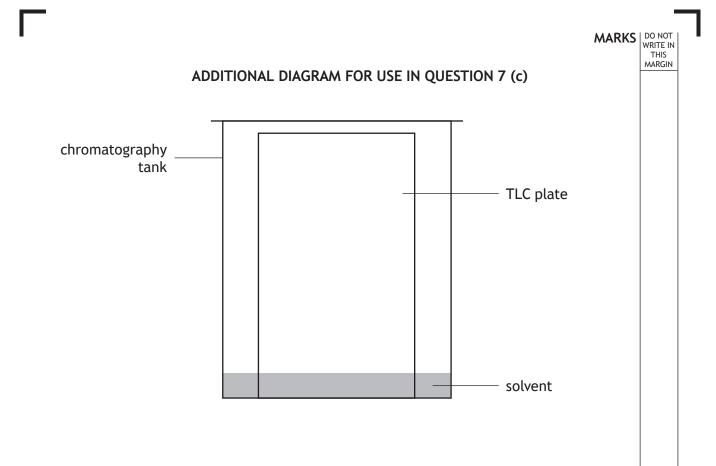


decamethylcobaltocene

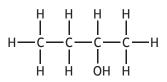
Predict the number of peaks that would be observed in a low-resolution <sup>1</sup>H NMR spectrum of a pure sample of decamethylcobaltocene.

[END OF QUESTION PAPER]





ADDITIONAL STRUCTURE FOR USE IN QUESTION 9 (c)





#### MARKS DO NOT WRITE IN THIS MARGIN

# ADDITIONAL SPACE FOR ANSWERS AND ROUGH WORK



#### MARKS DO NOT WRITE IN THIS MARGIN

# ADDITIONAL SPACE FOR ANSWERS AND ROUGH WORK



[BLANK PAGE]

DO NOT WRITE ON THIS PAGE



[BLANK PAGE]

DO NOT WRITE ON THIS PAGE

