

EARNHERE

DIGITAL SCHOOL LEARNHERE

How to complete and return an Assignment in Microsoft Teams

North Lanarkshire Council Digital Guide How to complete and return an Assignment in Microsoft Teams



Your teacher might send you some work via Assignments on Teams.

This guide will show you how to complete the Assignment and return it to your teacher.

When you login to Teams you will have a message alerting you to the assignment – like this. Click on View Assignment.

	Assignments 14:17		Ê
3,	Multiplication		
	Due 26 fe		
	View assignment		

Here you will see instructions from your teacher about the Assignment and information about when your teacher would like the Assignment to be completed and returned.

Click on any documents your teacher has given you to open them and find out more about your task.

Some documents you can edit and others are read only.

< Back		Ŀ{}»	Hand in
Multiplication Due tomorrow at 23:59	Points No points		
Instructions Please complete the mulitplication calculation You can type on the sheet or you can write y paper and take a photo.			
Mywedi Multiplication.docx	Click here to open the document.		

This document allows the pupil to write/type the answers directly into the document.

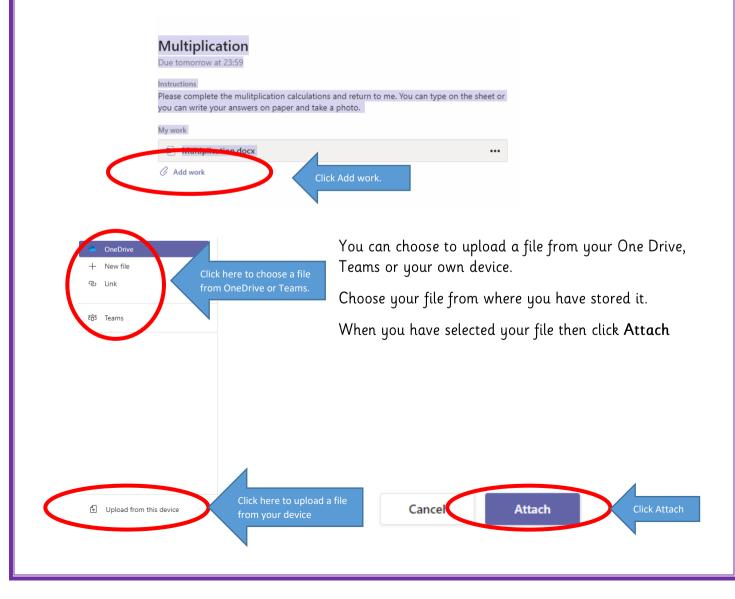
The text in red (the answers) has been completed by the pupil.

When you have completed the task, press close.

fultiplication.docx			(Close	Click close
ile Home Insert Layou		View Help Q Tell me what you want to do		Comment	
V 🖞 V 🗳 Calibri (Body)	✓ 18 ✓ A [*] A [*] B	$I \underline{\cup} \underline{\swarrow} \lor {\underline{\land}} \lor \cdots \underline{\vdots} = \lor \underline{\vdots} = \lor \underline{} = = = \underline{} = = = = = \ \underline{} = = = = = = = = = = = = = = = = = = $	~ & ~ P~	। 📮 🌽 ····	
	Multiplication -	- Teams Assignment			
		-			
	L.I I can multi	nly			
	Lin Fourman	P-1			
	1. 4 x 7 =	28			
	2. 9 x 4 =	36 '			
	3. 3 x 6 =	18			
	4. 5 x 3 =	15			
	5. 4 x 3 =	12			
	6. 2 x 5 =	10			
	7. 4 x 6 =	24			
	8. 8 x 4 =	32			
	9. 3 x 7 =	21			

If your teacher has given you a document which cannot be edited then you can write your work on paper and take a photo to attach the work.

To attach a photo of your work you click Add work.



You can also choose to attach a new file.

You could create a new file to complete your Assignment.

Choose which file you would like to create from the list below.

•	OneDrive	Choose a file type	
+	New file		
ଡ	Link		Word document
ະຕິອ	Teams		PowerPoint presentation
			Excel spreadsheet

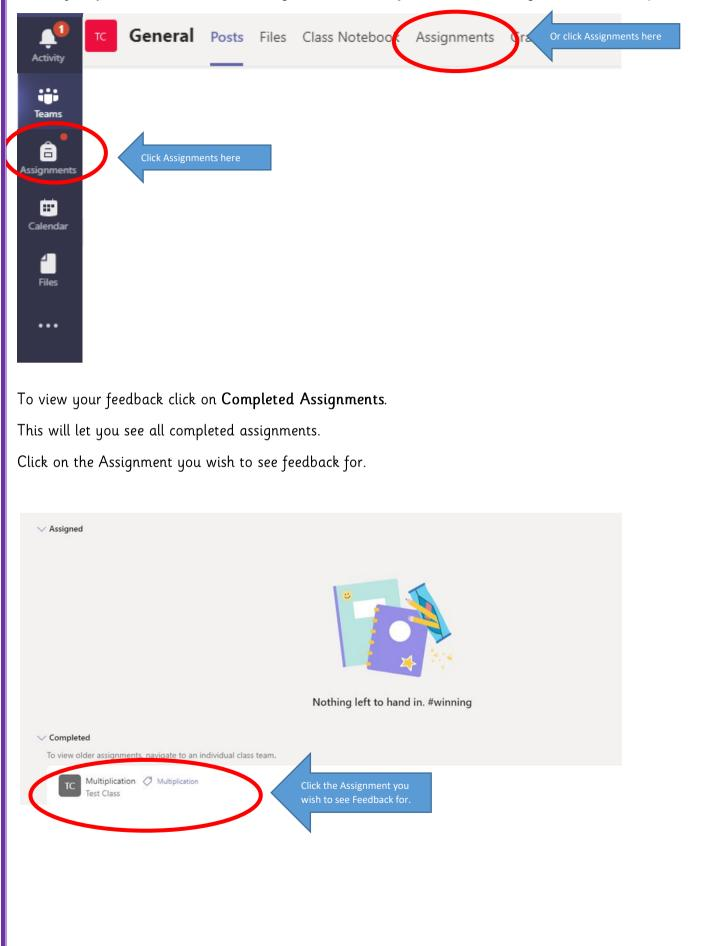
When you have completed your work and attached it to the assignment you then press the purple **Hand In** button at the top right hand side of the screen.

K Back		Click Hand in Hand in
Multiplicatio		Points No points
You can type on the sl paper and take a phot	nulitplication calculations and return to m heet or you can write your answers on to.	me.
My work	dory	
My Multiplicati		••
C Add work		
You will then s	ee an animation to celebro	ate handing your Assignment in.
<	Back	Handed in 14 no 2021 (1999) Undo hand-in
	Iultiplication e tomorrow at 23:59	Points No points
	tructions ase complete the mulitplication calculations and return to	o me.

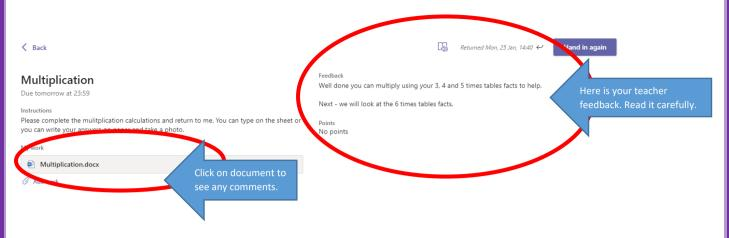
	Points	C
Multiplication	No points	
Due tomorrow at 23:59		
Instructions		
Please complete the mulitplication calculations and return to me.		
You can type on the sheet or you can write your answers on		
paper and take a photo.	₩ €	
My work		• •
Multiplication.docx •••	•	
My Multiplication.docx ••••		
	•	

When your teacher has marked your assignment and returned it you will receive a notification and a red dot will appear on the Assignments tab on the left hand side.

To see your feedback either click on Assignments on the left hand side or Assignments on the top menu.



Your Feedback is shown on the right hand side. You can also click on your document to see if any comments have been added there.



When you click on your document you can see if there are any teacher comments/ticks there. The Assignment below has been ticked by the teacher.

Multiplication – Teams Assignment

L.I. - I can multiply

1.	4 x 7 =	28
2.	9 x 4 =	36
3.	3 x 6 =	18
4.	5 x 3 =	15
5.	4 x 3 =	12

Here is a link to a video which shows you how to return an assignment.

https://youtu.be/lJukj2sRGAQ