

School information:

Largs Primary School Email: gw17largsprimary@ea.nayrshire.sch.uk

Tel No: 01475 687687 (option 2)

Largs Primary School Website: https://blogs.glowscotland.org.uk/na/largsprimary/

# <u>School Staff</u>

#### <u>Management Team</u>

#### Head Teacher

Mrs Carson



#### Depute Head Teachers

#### Mrs Colquhoun



Miss Boyes



## <u>School Staff</u>

## <u>Current Primary 1 Teachers</u>

Mrs Lamont



Mrs McCann



#### Mrs Thomson



Mrs Brown



## <u>Reception</u>



This is the reception area where I might enter or go for help.

Staff you will see here are:










## School Grounds




I can bring my scooter or bike to school and leave them in here while I go into class. This is the entrance into the playground/school grounds. Where I will be dropped off and collected.






This is my new school! Where I will enter and leave each day.

## Lunch Hall



This where I will have lunch with my friends. I can try new foods or bring my own packed lunch.



I will learn to dispose of my food waste and cutlery just like I already do at snack, lunch and tea.



# <u>Gym Hall</u>



I go to this gym hall often with my nursery already. So I am very familiar with the hall.





## Primary 1 Space



I will have my own coat peg and shoe rack just like at nursery.



In the classroom my teacher will have a tray to keep my water bottle in.



I will have my own library bag to keep. I will get a book each week to take home.

#### Classroom



My teacher will have their own desk and they are always there to help me.



I can find out information on the whiteboard such as the day, date, month, year, letters and more.



I will have my own desk space with my friends.

#### Primary 1 Space



Tuff trays can used for many experiences such as sand, Lego, numicon etc. These will be changed regularly to explore different opportunities.



This is where I can read stories and my classroom has library books I can take home.



P1 has iPads, interactive boards and laptops to develop my technology skills.





The primary 1 teachers will create fun learning experiences for me and my friends. When I start school this could become something different such as a home corner.


## Primary 1 Space



This is the Primary 1 space which is located on the ground floor.

I will get to play with a range of resources and learn new things.





I will be able to develop my literacy skills in this area.

# Playground/Outdoor Space



This is the playground where I can play at break time with my friends and have a snack.



Outdoor learning space :)





# <u>Toilets</u>



If I need the toilet. I will ask my teacher and go here.




This is where I will wash my hands.

# <u>Medical Room</u>



If I am feeling unwell I can come to the medical room to make sure I am ok.







We hope you and your child/children enjoyed looking over the booklet together.

