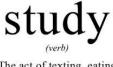
Kirkcaldy High School English Department



Senior Study Skills Tips

Studying for English

- Start early
- Create a study timetable
- Sit at a desk or table to study
- Avoid distractions such as TV or mobiles
- Use a variety of study methods to ensure depth of processing
- Complete past papers
- Attend study support
- Work hard in class
- Complete homework
- Ensure that notes are complete
- Use study guides
- Ask for clarification of any points you do not understand
- Read quality journalism regularly
- Sleep well and eat well



The act of texting, eating and watching TV with an open textbook nearby.

Revision Checklist

Reading for Understanding, Analysis, Evaluation (Close Reading)

- Literary Techniques
- Question types
- Specimen papers
- Read broadsheet newspapers

Scottish Texts

- Revise poems/play and make sure you understand what is happening, key characters, themes, techniques, tone, feelings...
- Revise the similarities / differences between the poems/scenes of the play
- Revise how to set out answers (especially the final 10 mark question)
- Learn key quotations for each poem/ from different scenes of the play
- Use BBC Bitesize for support

Critical Essay

- Revise short story texts, making sure that you understand plot, characterisation, setting, theme, techniques, symbolism...
- Learn key quotations associated with character, theme, symbolism, setting
- Learn technical language that can be used when discussing the text (e.g. protagonist, antagonist, juxtapose...)
- Revise critical essay structure
- Practise planning essays by creating topic sentences that link to an essay question
- Practise writing critical essays in an hour
- Essay questions are available on SQA site in specimen paper / past papers

General Skills Revision

- Practise spelling words that you often get wrong and will use in critical essays
- Revise sentencing and punctuation use (especially apostrophes)
- Find alternatives to commonly used words and learn these e.g. 'this shows'
- Revise use of link words to use in critical essay

Websites:

- BBC News (especially the 'Features' articles which tend to be longer)
- The Guardian
- The Independent
- BBC Bitesize (for revision of texts and basic skills)
- Sparknotes

Apps:

- The Free Dictionary by Farlex
- FreeSaurus

Command Words in English

- Identify pick out a key idea / piece of information and put it into your own words (understanding question)
- Explain use your own words to explain a point the writer makes (understanding question)
- Summarise pick out key ideas and bullet point them in your own words (understanding question)
- Analyse identify a particular word / image / tone / feature of sentence structure and comment specifically on its connotations / effect / why a writer has chosen to use it
- Evaluate how well has the writer created a particular effect / effective opening / conclusion? You will have to support your opinion with quotation and evidence.
- Compare what similarities and/or differences exist between ideas / texts?
- Contrast what differences exist between ideas / texts? Deal with both sides of the contrast for full marks.

Create Flashcards

- Write the name of a technique on one side and the definition on the other. Ask parents / carers / friends to test you on these.
- Write quotations on one side and analysis on the other. You can use these to revise for critical essays or the Scottish text paper. Read through them regularly and ask others to test you on them.
- Flashcards can be made into a booklet to keep them together. You can then also carry them around and read through them when you have a spare moment.

Colour Code Notes

- Use highlighters or coloured pens to colour code notes. This is more active than simply reading through notes.
- You could choose one colour per theme or character, for example.
- In critical essays, you could highlight analysis or reference to the question.
- In the poems, you could highlight key quotations, or areas of commonality.

Note: *Do not* just spend ages making your notes look pretty! There should be a purpose to your colour coding; you should be thinking and processing ideas, not just colouring in.

Summarise (in your own words)

- Summarise the content of each of the texts in your own words to check your understanding.
- Summarise key similarities and differences between poems/scenes in the play.
- Summarise the themes in texts in your own words to ensure that you understand them and can explain them in critical essays.



Active Reading Strategies

Read quality journalism to prepare for RUAE (close reading).

- Think about the intended audience and purpose of articles.
- Summarise key ideas.
- Explain what you have read to someone else.
- Look up new vocabulary.
- How effective are the introduction and the conclusion? What techniques are used to make them effective?
- Look for examples of imagery. Analyse their effect.
- Look at word choice. Think about the connotations of notable words. Why has the writer chosen them?
- Think about tone. What is the writer's attitude towards the topic, and how do you know?

Use Pictures

Sometimes, associating words with pictures can help you to remember them.

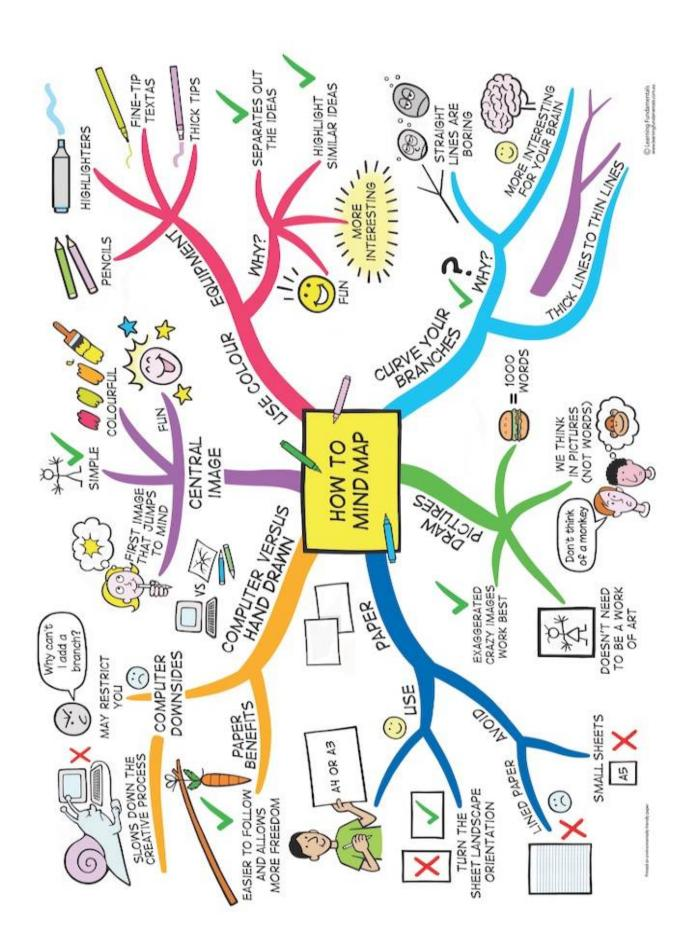
- Storyboard key ideas/events in texts.
- Draw pictures that go with key quotations. Look at them alongside quotations when you are revising.



"I give you an onion"

Use Mind Maps

- Mind map key elements of texts, such as plot, character, setting, theme, symbolism.
- Mind map critical essay plans: put the question in the middle and relevant points / quotations around the outside.
- Mind map commonality between poems/scenes in the play: put a theme in the middle and note which poems/scenes/quotations link to this theme.
- Use mind maps when actively reading RUAE texts.



Critical Essay Planning

- Mind map critical essay plans: put the question in the middle and relevant points / quotations around the outside.
- Plan topic sentences for different essay questions. Make sure these link to the question and concisely introduce the topic of the paragraph.
- Practise writing introductions and conclusions for different essay questions.
- Practise writing critical essays within a time limit (45 minutes-1 hour).
- Your English teacher will be happy to mark extra essays!

Use Mnemonics

Imagery =


Metaphor

Personification

Simile

Use Post-its and Posters

- Stick key ideas up on your bedroom wall.
- Write quotations on post-it notes and look at them regularly.



Find a Study Partner

This could be someone in your class or you could rope parents / carers / siblings into helping you.

- Ask someone to test you on learning techniques and their definitions.
- Ask someone to test you on remembering quotations and explain your analysis to them.
- Explain key points about your texts to others and encourage them to ask questions.
- Analyse texts with a partner, ensuring that you challenge each other to comment on the effect of techniques.

Sample Study Timetable: English

Week	Session 1	Session 2	Session 3	Session 4	Session 5
1	Prose: Plot	Prose:	Prose:	Prose: Key	Prose:
		Character	Character	Themes +	Symbolism /
		Study (1) +	Study (2) +	Quotations	Techniques
		Quotations	Quotations		
2	Critical Essay	Link Words /	Critical Essay	Timed Critical	Active Reading
	Structure	Technical	Planning	Essay	of Article
		Language /			
		Spelling			
3	Poem 1	Poem 2	Poem 3	Poem 4	Poem 5
4	Poem 6	Compare	Compare	Practice	Active Reading
		Poems	Poems	Scottish Text	of Article
				Paper	
5	Literary	Understanding	Word Choice	Imagery	Sentence
	Techniques	Questions	Questions	Questions	Structure
					Questions
6	Tone	Effective	Comparison	Active Reading	Active Reading
	Questions	Conclusion	Question (H)	of Article	of Article
		Questions			
7	Practice Close	Prose	Critical Essay	Critical Essay	Timed Critical
	Reading Paper	Quotations and	Planning	Planning	Essay (unseen
		Analysis			question)
8	Active Reading	Most Difficult	Most Difficult	Poetry 10 mark	Active Reading
	of Article	Poem(s)	Poem(s)	Question	of Article
				Practice	

Use a variety of approaches to revision. Rather than simply re-reading notes, create flashcards, mind maps, posters, add pictures...

Find the method of revision that works best for you.

