
Instructions:

- Use emojis/colours/symbols of your choice to create a pictograph.
- Choose a suitable scale for each picture. Does your picture represent 1, 2, 5, 10, 50, 100?


Mild



.•		••••	•
	Number of Oranges Picked in a Week		
	Day of the Week	Number of Picked	
•	Monday	4	•
	Tuesday	6	
2.	Wednesday	10	•
	Thursday	12	•
	Friday	8	
	• • • •		•

Mon	Tues	Wed	Thurs	Fri


Medium



(• <mark>`•`•`•`•`•</mark> `•	• • • • • •
 Number of Seeds 	Planted Each Day
Day	# of seeds
Monday	5
Tuesday	25
Wednesday	20
Thursday	5
Friday	10

Mon	Tues	Wed	Thurs	Fri

Hot



•			•		
. •	Number of Miles Ran Each Month				
. •	Month	# of miles	•		
	April	30			
	May	40	- 1		
, •	June	40	•]		
, "	July	60	2		
	August	50	-1		
	September	30	•		
•			•		

April	May	June	July	Aug	Sept