



Using Go-Givers lessons

- This PowerPoint is designed to inform, and to support critical thinking and discussion.
- Go-Givers PowerPoints can be used in their entirety OR content can be saved and edited.
- In order for the links and animation to work, always show the PowerPoints in 'slide show' view.
- The green dot in the bottom right hand corner of the slide indicates when the slide animation is complete.
- More information about using PowerPoint can be found here
- The LEARNING ACTIVITIES are an essential and integral part of this lesson. They are linked at the end of this PowerPoint.

In this lesson we will learn about how we can help to make our community a caring community.






What kind of community would you like to belong to?








How do people show that they care?

Who cares for you in your community?

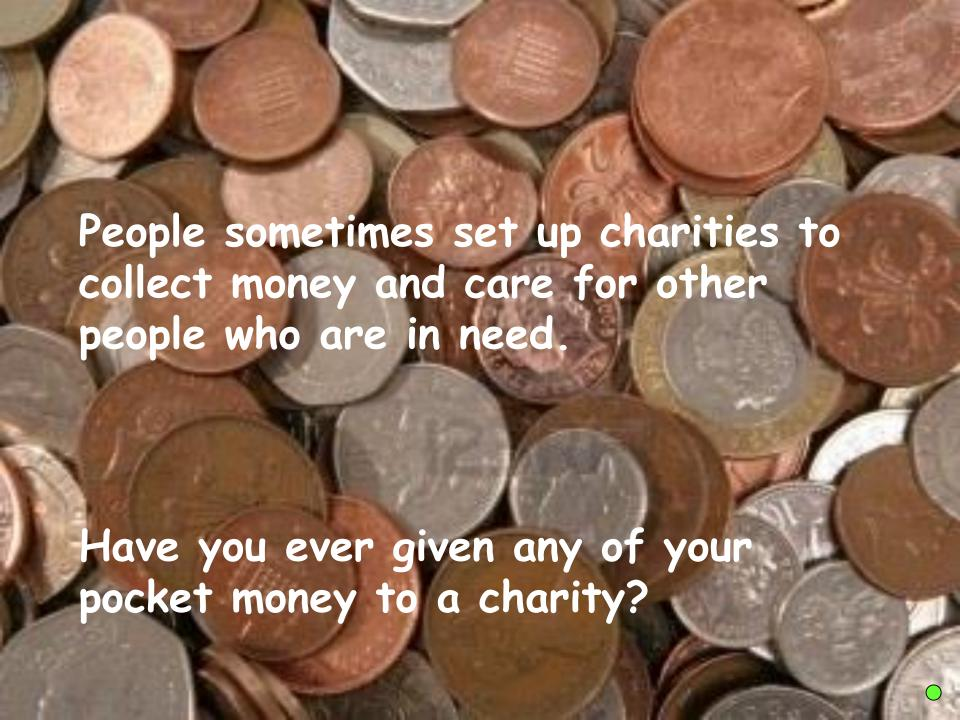


Who or what do YOU care for?









What could you do to make your community more caring?



Giving money isn't the only way of caring for



Can you think of any other ways that children can help care for their community?

Activities to complete this lesson include:

- ·Community Survey
- ·Philo the

Philanthropist