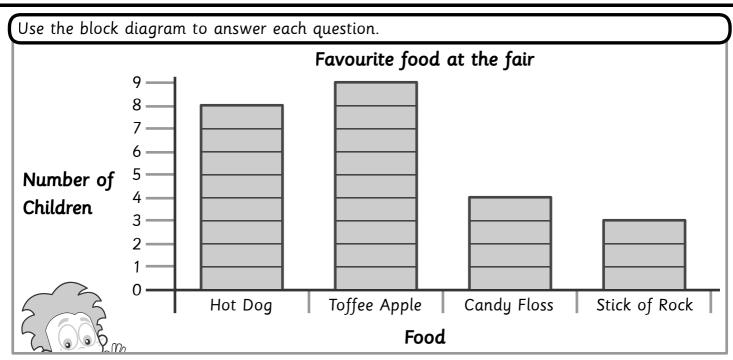
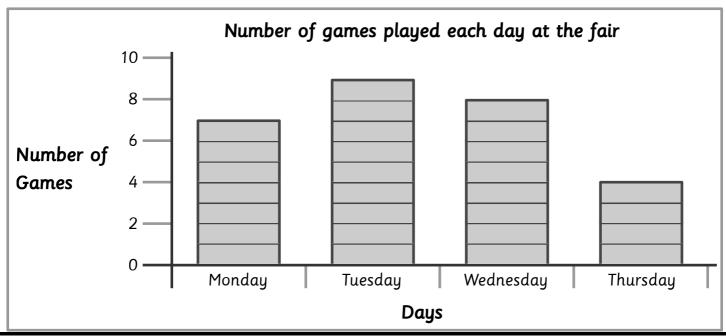


Name: \_\_\_\_\_ Class:



- 1 How many children altogether chose hot dogs and candy floss as their favourite food at the fair? 12
- 3 How many more children chose toffee apples than sticks of rock as their favourite food? \_\_\_6\_\_
- 4 How many more children chose hot dogs than candy floss as their favourite food? 4
- What was the most popular food at the fair? toffee apples
- 6 What was the least popular food at the fair? <u>sticks of rock</u>

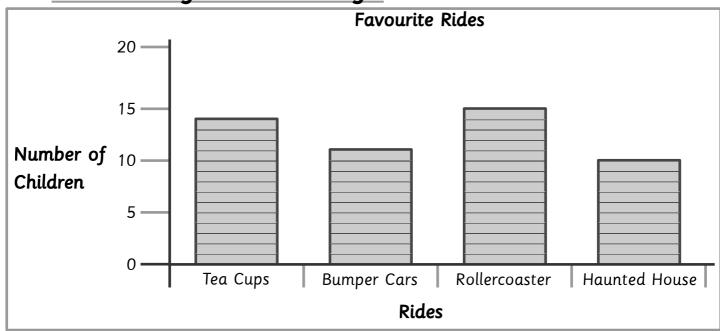


Name: \_\_\_\_\_ Class:

Use the block diagram to answer each question.

- 1 How many games were played at the fair on Monday and Wednesday altogether? 11
- 2 How many games were played at the fair on Thursday and Tuesday altogether? 13
- 3 How many more games were played on Tuesday than Wednesday? 5
- 4 How many more games were played on Monday than Thursday? 3
- **5** On which day were the most games played? **Tuesday**
- On which days were the same number of games played?

  Wednesday and Thursday



- 1 How many children chose the tea cups and the bumper cars altogether as their favourite rides? 25
- 2 How many children chose the rollercoaster and haunted house altogether as their favourite rides? <u>26</u>
- 3 How many more children chose the rollercoaster than the haunted house as their favourite ride? 5
- 4 How many more children chose the tea cups than the bumper cars as their favourite ride? 3
- **5** Which was the most popular ride at the fair? <u>rollercoaster</u>
- 6 Which was the least poular ride at the fair? haunted house