
# Read, Write Inc put it on


Monday 8th February 2021



### Practise the speed sounds every day

#### Speed Sounds Set 1





#### Let's practise the sounds we will need today

0	5	þ	n
+	u		h
9	2	C	a
f			

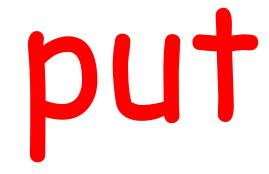


<sup>1</sup> get <sup>2.</sup> is <sup>3.</sup> top <sup>4.</sup> on

5. cat 6. hat 7. fun 8. it

## Red words

I



I put on a top

I put on a hat

I get a cat

it is fun



#### **Activity 1: complete the sentences**

I put on a \_\_\_\_\_

I put on a \_\_\_\_\_


I get a \_\_\_\_

it is \_\_\_\_\_ \_\_\_



#### Activity 2: design your own Witch's hat!

Add as much detail and colour as you can!



# Read, Write Inc put it on

Tuesday 9th February 2021



#### Let's practise the sounds we will need today

0	5	þ	n
+	u		h
9	2	C	a
f			




<sup>1</sup> get <sup>2.</sup> is <sup>3.</sup> top <sup>4.</sup> on

5. cat 6. hat 7. fun 8. it

## Red words

I



I put on a top

I put on a hat

I get a cat

it is fun



#### **Activity 2: Rhyming spells!**

Lots and lots of magic spells,

Are written in this book.

Say each spell so carefully,

To change the way you look!



Here is an example of a rhyming spell!

The words **book** and **look** rhyme.

Read the spells on the next slide and work out which animal rhymes.

Either draw in the pictures on cut and stick them.

Whirling and twirling,

A big puff of fog.

Say this magic spell,

To turn into a...

Whirling and twirling,

Put your wand in a box.

Say this magic spell,

To turn into a...


Whirling and twirling,
And a tap of my hat.
Say this magic spell,
To turn into a...


Whirling and twirling,

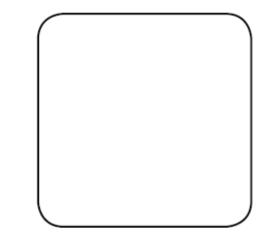
Like you're mixing a cake.


Say this magic spell,

To turn into a...

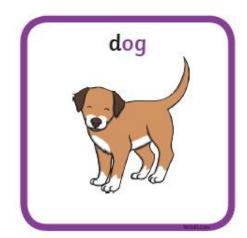
















#### **Activity 1: handwriting practise**

Look	Trace	Write
(a)	pen-	
all.	dog	
	cat	

Look Trace Write

# Read, Write Inc in the sun

Wednesday 10<sup>th</sup> February 2021





Let's practise the sounds we will need today

	5		+
		0	Q
m	9	2	



hat

<sup>2</sup>. mat

5. sun

- 6. get 7. net

## Red words

Ithe

I sit in the sun

I sit on a mat

I get a sun hat

I get a net





## Activity 1: Re-write the sentences on the lines I sit in the sun

I sit on a mat

I get a sun hat

I get a net

#### Activity 2: Draw a picture for each sentence

I sit in the sun

I sit on a mat

I get a sun hat

I get a net

# Read, Write Inc in the sun

Thursday 11<sup>th</sup> February 2021





Let's practise the sounds we will need today

	5		+
		0	Q
m	9	2	



hat

<sup>2</sup>. mat

5. sun

- 6. get 7. net

## Red words

Ithe

I sit in the sun

I sit on a mat

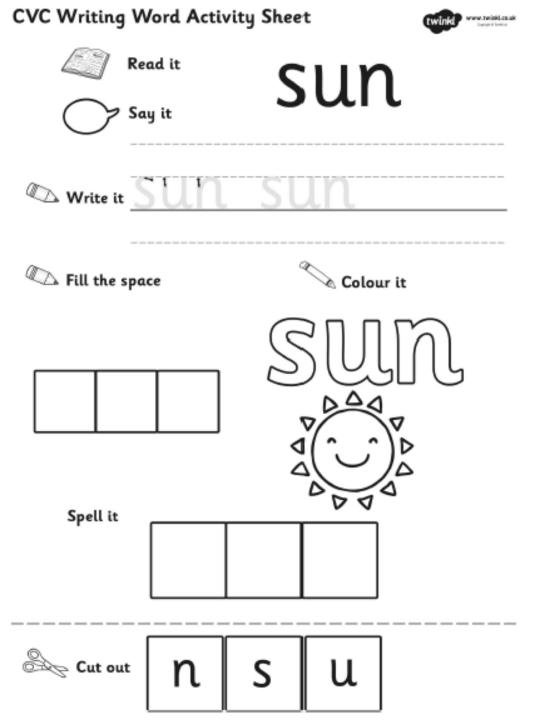
I get a sun hat

I get a net

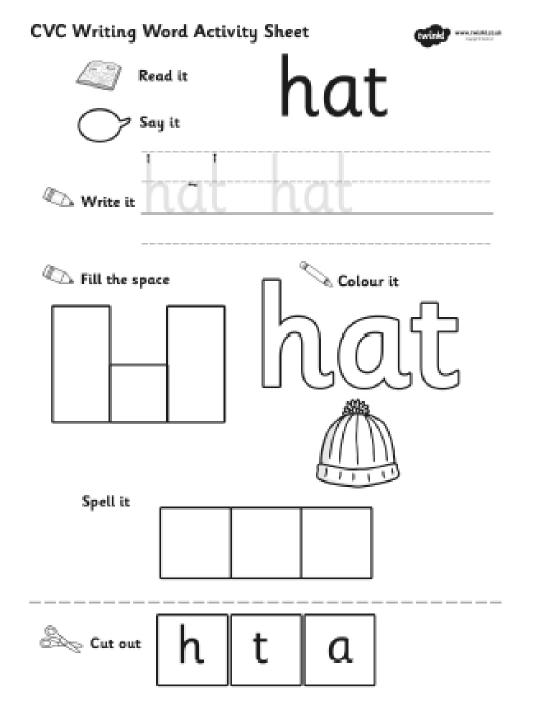




#### **Activity 1**



CVC Writing Word Activity Sheet			
Read it  Say it	S	it	
Write it	S	it	
Fill the space		Colour i	t
		SÍ(	5
Spell it			
& Cut out	S	i	



# Activity 2: Draw a picture of yourself in the sun!