
# Snakes and Ladders 2, 3, 4 and 5 Times Tables

#### You will need:

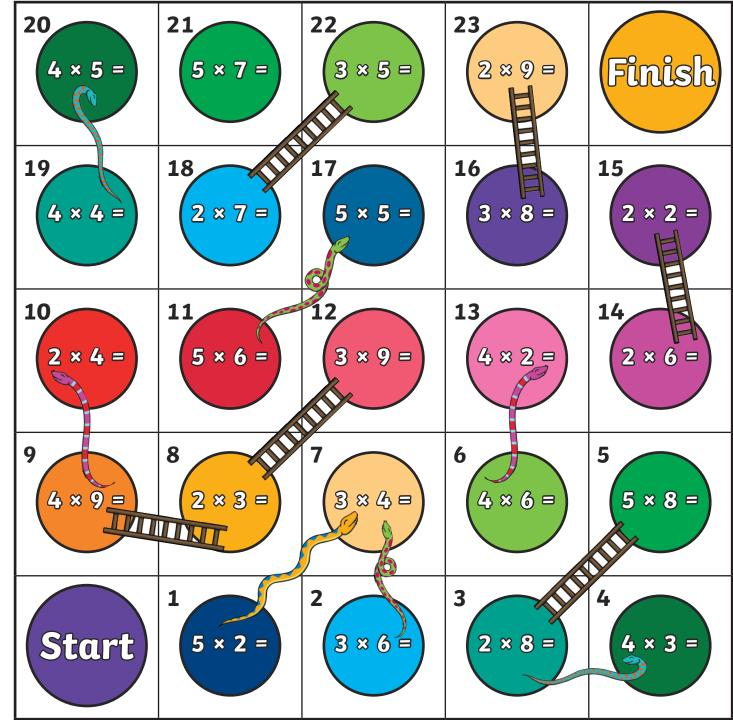
- the Snakes and Ladders Board Game;
- a dice;
- a counter per player.

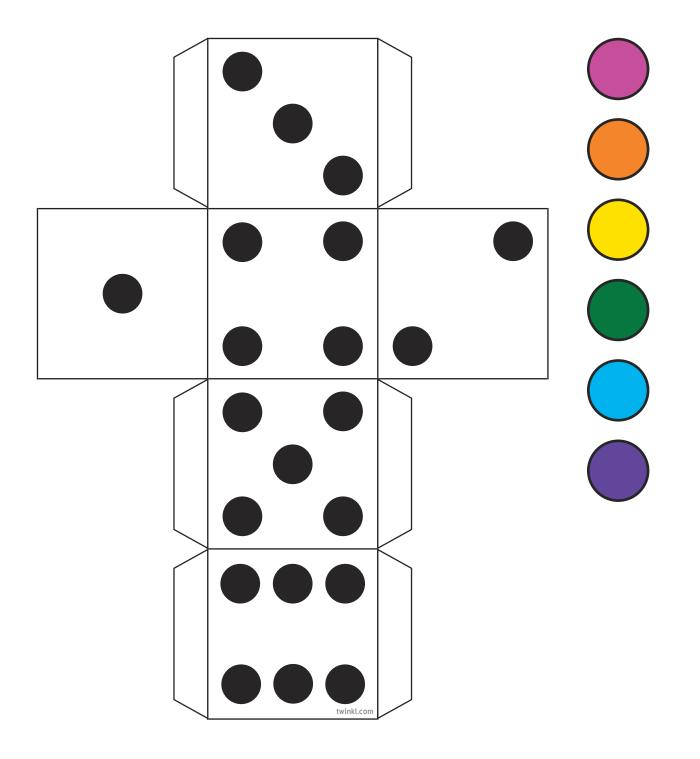


### How to play:

- 1. Players take it in turns to roll the dice. The player with the highest number goes first, the player with the second highest goes second and so on.
- 2. When it's their turn, players move the counter the number of spaces shown on the dice and answer the calculation they land on.
- 3. If the answer given to the calculation is correct, play continues as usual:
  - landing on a snake's head the player's counter slides down;
  - landing at the bottom of a ladder
    the player's counter climbs up.
- 4. If the answer given to the calculation is incorrect, the player misses a go.
- 5. The first player to reach the finish is the winner!








# Snakes and Ladders 2, 3, 4 and 5 Times Tables

## **Answers**

#### You will need:

- the Snakes and Ladders Board Game;
- a dice;
- a counter per player.



## How to play:

- 1. Players take it in turns to roll the dice. The player with the highest number goes first, the player with the second highest goes second and so on.
- 2. When it's their turn, players move the counter the number of spaces shown on the dice and answer the calculation they land on.
- 3. If the answer given to the calculation is correct, play continues as usual:
  - landing on a snake's head the player's counter slides down;
  - landing at the bottom of a ladder the player's counter climbs up.
- 4. If the answer given to the calculation is incorrect, the player misses a go.
- 5. The first player to reach the finish is the winner!



